2022 ANNUAL FINANCIAL Statements




Reimagine Agriculture

Senwes 🔊

# **CONTENTS**

2	STATEMENT OF RESPONSIBILITY BY THE BOARD OF DIRECTORS
3	NOTICE IN TERMS OF SECTION 29 OF THE COMPANIES ACT
3	CERTIFICATION BY THE COMPANY SECRETARY
4	REPORT OF THE SENWES AUDIT COMMITTEE
6	INDEPENDENT AUDITOR'S REPORT
11	STATUTORY <b>DIRECTOR'S REPORT</b>
15	CONSOLIDATED STATEMENTS OF <b>FINANCIAL POSITION</b>
16	CONSOLIDATED STATEMENTS OF COMPREHENSIVE INCOME
17	CONSOLIDATED STATEMENTS OF <b>CHANGE IN EQUITY</b>
18	CONSOLIDATED STATEMENTS OF <b>CASH FLOWS</b>
19	NOTES TO THE FINANCIAL STATEMENTS
69	ACCOUNTING POLICY
90	CORPORATE INFORMATION



# Statement of Responsibility by the Board of Directors

The directors are responsible for the preparation, integrity and reasonableness of the presentation of the separate and consolidated financial statements ("annual financial statements") of the company and its subsidiaries, associates and joint ventures. The annual financial statements set out on pages 2 to 88 have been prepared in accordance with International Financial Reporting Standards (IFRS) as issued by the International Accounting Standards Board (IASB), its interpretations issued by the IFRS Interpretations Committee (IFRIC), the SAICA Financial Reporting Guides as issued by the Accounting Practices Committee and Financial Pronouncements as issued by the Financial Reporting Standards Council and the Companies Act of South Africa.

The directors are also responsible for the financial control and risk management of the company and its subsidiaries, which are reviewed regularly. These controls are designed to provide reasonable but not absolute assurance with regards to the reliability of the annual financial statements, to provide adequate safeguarding and maintenance of assets and to prevent and identify misrepresentations and losses. No material deficiency in the functioning of these controls, procedures and systems came to the attention of the board during the year under review.

The annual financial statements were prepared on a going concern basis. With the exception of Tradevantage (Pty) Ltd, Senwes Graanmakelaars (Pty) Ltd, Africum Agripet (Pty) Ltd and Staalmeester Agricultural Equipment (Pty) Ltd, the directors have no reason to believe that the group or any company within the group will not be a going concern in the foreseeable future, based on results, operational trends, market environment, estimates and forecasts, risks, capital structure and available cash and financial resources.

The annual financial statements were audited by the independent auditor, Ernst & Young Inc. The independent auditor had unrestricted access to all financial records, including all minutes of the board, board committees and management and shareholder meetings. The board believes that all representations made to the independent auditor during the audit were valid and proper.

The annual financial statements for the year ended 30 April 2022, set out on pages 2 to 88, were approved by the board.

JDM Minnaar

Chairman Klerksdorp 6 July 2022 F Strydom

Chief Executive Officer

CF Kruger

Chief Financial Officer

# Notice in terms of section 29 of the Companies Act, No 71 of 2008 (as amended) ("the Act")

These annual financial statements have been audited in accordance with the Act and have been prepared under the supervision of CF Kruger, CA (SA), Chief Financial Officer.

**CF Kruger** 

Chief Financial Officer Klerksdorp 6 July 2022

# **Certification by the Company Secretary**

In accordance with section 88 of the Companies Act, where applicable, it is hereby certified that the company and its subsidiaries have lodged all such returns for the year ended 30 April 2022 as required of a public company in terms of the aforesaid Act, with the Registrar of Companies and Intellectual Property Commission (CIPC) and that such returns are true, correct and up to date.

EM Joynt

Company Secretary Klerksdorp 6 July 2022

Reimagine Agricutture

# **Report of the Senwes Audit Committee**

We are pleased to present our report for the financial year ended 30 April 2022 in accordance with section 94(7)(f) of the Companies Act

The manner in which the Audit Committee carried out its duties is referred to in the corporate governance report in respect of roles and responsibilities and mandate.

The committee consists of five non-executive directors, three of whom are independent, and meets at least three times per annum, as per the committee mandate and terms of reference.

Name of member	Meeting attendance	Changes	Independent
SF Booysen - B.Compt (Hons), D.Com, CA (SA)	3/3	None	<b>~</b>
AJ Kruger - B.Compt (Hons), CA (SA)	3/3	None	×
JJ Minnaar - B.Eng. Agriculture (UP)	2/3	Appointed 26 August 2021	×
JPN Stander - B.Agric Admin (Hons) (Agricultural Economics)	3/3	None	•
AG Waller - B.Com (Hons), CA (SA)	2/3	Appointed 26 August 2021	<b>✓</b>

### **External auditor**

The committee is satisfied that the external auditor, Ernst & Young Inc., is independent from the group, as determined in terms of the Companies Act, which includes consideration of compliance with criteria relating to independence or conflicts of interest as prescribed by the Independent Regulatory Board of Auditors.

The committee, in consultation with executive management, agreed to the engagement letter, terms, audit plan and budgeted audit fees for the 2022 financial year.

A formal written policy and procedures (incorporating an authority matrix) governs the process whereby the external auditor is considered for non-audit services. The committee approved the terms of the written policy for the provision of non-audit services by the external auditor and approved the nature and extent of non-audit services that the external auditor may provide.

The committee recommended Ernst & Young Inc. for reappointment as the external auditor and Mr. Derek Engelbrecht as the designated audit director, for the 2023 financial year.

# Internal financial controls

The committee is of the opinion that the Senwes Group's system of internal financial controls is effective and forms a basis for the preparation of reliable financial statements. This opinion is based on:

- \* the results of the formal documented review of the design, implementation and effectiveness of the Senwes Group's system of internal financial controls conducted by the internal audit function during the 2022 financial year;
- \* the information and explanations given by management; and
- \* the discussions held with the external auditor on the results of its audit.

# Financial statements (including accounting practices)

The committee reviewed the financial statements of the company and the Senwes Group and is satisfied that the results for the year ended 30 April 2022 have been prepared in accordance with the International Financial Reporting Standards (IFRS) and the requirements of the Companies Act of South Africa.

# Financial function and Chief Financial Officer review

The committee is satisfied that the chief financial officer of Senwes has appropriate expertise and experience.

The committee has considered and is satisfied with the appropriateness of the expertise and adequacy of resources of the Senwes Group's financial function and experience of the senior members of management responsible for the financial function.

## Mandate delegated by the Board

The committee fulfils an oversight role regarding the company's integrated annual report and the reporting process, including the system of internal financial control. It is responsible for ensuring that the company and the Senwes Group's internal audit function is independent and has the necessary resources, standing and authority within the organisation to enable it to effectively perform its duties. Furthermore, the committee oversees co-operation between the internal and external auditor and serves as a link between the board of directors and these functions. During the year under review, the committee and the chairman met with the external auditor and with the head of internal audit separately.

The committee is satisfied that it has complied with its statutory, governance and other responsibilities.

## **Internal Audit**

The committee is responsible for overseeing Internal Audit, in particular in respect of:

- \* Satisfying itself of the competence of the internal auditors and adequacy of internal audit staffing;
- \* Approving the internal audit plan as well as the internal audit charter;
- \* Ensuring that the internal audit function is subject to a periodic independent quality review; and
- \* Reviewing the functioning of the internal audit programme and department to ensure co-ordination between the internal and external auditor.

The head of Internal Audit has direct access to the Audit Committee, primarily through its chairman.

# Ongoing pandemic impacts

A quick, precautionary and aggressive response has allowed the Senwes Group to navigate the Covid-19 crisis thus far. The group's assessment of the risks associated with Covid-19 and the response to these risks are deemed sufficient to prevent pandemic-related impacts from materially affecting the group and its results and financial position.

# Sustainability reporting

The committee considered the company's sustainability information as disclosed in the integrated annual report and assessed its consistency with operational and other information known to committee members, and for consistency with the annual financial statements. A report from the Risk Committee regarding the top 10 risks was presented to the Audit Committee for consideration.

The Audit Committee further discussed the sustainability information with management and is satisfied that the information is reliable and consistent with the financial results.

# Recommendation of the annual financial statements for approval by the Board

The committee recommended the annual financial statements to the board of directors for approval on 6 July 2022.

SF Booysen

Chairman: Audit Committee

Klerksdorp 6 July 2022

To the Shareholders of Senwes Limited



# Report on the Audit of the Consolidated and Separate Financial Statements

### **Opinion**

We have audited the consolidated and separate financial statements of Senwes Limited and its subsidiaries, joint ventures and associates ('the group' or 'Senwes') set out on pages 15 to 88 which comprise of the consolidated and separate statements of financial position as at 30 April 2022, the consolidated and separate statements of comprehensive income, the consolidated and separate statements of changes in equity, the consolidated and separate statements of cash flows for the year then ended, and notes to the consolidated and separate financial statements, including a summary of significant accounting policies.

In our opinion, the consolidated and separate financial statements present fairly, in all material respects, the consolidated and separate financial position of Senwes as at 30 April 2022, and its consolidated and separate financial performance and consolidated and separate cash flows for the year then ended in accordance with International Financial Reporting Standards and the requirements of the Companies Act of South Africa.

# **Basis for Opinion**

We conducted our audit in accordance with International Standards on Auditing (ISAs). Our responsibilities under those standards are further described in the Auditor's Responsibilities for the Audit of the consolidated and separate financial statements section of our report. We are independent of the group and company in accordance with the Independent Regulatory Board for Auditors' Code of Professional Conduct for Registered Auditors (IRBA Code) and other independence requirements applicable to performing audits of financial statements of the group and company and in South Africa. We have fulfilled our other ethical responsibilities in accordance with the IRBA Code and in accordance with other ethical requirements applicable to performing audits of the group and company and in South Africa. The IRBA Code is consistent with the corresponding sections of the International Ethics Standards Board for Accountants' International Code of Ethics for Professional Accountants (including International Independence Standards). We believe that the audit evidence we have obtained is sufficient and appropriate to provide a basis for our opinion.

## **Key Audit Matters**

Key audit matters are those matters that, in our professional judgement, were of most significance in our audit of the consolidated and separate financial statements of the current period. These matters were addressed in the context of our audit of the consolidated and separate financial statements as a whole, and in forming our opinion thereon, and we do not provide a separate opinion on these matters. For each matter below, our description of how our audit addressed the matter is provided in that context.

We have fulfilled the responsibilities described in the Auditor's Responsibilities for the Audit of the consolidated and separate financial statements section of our report, including in relation to these matters. Accordingly, our audit included the performance of procedures designed to respond to our assessment of the risks of material misstatement of the consolidated and separate financial statements. The results of our audit procedures, including the procedures performed to address the matters below, provide the basis for our audit opinion on the accompanying consolidated and separate financial statements.

## **KEY AUDIT MATTER**

# Provision for expected losses against mortgage loans, production loans and other receivables

(Consolidated and separate financial statements)

As disclosed in Note 91, 11.5 and 24.1.2 to the financial statements, the gross mortgage bonds, production loans and other receivables amounted to R5,8bn (2021: R5.7bn) for the group and R0,6bn (2021: R0,6bn) for company. The Group and Company have recorded a R151m (2021: R135m) provision for expected credit losses against mortgage loans, production loans and other receivables.

Management determinable inputs are used to determine whether mortgage loans and production loans are collectable. The most significant management determinable inputs include:

- Crop estimates and yields specific to the customers' region and commodity, which changed in the prior year as a result of the Suidwes Holdings Group acquisition and therefore extends to an additional geographical area;
- · The number of hectares planted;
- The expected realisation price, which is the SAFEX price adjusted by transport differentials that is determined by customer region and commodity; The input costs which comprise seed, diesel and fertilizer are specific to the customers' region and commodity and are determined by management's internal specialists and;
- The estimation of the quality and expected realisation of securities held for the customers that have been handed over to legal.

The majority of inputs are determinable at the time of the audit, but need to be reconsidered and determined each year. Most cannot be referenced to historical trends as the significant inputs are inextricably linked to conducive growing and harvesting conditions which is different from year to year, and varies significantly between the different geographical regions (North West, Free State, and Northern Cape). Crop yields are impacted by rainfall in the various regions which by its nature is only determined by actuals once it has occurred.

Management uses this information to determine a probability of default of the portfolio (PD) and loss given default (LGD), both of which have a significant impact on the determination of the provision for expected credit losses recognised against the mortgage and production loans and other receivable amounts.

Obtaining evidence for the key inputs, considering the number of locations that the Group operates in, required a significant amount of audit effort in the current year, as it relates to multiple production regions for two different commodities (maize and sunflower). Within the production regions, there are disaggregation's which further increase the volume of work required to assess the inputs.

Therefore, the calculation of the ECL allowance was a Key Audit Matter.

Our audit procedures involved, amongst others, the following:

- We assessed the methodology used by management to:
  - » Calculate the expected credit loss provision against the requirements of IFRS 9: Financial Instruments.
  - » Determine the expected realisation of the securities held, by comparing securities realised at default against the recorded security value.
- We assessed the process and competence of management internal specialists who determined the input costs specific to the customers' region and commodity by performing sensitivity analysis over the schedules provided.
- We independently performed a sensitivity analysis and calculated an allowance for expected credit loss by recalculating the probability of default (PD) and the loss given default (LGD) factors using inputs and assumptions tested during the audit, and compared the ranges calculated in our sensitivity analysis to management's calculation.
- We compared the crop estimates and yields for the specific regions and commodities used by management to the information released by the National Crop Estimation Committee.
- We evaluated the hectares planted in comparison to the hectares for which finance was applied for.
- We assessed the expected realisation price by customer region and commodity considering the SAFEX price, average grade differences and average transport differential as realised during the year and compared that to management's valuation.
- We recalculated management's PD and LGD factors, used to calculate the provisions, as well as the provision for expected credit losses;
- We tested controls over the credit application process which includes the verification of securities obtained for finance provided.
- We selected a sample of customers that were handed over to legal and evaluated the existence and adequacy of the securities by obtaining relevant sales prices and documentation of the security provided.
- Applying our judgement and considering the above mentioned inputs we determine the acceptable range of the provision for expected losses against mortgage loans, production loans and other receivables.
- We assessed the adequacy of the disclosures made on judgements and estimates made on the provision for expected credit losses in terms of IFRS 9.

### **Other Information**

The directors are responsible for the other information. The other information comprises the information included in the 88-page document titled "2022 ANNUAL FINANCIAL STATEMENTS", which includes the Directors' Report, the Audit Committee's Report and the Company Secretary's Certificate as required by the Companies Act of South Africa. The other information also includes the 107-page document titled "2022 INTEGRATED REPORT". The other information does not include the consolidated or the separate financial statements and our auditor's report thereon.

Our opinion on the consolidated and separate financial statements does not cover the other information and we do not express an audit opinion or any form of assurance conclusion thereon.

In connection with our audit of the consolidated and separate financial statements, our responsibility is to read the other information and, in doing so, consider whether the other information is materially inconsistent with the consolidated and separate financial statements or our knowledge obtained in the audit, or otherwise appears to be materially misstated. If, based on the work we have performed, we conclude that there is a material misstatement of this other information, we are required to report that fact. We have nothing to report in this regard.

# Responsibilities of the Directors for the Consolidated and Separate Financial Statements

The directors are responsible for the preparation and fair presentation of the consolidated and separate financial statements in accordance with International Financial Reporting Standards and the requirements of the Companies Act of South Africa, and for such internal control as the directors determine is necessary to enable the preparation of consolidated and separate financial statements that are free from material misstatement, whether due to fraud or error.

In preparing the consolidated and separate financial statements, the directors are responsible for assessing the group and company's ability to continue as a going concern, disclosing, as applicable, matters related to going concern and using the going concern basis of accounting unless the directors either intend to liquidate the group and company or to cease operations, or have no realistic alternative but to do so.

# Auditor's Responsibilities for the Audit of the Consolidated and Separate Financial Statements

Our objectives are to obtain reasonable assurance about whether the consolidated and separate financial statements as a whole are free from material misstatement, whether due to fraud or error, and to issue an auditor's report that includes our opinion. Reasonable assurance is a high level of assurance, but is not a guarantee that an audit conducted in accordance with ISAs will always detect a material misstatement when it exists. Misstatements can arise from fraud or error and are considered material if, individually or in the aggregate, they could reasonably be expected to influence the economic decisions of users taken on the basis of these consolidated and separate financial statements.

As part of an audit in accordance with ISAs, we exercise professional judgement and maintain professional scepticism throughout the audit. We also:

- Identify and assess the risks of material misstatement of the consolidated and separate financial statements, whether due to
  fraud or error, design and perform audit procedures responsive to those risks, and obtain audit evidence that is sufficient
  and appropriate to provide a basis for our opinion. The risk of not detecting a material misstatement resulting from fraud is
  higher than for one resulting from error, as fraud may involve collusion, forgery, intentional omissions, misrepresentations,
  or the override of internal control.
- Obtain an understanding of internal control relevant to the audit in order to design audit procedures that are appropriate
  in the circumstances, but not for the purpose of expressing an opinion on the effectiveness of the group and company's
  internal control.
- Evaluate the appropriateness of accounting policies used and the reasonableness of accounting estimates and related disclosures made by the directors.
- Conclude on the appropriateness of the directors' use of the going concern basis of accounting and based on the audit evidence obtained, whether a material uncertainty exists related to events or conditions that may cast significant doubt on the group and company's ability to continue as a going concern. If we conclude that a material uncertainty exists, we are required to draw attention in our auditor's report to the related disclosures in the consolidated and separate financial statements or, if such disclosures are inadequate, to modify our opinion. Our conclusions are based on the audit evidence obtained up to the date of our auditor's report. However, future events or conditions may cause the group and/or the company to cease to continue as a going concern.

- Evaluate the overall presentation, structure and content of the consolidated and separate financial statements, including the disclosures, and whether the consolidated and separate financial statements represent the underlying transactions and events in a manner that achieves fair presentation.
- Obtain sufficient appropriate audit evidence regarding the financial information of the entities or business activities within the group to express an opinion on the consolidated and separate financial statements. We are responsible for the direction, supervision and performance of the group audit. We remain solely responsible for our audit opinion.

We communicate with the directors regarding, among other matters, the planned scope and timing of the audit and significant audit findings, including any significant deficiencies in internal control that we identify during our audit.

We also provide the directors with a statement that we have complied with relevant ethical requirements regarding independence, and to communicate with them all relationships and other matters that may reasonably be thought to bear on our independence, and where applicable, actions taken to eliminate threats or safeguards applied.

From the matters communicated with the directors, we determine those matters that were of most significance in the audit of the consolidated and separate financial statements of the current period and are therefore the key audit matters. We describe these matters in our auditor's report unless law or regulation precludes public disclosure about the matter or when, in extremely rare circumstances, we determine that a matter should not be communicated in our report because the adverse consequences of doing so would reasonably be expected to outweigh the public interest benefits of such communication.

# **Report on Other Legal and Regulatory Requirements**

In terms of the IRBA Rule published in Government Gazette Number 39475 dated 4 December 2015, we report that Ernst & Young Inc. has been the auditor of Senwes Limited for 19 years.

DocuSigned by:

Ernst & Young Inc.

**Director - Derek Engelbrecht** Registered Auditor Chartered Accountant (SA) 13 July 2022

DEC2A8455D8C4FA...

Ernst & Young Inc







# **Statutory Directors' Report**

## 1. Main objectives

The main objectives of the group are as follows:

- \* To supply primary agricultural input products and services, including financial services.
- \* To provide market access for agricultural produce.
- \* The processing and conditioning of agricultural produce and delivery to the market.

# 2. Change in nature of activities

There were no material changes in the nature of the business of the group during the financial year.

### 3. Subsidiaries and other financial assets

Details of the company's interest in subsidiaries, associates, joint ventures and other financial assets are set out in notes 6 to 8 of the annual financial statements. A significant change during the year relate to the acquisition of the SENWK Group (previously accounted for as a joint venture), as a subsidiary of the Senwes Group.

# Results

The net profit after tax of the group attributable to equity holders for the year under review amounted to R601 million (2021: R504 million). The summarised results are as follows:


	GRO	DUP	СОМ	PANY
	2022	2021	2022	2021
	R'm	R'm	R'm	R'm
Revenue	10 881	7 463	1 406	1204
Operating profit	908	815	393	200
Profit after tax (attributable to equity holders of the parent)	601	504	153	100

Refer to note 1 of the financial statements for a full segmental analysis.

The summarised statement of financial position is as follows:

	GRO	OUP	СОМ	PANY
	2022	2021	2022	2021
	R'm	R'm	R'm	R'm
Total assets	11 111	10 450	8 217	7 898
Total interest-bearing debt	5 572	4 630	5 083	4 493

Refer to the report of the chief financial officer in the integrated report for a comprehensive overview on the results of the operating units.



# 6. Directors

The board's pursuit of managing the group and the company in accordance with good corporate governance practices still applies. The board comprises 14 (2021: 16) members:

Shareholder	Board members
Agribel Holdings Ltd	7
Together with:	
Independent non-executive directors	5
Executive directors	2

Executive directors are appointed on the basis of service contracts for a period of three years. Particulars thereof are contained in the corporate governance report and note 26.6.

The following non-executive directors have a remaining term in office of less than one year:

Name	Position	First appointment	Retirement by rotation
VJ Klein	Independent non-executive director	22 August 2019	2022
JDM Minnaar	Non-executive director	22 September 1999	2022
AJ Kruger	Non-executive director	2 October 2007	2022
SF Booysen	Independent non-executive director	11 October 2010	2022 *

The following non-executive directors have a remaining term in office of more than one year:

Name	Position	First appointment	Retirement by rotation
WH van Zyl	Non-executive director	31 August 2012	2023
JS Marais	Independent non-executive director	22 August 2019	2023
NDP Liebenberg	Non-executive director	21 August 2008	2023
JJ Viljoen	Non-executive director	12 October 2021	2024
AG Waller	Independent non-executive director	5 December 2014	2024
GL Malherbe	Non-executive director	12 October 2021	2024
JJ Minnaar	Non-executive director	26 August 2011	2024
JPN Stander	Independent non-executive director	22 August 2019	2024

<sup>\*</sup> Independence to be evaluated annually and reported on as he has been on the board for nine years or more.

A table reflecting direct and indirect shareholding is included in note 26.7 and indicates directors' shares in Senwes Ltd. Related party information in respect of material contracts and transactions with directors is disclosed in note 26.4 to 26.7. A register of directorships and interests is disclosed annually and circulated at the board meeting.

# 7. Statutory appointments and registered address

# 7.1. Company Secretary

**EM** Joynt

# 7.2. Public Officer

CF Kruger CA (SA)

## 7.3. Registered address

1 Charel de Klerk Street, Klerksdorp, 2570

# 7.4. Postal address

PO Box 31, Klerksdorp, 2571

# 7.5. Auditors

Ernst & Young Inc.

102 Rivonia Road, Sandton, 2146

# 8. Share capital

# 8.1. Issue of shares

During the year under review Senwes did not issue any shares (2021: 4 948 812 shares issued and repurchased from Senwes Capital (Pty) Ltd, which were subsequently cancelled as part of the Suidwes Holdings (Pty) Ltd transaction).

### 8.2. Buy-back of shares

During the 2022 financial year Senwes Capital (Pty) Ltd repurchased 3 337 395 shares from the market to increase treasury stock (2021: Senwes Capital (Pty) Ltd repurchased 4 000 000 Senwes shares from Agribel Holdings Ltd to enable the Senwes repurchase above and a further 345 287 shares were repurchased from the market to increase treasury stock).

### 8.3. Unissued shares

The company's total unissued shares amount to 400 327 450 shares (2021: 400 327 450 shares).

# 9. Property, plant and equipment

The carrying value of property, plant and equipment increased by R42 million (2021: R984 million). New capital amounting to R283 million (2021: R188 million) was spent, R152 million (2021: R61 million) of which was spent to increase operating capacity and R131 million (2021: R127 million) to maintain operating capacity.

Silos with a carrying value of R358 million (2021: R353 million) and a security support value of R2,4 billion (2021: R2,1 billion) serve as security for the non-current interest-bearing loans disclosed in note 7.2.3.

# 10. Share incentive scheme

As at 30 April 2022, the total treasury shares were 10 539 367 (2021: 8 763 938), which represent 5,8% (2021: 4,8%) of the total issued share capital. 6 588 146 (2021: 5 585 968) of these shares are allocated towards the equity-settled share-based payment scheme. Details of the vesting dates and pricing are disclosed in note 16.2 of the financial statements.

### 11. Shareholders

Details of the shareholder structure are set out in the corporate governance report.

# 12. Contingent liabilities

Senwes guarantees an amount of R100 million (2021: R100 million) relating to the facility of Hinterland Holdings (Pty) Ltd.

As at 30 April 2022, guarantees of R44 million (2021: R40 million) were held at ABSA Bank in favour of John Deere, Eskom Holdings, SARS and Transnet.

A letter of comfort to the value of R80 million was issued to Gavilon South Africa (Pty) Ltd and shall endure until 30 April 2023.

A letter of comfort to the value of R10 million was issued to Total South Africa (Pty) Ltd and shall endure until 31 October 2022.

A letter of comfort to the value of R500 million was issued to confirm that Senwes has procured adequate funding to acquire three John Deere agencies in Germany. This letter of comfort shall endure until no longer than the end of August 2022.

Claimants representing ex Suidwes customers issued summons against, Africum Commodities (Pty) Ltd ("AC"), for an amount of R65 million. AC has applied the proceeds from the sale of grain against debt of customer(s) but the Claimants claim that the proceeds must be repaid to the insolvent estate. AC denies any liability and the claim is being defended. AC has been advised that its defence(s) has good merits and the risk is the incurrence of legal costs. Due to the nature of the contingent liability, no certainty exists with regards to payouts to be made and the financial effect, as well as the timing, cannot be determined and no reimbursements are receivable.

# 13. Covid-19 impact

Refer to the integrated report for information relating to the impact of Covid-19 on the group and mitigating steps taken.

# 14. Events after the reporting period

# 14.1 The acquisition of John Deere dealerships in Germany

Senwes Ltd ("Senwes") and its subsidiary Senwes Capital (Pty) Limited ("Senwes Capital") acquired three John Deere dealerships and property in Germany for an aggregate purchase consideration of €23,7 million which consideration is variable subject to the levels of operating capital and debt on the closing date of the acquisition. The acquisition is subject to the fulfilment of the suspensive conditions, before being capable of being implemented ("the closing date"). As soon as these conditions have been met and the acquisition implemented, a purchase price allocation ("PPA") will be performed.

The acquisition is aligned to the Senwes strategic philosophy, specifically the strategic pillar of externalisation which brings further opportunities into alternative lower risk jurisdictions. A platform for growth will be created while increasing exposure to other major currencies and decreasing the exposure to the volatile rand.

The three dealerships, with six branches and sub-dealers, will be consolidated in one holding structure with the management and head office located at Sonnewalde, Germany, under the leadership of a local German and highly experienced management team.

### 14.2 Falcon and Staalmeester merger

Senwes purchased the remaining shares in Staalmeester Agricultural Equipment (Pty) Ltd ("Staalmeester") from the non-controlling shareholder on 1 May 2022. Subsequently, Falcon Agricultural Equipment (Pty) Ltd ("Falcon") acquired the total business operations of Staalmeester as effective from 1 May 2022 in terms of a disposal agreement. The consideration for the asset purchase was R59 million which included the value of the business and the net working capital as a going concern.

The consolidated business operations of both parties, which deals in the import and manufacturing of bespoke agricultural equipment, will lead to further unlocking of synergies within the group and avoid any possible duplication of services and expenses.

# 15. Date for authorisation and issue of financial statements

A mandate has been given to the chairman of the audit committee only, to approve any adjustments to the financial statements after the date of approval by the directors on 6 July 2022.



# **CONSOLIDATED STATEMENTS OF FINANCIAL POSITION**

as at 30 April 2022

as at 50 April 2022		UP	COMPANY			
		2022	* 2021	2022	2021	
	Notes	R'm	R'm	R'm	R'm	
ASSETS			-			
Non-current assets						
Property, plant and equipment	2	2,315	2,273	792	816	
Investment properties	3	2	13	1	1	
Right-of-use assets	4	29	51	1	2	
Goodwill and intangible assets	5	161	133	5	5	
Investment in subsidiaries	6.2	-	-	685	639	
Investment in joint ventures and associates	8	110	149	31	34	
Other financial assets	7.1.1	4	3	-	-	
Long-term portion of other loans receivable	7.1.2	2	-	47	55	
Loans and other receivables	9	1,300	1,376	1	1	
Deferred tax assets	18.2	96	148	-	-	
Total non-current assets		4,019	4,146	1,563	1,553	
Current assets						
Inventories	10	1,941	1,846	208	153	
Trade and other receivables	11	4,401	4,204	614	570	
Other financial assets	7.1.1	-	1	-	-	
Other loans receivable	7.1.2	1	21	5,151	5,400	
Inventory held to satisfy firm sales	12	47	10	47	10	
Derivative financial instruments	20.1	595	204	594	204	
Income tax receivable	29	1	-	21	8	
Cash and short-term deposits	7.1.4	87	18			
Total current assets	47.4	7,073	6,304	6,635	6,345	
Non-current assets held for sale  TOTAL ASSETS	13.1	19 11,111	10,450	19 8,217	7,898	
		11,111	10,450	0,21/	7,898	
EQUITY AND LIABILITIES						
Equity	4.				4	
Issued capital	14	1	1	1	1	
Share premium	15.1	67 (100)	67	67	67	
Treasury shares	15.2	(129)	(98)	-	-	
Reserves	15.3, 15.4, 16.2	7 744	29	23	36	
Retained earnings Own equity		3,366 3,316	2,938 2,937	2,298 2,389	2,316 2.420	
Non-controlling interest	6.3	3,316 424	376	2,307	2,420	
Total equity	0.0	3,740	3,313	2,389	2,420	
Non-current liabilities		7,110	5,515	_,001		
Interest-bearing loans	7.2.3	1,409	90	1,398	_	
Other financial liabilities	7.2.5	104	66	91	62	
Lease liabilities	4	22	39	_	2	
Deferred government grants	7.4	10	12	-	-	
Deferred tax liability	18.2	240	260	103	95	
Total non-current liabilities		1,785	467	1,592	159	
Current liabilities						
Trade and other payables	17	1,140	1,855	320	611	
Contract liabilities	7.3	20	30	19	30	
Short-term portion of interest-bearing loans	7.2.2	3,979	3,911	3,648	3,714	
Other loans payable	7.2.1	69	101	26	266	
Derivative financial instruments	20.2	59	58	59	58	
Income tax payable	29	-	6	-	_	
Short-term incentive bonuses	16.1	143	126	88	68	
Bank overdraft	7.2.4	89	473	10	512	
Short-term portion of lease liabilities	4	11	18	1	1	
Short-term portion of deferred government grants	7.4	2	3	-	-	
Provisions  Total current liabilities	19	74 5,586	6,670	4,236	59 5,319	
Total liabilities		7,371	7,137	5,828	5,478	
TOTAL EQUITY AND LIABILITIES		11,111	10,450	8,217	7,898	
19 IAL EGOLI AND EMPIRITE		11,111	10,400	0,217	7,070	

<sup>\*</sup> Refer to note 6.1 for details regarding adjusted prior year figures.

# CONSOLIDATED STATEMENTS OF COMPREHENSIVE INCOME

for the year ended 30 April 2022

		GROUP		COMPA	NY _
		2022	* 2021	2022	* 2021
	Notes	R'm	R'm	R'm	R'm
Services rendered		1,012	853	823	705
Income from sale of goods		9,557	6,283	356	197
Revenue from contracts with customers		10,569	7,136	1,179	902
Finance income relating to the lending business	22.3	312	327	227	302
Revenue		10,881	7,463	1,406	1,204
Cost of sales	22.1	(7,609)	(4,862)	(115)	(110)
Finance costs relating to the lending business	22.2	(133)	(112)	-	(112)
Gross profit		3,139	2,489	1,291	982
Other operating income	23	128	126	104	39
Gain on bargain purchase of acquisitions	6.1	-	102	-	-
(Loss)/gain on disposal of investment in joint venture	6.1	(10)	28	· · · · · · · · · · · · · · · · · ·	
Distribution, sales and administrative expenses	22.1	(2,331)	(1,902)	(1,002)	(803)
Credit loss expense on financial assets	22.1	(18)	(28)	-	(18)
Operating profit		908	815	393	200
Finance income	22.3	38	20	16	14
Finance costs	22.2	(101)	(100)	(219)	(87)
Share of profit from joint ventures and associates	8	25	14	-	
Profit before tax from operations		870	749	190	127
Tax	18.1	(202)	(176)	(37)	(27)
Profit after tax		668	573	153	100
Profit after tax from:					1
Continuing operations		666	574	147	67
Discontinued operations	13.1, 13.2	2	(1)	6	33
Other comprehensive income to be reclassified to profit or loss					
in subsequent periods, net of tax	_	(15)	2	(14)	
Fair value adjustments of other financial assets	7.1.1	(1)	2	. <del>-</del> .	-
Cash flow hedge movements		(14)	-	(14)	-
Total comprehensive income for the year, net of tax		653	575	139	100
Profit after tax attributable to:					
Equity holders of the parent		601	504	153	100
Non-controlling interest	6.3	67	69	-	
Total comprehensive income attributable to:					
Equity holders of the parent		586	506	139	100
Non-controlling interest	6.3	67	69	-	

EARNINGS PER SHARE Earnings per share	25.1.3	2022 cents/ share 347.6	* 2021 cents/ share 294.4
Diluted earnings per share	25.1.4	335.9	284.7
Normalised headline earnings per share	25.1.3	398.2	244.4
DIVIDENDS FOR THE YEAR		2022 cents/ share	2021 cents/ share
Dividends per share paid during the year	25.2	92	62
Final dividend previous year		32	30
Special dividend previous year		26	-
Interim dividend		34	32
Final dividend per share proposed	25.2	34	32
Special dividend per share proposed		56	26

<sup>\*</sup> Refer to note 6.1 and note 34 for details regarding adjusted prior year figures.

# **CONSOLIDATED STATEMENTS OF CHANGE IN EQUITY**

# for the year ended 30 April 2022

	Notes	Issued share capital R'm	Share premium R'm	Treasury shares R'm 15.2	Share- based payment reserve R'm 16.2	Changes in ownership R'm 15.4	Other reserves R'm 15,3	* Retained earnings R'm	Non- controlling interest R'm	Total equity R'm
GROUP	110100	· ·	10.1	10.2	10.2	10.4	10.0		0.0	
Balance as at 30 April 2020		1	67	(124)	47	(28)	4	2,593	343	2,903
Prior year adjustments		-	-	-	-	-	-	(3)	-	(3)
Total comprehensive income		-	-	-	-	-	2	504	69	575
Profit for the year		-	-	-	-	-	-	504	69	573
Other comprehensive income		-	-	-	-	-	2	-	-	2
Dividends	25.2	-	-	-	-	-	-	(110)	(12)	(122)
Acquisition of subsidiary	6.1	-	-	-	-	-	-	-	39	39
Change in ownership of subsidiary **		-	-	-	-	(13)	-	-	(69)	(82)
Disposal of subsidiary		-	-	-	-	-	-	-	6	6
Recycling of fair value reserves		-	-	-	-	28	-	(28)	-	-
Equity-settled share-based payment	16									
scheme - Vesting		-	-	18	(18)	-		(14)	-	(14)
Net treasury shares sold	15.2	-	-	8	-	-	-	(4)	-	4
Equity-settled share-based payment	16									
scheme - Expense		-	-	-	7	-	-	-	-	7
Balance as at 30 April 2021		1	67	(98)	36	(13)	6	2,938	376	3,313
Total comprehensive income		-	-	-	-	-	(15)	601	67	653
Profit for the year		-	-	-	-	-	-	601	67	668
Other comprehensive income		-	-	-	-	-	(15)	-	-	(15)
Dividends	25.2	-	-	-	-	-	-	(166)	(12)	(178)
Change in ownership of subsidiary **	6.3	-	-	-	-	(4)	-	-	(7)	(11)
Equity-settled share-based payment	16									
scheme - Vesting		-	-	21	(17)	-	-	(4)	-	-
Net treasury shares purchased	15	-	-	(52)	-	-	-	(3)	-	(55)
Equity-settled share-based payment	16									
scheme - Expense		-	-	-	18		-		-	18
Balance as at 30 April 2022		1	67	(129)	37	(17)	(9)	3,366	424	3,740

<sup>\*</sup> Refer to note 6.1 for details regarding adjusted prior year figures

<sup>\*\*</sup> The change in ownership relates to the transactions described in note 15.4.

		Issued			Share- based	Changes			Non-	
		share	Share	Treasurv	payment	in	Other	Patainad	controlling	Total
		capital	premium	shares	reserve	ownership	reserves	earnings		
		R'm	R'm	R'm	R'm	R'm	R'm	R'm		equity R'm
COMPANY		KM	KM	KM	K M	KM	K M	KM	K M	K M
Balance as at 30 April 2020		1	67	-	47	-	-	2,333	-	2,448
Prior year adjustments			-	_	-	_	_	(1)	_	(1)
Total comprehensive income		_	_	_	_	_	_	100	_	100
Profit for the year	Ī	_	-	_	_	_	_	100	-	100
Other comprehensive income		_	_	_	_	_	_	_	_	-
Dividends	25.2	_	-	-		_	_	(112)	-	(112)
Equity-settled share-based payment	20.2							(/		(/
scheme - Vesting	16.2	_	-	_	(17)	_	_	(4)	_	(21)
Equity-settled share-based payment					()			( .,		(,
scheme - Expense	16.2	_	-	_	6	_	-	-	_	6
Balance as at 30 April 2021		1	67	-	36	-	-	2,316	-	2,420
Total comprehensive income		-	-	-	-	-	(14)	153	-	139
Profit for the year		-	-	-	-	-	-	153	-	153
Other comprehensive income		_	-	_	_	_	(14)	_	-	(14)
Dividends	25.2	-	-	-	_	-	-	(167)	-	(167)
Equity-settled share-based payment										
scheme - Vesting	16.2	-	-	-	(17)	-	-	(4)	-	(21)
Equity-settled share-based payment										
scheme - Expense	16.2	-	-	-	18	-	-	-	-	18
Balance as at 30 April 2022		1	67	-	37	-	(14)	2,298	-	2,389

# **CONSOLIDATED STATEMENTS OF CASH FLOWS**

# for the year ended 30 April 2022

		GRO	OUP	СОМР	ANY
		2022	* 2021	2022	* 2021
	Notes	R'm	R'm	R'm	R'm
Net cash flows from operating activities		87	(12)	(166)	716
Cash from operating activities **	27	1,302	893	589	363
Finance income received from the non-lending business	22.3	38	20	16	14
Finance costs paid on the non-lending business	22.2	(93)	(96)	(212)	(83)
Tax paid	29	(182)	(140)	(40)	(22)
Dividends paid	25.2	(178)	(122)	(167)	(112)
Changes in working capital	28	(800)	(567)	(352)	556
Net cash flows used in investment activities	Ī	(219)	(330)	(109)	(1,238)
Purchase of property, plant and equipment	30	(283)	(188)	(117)	(134)
Purchase of intangible assets	5.2	(12)	-	-	_
Proceeds from the disposal of property, plant and equipment	31	38	111	7	7
Acquisition of investment property	3	-	-	-	(1)
Acquisition of subsidiaries		49	(318)	(58)	(75)
Dividends received from investments in joint ventures	8, 23	2	3	39	3
Dividends received from subsidiaries	23	-	-	2	-
Additional loans received from related parties	32	-	37	-	125
Repayment of loans from related parties	32	(32)	(98)	(239)	-
Additional loans advanced to related and third parties	32	-	(17)	-	(1,397)
Repayment of loans to related and third parties	32	19	140	257	234
Net cash flows before financing activities		(132)	(342)	(275)	(522)
Net cash generated from/(used in) financing activities		585	(178)	777	(49)
Treasury shares purchased	Γ	(57)	(60)	-	_
Repurchase of own shares	15.4	(10)	-	-	(49)
Repayment of interest-bearing loans	7.2.3	-	(20)	-	-
Proceeds form interest-bearing loans	7.2.3	668	-	778	_
Repayment of principal portion of lease liabilities	4	(16)	(21)	(1)	-
Additional share purchase in subsidiary	6.1	_	(84)	-	_
Deferred government grants received	7.4	_	7	-	_
Net increase/(decrease) in cash and cash equivalents		453	(520)	502	(571)
Cash and cash equivalents at the beginning of the year	7.1.4, 7.2.4	(455)	65	(512)	59
Cash and cash equivalents at the end of the year	7.1.4, 7.2.4	(2)	(455)	(10)	(512)
* Refer to note 34 for details regarding adjusted prior year figure.	S.				
** Additional information on operational cash flows:		179	215	227	190

** Additional information on operational cash flows:		179	215	227	190
Finance costs paid disclosed as part of cost of sales	22.2	(133)	(112)	-	(112)
Finance income received disclosed as part of revenue	22.3	312	327	227	302

# NOTES TO THE FINANCIAL STATEMENTS

During the current financial year, management has assessed and adjusted the composition of the operating segments. The processing, conditioning and markets segment will be reported separately from the current financial year. Consequently, the comparative figures were reclassified to accommodate the

#### 1. SEGMENTAL INFORMATION

For management and control purposes, the group is divided into business units based on their products, services and clients and consists of the following 1.1 reportable segments:

#### Financial Services and Advice

(Agri Credit Solutions, Certisure Group, SS Wealth Planning, KLK Credit, Raddix Group and Molemi Sele Management)

Credit extension to agricultural producers and grain buyers. Agri Credit Solutions also renders agricultural services to its growing client base. Certisure and Raddix Group includes commission received on short-term, crop and life insurance premiums and administration fees. SS Wealth Planning facilitates wealth creation by means of a wide range of wealth planning and related services for clients. Molemi Sele holds investments in an agricultural company and a cell captive

#### Input Supply

(Senwes Equipment, JD Implemente, Staalmeester, Senwes Equip Holdings, Hinterland Group, Falcon, KLK Landbou Group (Retail and Fuel), Agrinet and Protek)

Sales at retail outlets (including fuel stations), direct sales of farming input requirements, car dealership sales, the importation, manufacturing and sale of mechanisation goods and spare parts, as well as the servicing of such farming and other mechanisation equipment. Wholesale supply of agricultural, fuel and industrial retail products to agricultural retail outlets. Buying, repackaging, distribution and selling of pesticides and fertiliser for the household and retail market.

### **Market Access**

Income received from the handling and storage of agricultural produce, the transportation of grain commodities as well as (Senwes Grainlink, Grainovation and the processing of seed. Commission earned on marketing of grain and revenue from the sale of grain. Electronic issuing and trading of silo certificates.

#### Processing, Conditioning and Markets

(Senwes Seed, Carpe Diem Raisins Group, KLK Feedlot, Abattoirs and Auctioneering, Africum Mills, Botselo Mills, SA Dorper, Bastion Lime Group and NviroTek Laboratories)

Processing of seed and buying, processing and packaging of raisins. The feedlots aids in getting animals market-ready while the abattoirs and auctioneering sites handle the slaughtering and selling of lamb and beef carcasses. The mills produce a wide range of maize products and a specialised beer powder. SA Dorper handles the processing and exporting of Dorper skins and cattle hides. The Bastion Group specialises in the production and marketing of high quality lime and gypsum products for agricultural and industrial purposes. NviroTek Laboratories is an independent and accredited testing laboratory group with an analytical focus on chemistry, microbiology, hygiene monitoring, chromatography and biological analysis.

#### Corporate

(Senwes Share Incentive Scheme Trust, Thobo Trust, Senwes Capital and RealFin Collective Investment Scheme)

Head office services, information technology, human resources, planning and property development, central administration, fleet management, secretarial services, legal services, corporate marketing, risk management, internal audit, strategic development, group finance, market intelligence, corporate finance, business engineering and treasury and governance.

Income tax is managed on a group basis and is not allocated to operating segments. Services rendered between related parties as reflected in operating segments are on an arm's length basis in a manner similar to transactions with third parties. The group executive committee monitors the operational results of its business units separately for the purpose of making decisions about resource allocation and performance assessment. Segmental performance is evaluated, based on operating profit or loss, and is measured consistently against operating profit or loss in the consolidated financial statements.

# 1.2 Segmental revenue and results

The Senwes Group operates in South Africa only.

	2022	2021	2022	2021
	R'm	R'm	R'm	R'm
	SEGMENTA	L REVENUE	SEGMENTAL PR	OFIT/(LOSS)
Financial Services (Agri Credit Solutions, Certisure Group, SS Wealth Planning, KLK Credit,				
Raddix Group and Molemi Sele Management)	380	309	153	146
Income from financing clients, insurance brokerage and service level agreement income	382	311	151	141
AgriRewards	(2)	(2)	(2)	(2)
Profit from joint ventures	-	-	4	7
Input Supply (Senwes Equipment, JD Implemente, Staalmeester, Senwes Equip Holdings,				
Hinterland Group, Falcon, KLK Landbou Group (Retail and Fuel), Agrinet and Protek)	8,095	5,534	481	318
Income from sale of goods and services rendered	8,107	5,549	525	342
AgriRewards	(7)	(2)	(6)	(2)
Intragroup sales	(5)	(13)	-	-
Finance costs	-	-	(38)	(26)
Profit from joint venture and associates	-	-	-	4
Market Access (Senwes Grainlink, Grainovation and ESC)	1,162	440	325	213
Income from commodity trading, sale of goods and services rendered *	1,185	765	399	304
AgriRewards	(23)	(24)	(27)	(24)
Intragroup sales	-	(301)	-	-
Finance costs	-	-	(49)	(60)
Profit/(loss) from joint ventures	-	-	2	(7)
Processing, Conditioning and Markets (Senwes Seed, Carpe Diem Raisins Group, KLK Feedlot,				•
Abattoirs and Auctioneering, Africum Mills, Botselo Mills, SA Dorper, Bastion Lime Group and				
NviroTek Laboratories)	1,224	1,108	101	133
Income from sale of goods and services rendered	1,224	1,108	89	123
Finance costs	-	-	(7)	-
Profit from joint venture and associate	-	-	19	10
Normal operational activities	10,861	7,391	1,060	810
Corporate	20	72	(190)	(61)
Income from service level agreement and other corporate fees	20	47	6	13
Interest income from joint ventures	-	25	-	25
Finance costs	-	-	(7)	(14)
Corporate costs	-	-	(134)	(162)
Consolidation, abnormal and sundry items	-	-	(55)	77
Total revenue	10,881	7,463		-
Profit before tax			870	749
Tax			(202)	(176)
Profit after tax (before non-controlling interest)			668	573
Non-controlling interest			(67)	(69)
Profit after tax (after non-controlling interest)			601	504
* More than 10% of revenue from services rendered was not derived from any specific business	ss partner(s). (20	021: More than	10% of revenue	from services

<sup>\*</sup> More than 10% of revenue from services rendered was not derived from any specific business partner(s). (2021: More than 10% of revenue from services rendered was not derived from any specific business partner(s)).

# 1.3 Net segmental assets

			GR	OUP		
	2022	2021	2022	2021	2022	2021
	R'm	R'm	R'm	R'm	R'm	R'm
	ASS	ETS	LIABI	LITIES	NI	ΞΤ
Financial Services	5,063	4,718	(2,911)	(2,692)	2,152	2,026
Input Supply	3,152	3,320	(2,294)	(2,718)	858	602
Market Access	2,030	1,481	(1,379)	(1,143)	651	338
Processing, Conditioning and Markets	502	530	(326)	(110)	176	420
Total operations	10,747	10,049	(6,910)	(6,663)	3,837	3,386
Corporate	268	253	(221)	(214)	47	39
Total segmental assets/(liabilities)	11,015	10,302	(7,131)	(6,877)	3,884	3,425
Deferred tax	96	148	(240)	(260)	(144)	(112)
Total	11,111	10,450	(7,371)	(7,137)	3,740	3,313

# 1.4 Segmental disclosable items

			GR	OUP		
	2022	2021	2022	2021	2022	2021
	R'm	R'm	R'm	R'm	R'm	R'm
	CAPITAL EX	(PENDITURE	DEPRECIAT	ION ON PPE	NON-CASH TR	ANSACTIONS *
Financial Services	(8)	34	(3)	(2)	19	(1)
Input Supply	(126)	(17)	(40)	(18)	43	(7)
Market Access	(66)	(123)	(62)	(56)	44	73
Processing, Conditioning and Markets	(30)	(70)	(24)	(23)	1	(1)
Corporate	(53)	(12)	(13)	(23)	25	-
Total	(283)	(188)	(142)	(122)	132	64

<sup>\*</sup> Non-cash transactions consist of provisions made.

# 2. PROPERTY, PLANT AND EQUIPMENT

	GROUP		COM	COMPANY	
	2022	2021	2022	2021	
	R'm	R'm	R'm	R'm	
Cost	3,380	3,284	1,485	1,424	
Land	107	74	16	4	
Silos	430	415	106	97	
Buildings and improvements	1,089	1,055	294	296	
Plant and equipment	1,463	1,518	968	941	
Vehicles	261	198	101	86	
Heavy vehicles	30	24	-	-	
Accumulated depreciation and impairments	(1,065)	(1,011)	(693)	(608)	
Land	(16)	-	-	-	
Silos	(72)	(62)	(69)	(59)	
Buildings and improvements	(155)	(124)	(91)	(78)	
Plant and equipment	(711)	(711)	(479)	(424)	
Vehicles	(97)	(100)	(54)	(47)	
Heavy vehicles	(14)	(14)	-	-	
Total carrying value	2,315	2,273	792	816	

- 2.1. Registers of land and buildings are available for inspection at the registered offices of the relevant companies.
- 2.2. Certain assets are encumbered as set out in notes 7.2.2, 7.2.3 and 7.2.4.
- 2.3. The capital commitments of the group are set out in note 21.2.

# 2022 - Reconciliation of movements on property, plant and equipment

GROUP - 2022	Balance at the beginning of the year R'm	1		Disposals/re- classifications R'm		Depreciation R'm	Balance at the end of the year R'm
Land	74	_	12	1		- 1	91
		-	12		4	-	
Silos	353	-	-	3	2	-	358
Buildings and improvements	931	-	53	(10)	(27)	(13)	934
Plant and equipment	807	-	124	(39)	(33)	(107)	752
Vehicles	98	1	94	(11)	(1)	(17)	164
Heavy vehicles	10	-	11	-	-	(5)	16
Total	2,273	1	294	(56)	(55)	(142)	2,315

Relates to the acquisition of SENWK (Pty) Ltd. Refer to note 6.1 for more details regarding the acquisition.

<sup>&</sup>lt;sup>2</sup> Includes a transfer from investment property to the amount of R11 million.

COMPANY - 2022							
Land	4	-	12	-	-	-	16
Silos	38	-	-	(2)	1	-	37
Buildings and improvements	218	-	4	(1)	(8)	(10)	203
Plant and equipment	517	-	83	(25)	(24)	(62)	489
Vehicles	39	-	18	(1)	(1)	(8)	47
Total	816	-	117	(29)	(32)	(80)	792

<sup>&</sup>lt;sup>3</sup> During the current financial year, the group recognised an impairment loss on property, plant and equipment of R55 million. The most significant impairments recognised relate to the following:

Reimagine Agricutture

<sup>-</sup> An impairment on a silo complex where a pipe system is leaking and currently not being used. The entire carrying amount (R18 million) has been impaired as the value in use is deemed to be Rnil, as well as aeration installed at certain silo's which is being replaced with new technology (R11 million). These impairment losses were allocated to the market access reportable segment in terms of the segmental results (note 1.2).

<sup>-</sup> Impairments to certain retail branches (R11 million) which operate as cash generating units. Branches were assessed for impairment indicators on the land and buildings. Where indicators were identified, the fair values less costs to sell were calculated based on specific market conditions impacting those branches. These impairment losses were allocated to the input supply reportable segment in terms of the segmental results (note 1.2).

### 2021 - Reconciliation of movements on property, plant and equipment

	Balance at the beginning of the year R'm	combinations 1	Purchases R'm	•	Impairments R'm	Depreciation R'm	Balance at the end of the year R'm
GROUP - 2021							
Land	16	55	2	1	-	-	74
Silos	31	313	7	4	(2)	-	353
Buildings and improvements	485	444	28	(7)	(7)	(12)	931
Plant and equipment	628	146	133	(3)	(4)	(93)	807
Vehicles	64	34	16	(7)	2	(11)	98
Heavy vehicles	65	11	2	(62)	-	(6)	10
Total	1,289	1,003	188	(74)	(11)	(122)	2,273

Relates to the acquisition of Suidwes Holdings (Pty) Ltd, Hinterland Holdings (Pty) Ltd and Suidwes IT Solutions (Pty) Ltd. Refer to note 6.1 for more details regarding the acquisitions.

COMPANY - 2021							
Land	6	(1)	-	(1)	-	-	4
Silos	31	1	6	-	-	-	38
Buildings and improvements	213	(2)	17	-	-	(10)	218
Plant and equipment	481	2	91	(2)	-	(55)	517
Vehicles	26	(1)	20	(1)	-	(5)	39
Total	757	(1)	134	(4)	-	(70)	816

<sup>&</sup>lt;sup>2</sup> The disposals at company level include the disposal of Senwes Limited's credit division to a separate legal entity, Agri Credit Solutions (Pty) Ltd, which resulted in a common control transaction. The carrying value of the assets sold was R1 million.

## 3. INVESTMENT PROPERTIES

	GR	OUP	СОМ	PANY	
	2022 2021		2022	2022 2021	
	R'm	R'm	R'm	R'm	
st	2	13	1	1	
ccumulated depreciation and impairments	-	-	-	-	
tal carrying value	2	13	1	1	

### 2022 - Reconciliation of movements on investment property

	Balance at the beginning of the year		Additions	Transfers <sup>1</sup>	Depreciation	Balance at the end of the year
	R'm		R'm	R'm		R'm
GROUP - 2022						
Land and buildings	13	-	-	(11)	-	2
Total	13	-	-	(11)	-	2

NviroTek Laboratories (Pty) Ltd ("NviroTek") currently leases a portion of property to external tenants. NviroTek now occupies the significant portion of the building and subsequently transferred this asset to property, plant and equipment during November 2021. Refer to note 2.

COMPANY - 2022						
Land and buildings	1	-	-	-	-	1
Total	1	-	-	-	-	1

# 2021 - Reconciliation of movements on investment property

	Balance at the beginning of the year R'm	Business combinations 1	Additions	Transfers R'm	Depreciation R'm	Balance at the end of the year R'm
GROUP - 2021						
Land and buildings	1	12	-	-	-	13
Total	1	12	-	-	-	13

<sup>&</sup>lt;sup>1</sup> Consists of investment property of R12 million which originated from the acquisition through business combination of Suidwes Holdings. Refer to note 6.1 for more details regarding the acquisition.

COMPANY - 2021						
Land and buildings	-	-	1	-	-	1
Total	-	-	1	-	-	1

<sup>3.1.</sup> A register of investment property is available for inspection at the registered office of the relevant company.

<sup>3.2.</sup> The fair value of land and buildings is estimated at R7 million (2021: R18 million). The capitalisation method was used as the valuation method. Higher rates of return, occupation levels and lower expected market-related rental value will reduce fair value.

## 4. RIGHT-OF-USE ASSETS AND LEASE LIABILITIES

The group has lease contracts for various items of buildings and plant and equipment used in its operations.

The group also has certain leases of buildings with lease terms of 12 months or less and leases of low value. The group applies the 'short-term lease' and 'lease of low-value assets' recognition exemptions for these leases.

Set out below are the carrying amounts of right-of-use assets recognised and the movements during the period:

# 2022 - Reconciliation of movements on right-of-use assets

	Balance at the beginning of the year R'm		Additions R'm			Balance at the end of the year R'm
GROUP - 2022						
Buildings and improvements	29	-	1	(7)	(9)	14
Plant and equipment	12	-	1	-	(4)	9
Motor vehicles	10	-	-	(2)	(2)	6
Total	51	-	2	(9)	(15)	29
COMPANY - 2022						
Buildings and improvements	1	-	-	-	*	1
Plant and equipment	1	-	-	-	(1)	-
Total	2	-	-	-	(1)	1

<sup>\*</sup> Amount is less than R0,5 million.

# 2021 - Reconciliation of movements on right-of-use assets

	Balance at the beginning of the year R'm	combinations		De- recognitions/ modifications R'm	Depreciation R'm	Balance at the end of the year R'm
GROUP - 2021 Buildings and improvements	31	38	5	(32)	(13)	29
Plant and equipment  Motor vehicles	6	13 11	1	(5)	(3)	12 10
Total	37	62	6	(37)	(17)	51

<sup>\*</sup> Amount is less than R0,5 million.

COMPANY - 2021						
Buildings and improvements	1	-	1	-	(1)	1
Plant and equipment	1	-	-	-	-	1
Total	2	-	1	-	(1)	2

Relates to the business combinations of Suidwes Holdings (Pty) Ltd and Hinterland Holdings (Pty) Ltd during the prior financial year. Refer to note 6.1 for more details regarding the acquisitions.

Set out below are the carrying amounts of lease liabilities and the movements during the period:

### 2022 - Reconciliation of movements on lease liabilities

	Balance at			De-			Balance
	the beginning	Business		recognitions/	Accretion of		at the end
		combinations	Additions		interest	Payments	of the year
	R'm		R'm		R'm	R'm	R'm
GROUP - 2022							
Buildings and improvements	35	-	1	(8)	2	(13)	17
Plant and equipment	13	-	1	-	1	(5)	10
Motor vehicles	9	-	-	(2)	1	(2)	6
Total	57	-	2	(10)	4	(20)	33
						_	
Current							11
Non-current							22
COMPANY - 2022							
Buildings and improvements	2	-	-	(1)	-	-	1
Plant and equipment	1	-	-	-	-	(1)	-
Total	3	-	-	(1)	-	(1)	1
0							
Current							<u> </u>
Non-current							-

### 2021 - Reconciliation of movements on lease liabilities

	Balance at the beginning of the year R'm	combinations 1	Additions R'm		Accretion of interest R'm	Payments R'm	Balance at the end of the year R'm
GROUP - 2021							
Buildings and improvements	34	47	5	(37)	4	(18)	35
Plant and equipment	5	13	1	-	1	(7)	13
Motor vehicles	-	10	-	-	-	(1)	9
Total	39	70	6	(37)	5	(26)	57

Current	18
Non-current	39

COMPANY - 2021							
Buildings and improvements	1	-	1	-	-	-	2
Plant and equipment	1	-	-	_	-	-	1
Total	2	-	1	-	-	-	3

<sup>&</sup>lt;sup>1</sup> Relate to the business combinations of Suidwes Holdings (Pty) Ltd and Hinterland Holdings (Pty) Ltd during the prior financial year. Refer to note 6.1 for more details regarding the acquisitions.

Current	1
Non-current	2

The maturity analysis of lease liabilities are disclosed in note 24.1.3.

Refer to note 22.1 for the lease expenses relating to short-term leases, leases of low-value assets and variable lease payments (company) recognised in profit or loss. The group has no expense relating to variable lease payments not included in the measurement of lease liabilities.

The group has several lease contracts that include extension and termination options. These options are negotiated by management to provide flexibility in managing the leased-asset portfolio and align with the group's business needs. Management exercises judgement in determining whether these extension and termination options are reasonably certain to be exercised. Set out below are the undiscounted potential future rental payments relating to periods following the exercise date of extension and termination options that are not included in the lease term:

	GROUP					
	2022 R'm					
				R'm		
	Within five	More than five	Total	Within five	More than five	Total
	years	years	TOTAL	years	years	TOTAL
Extension options expected not to be exercised	4	-	4	14	20	34
Termination options expected to be exercised	-	-	-	9	-	9
Total	4	-	4	23	20	43

# 5. GOODWILL AND INTANGIBLE ASSETS

		GROUP		COMPANY	
		2022 2021		2022	2021
	Notes	R'm	R'm	R'm	R'm
Goodwill	5.1	43	35	-	=
Intangible assets	5.2	118	98	5	5
Total carrying value		161	133	5	5

### 5.1 Goodwill

	GROUP		COMPANY	
	2022	2021	2022	2021
	R'm	R'm	R'm	R'm
Carrying value at the beginning of year	35	35	-	-
Fair value at initial recognition	64	35	-	-
Accumulated impairment provision	(29)	-	-	-
Movements during the year:				
Goodwill acquired through business combination(s) *	16	29	-	-
Decrease due to impairments recognised **	(8)	(29)	-	-
Carrying value at the end of year	43	35	-	-
Fair value at initial recognition	80	64	-	-
Accumulated impairment provision	(37)	(29)	-	-

<sup>\*</sup> The goodwill acquired during the year relates to SENWK (Pty) Ltd (2021: relates to Suidwes IT Solutions 2 (Pty) Ltd). Refer to note 6.1 for further details.

Goodwill is tested for impairment on an annual basis during the last quarter of each financial year. The net asset value of Falcon Agricultural Equipment (Pty) Ltd ("Falcon") and Staalmeester Agricultural Equipment (Pty) Ltd ("Staalmeester") were compared to a consolidated value-in-use calculation of these business units, due to the subsequent merger of these units. The calculation was performed using the discounted cash flow ("DCF") valuation method by applying a weighted average cost of capital ("WACC") rate of 17,8%, over an eight year period and a perpetual growth rate of 2%.

The valuation was in line with the combined net asset value of these units and no impairment charge was consequently recognised on goodwill.

2021: The net asset values of Falcon and Staalmeester were compared to the value-in-use calculations of these business units. The calculations were performed using the price-earnings ("PE") ratio valuation method by applying an average PE ratio of 4.8 and 5.6 for Falcon and Staalmeester respectively to an average forecasted profit after tax for the next three years.

The PE ratios were benchmarked against market averages and past transactions. The valuations were in excess of the respective net asset values and no impairment charge was consequently recognised on goodwill.

Refer to note 6.1 regarding goodwill recognised on Suidwes IT Solutions 2 (Pty) Ltd ("SWITO 2") in the prior year. The company was in a net liability position at 30 April 2021. Therefore, goodwill was expected not to be recovered and a R29 million impairment charge was recognised in profit and loss.

# 5.2 Intangible Assets

		GROUP		COMPANY	
	20	22	2021	2022	2021
	F	≀'m	R'm	R'm	R'm
Cost	15	38	110	6	6
Intellectual property		6	6	6	6
Brandnames, patents, trademarks and other rights		54	47	-	-
Computer software		8	3	-	-
Customer relationships		56	40	-	-
Supplier agreements		11	11	-	-
Accreditation		3	3	-	-
Accumulated amortisation and impairments	(2	20)	(12)	(1)	(1)
Intellectual property		(1)	(1)	(1)	(1)
Brandnames, patents, trademarks and other rights		(6)	(6)	-	-
Computer software		(4)	(3)	-	-
Customer relationships		(8)	(2)	-	-
Supplier agreements		-	=	-	-
Accreditation		(1)	-	-	-
Total carrying value	1	18	98	5	5

## 2022 - Reconciliation of movements on intangible assets

GROUP - 2022	Balance at the beginning of the year R'm	combinations 1	Additions	Amortisation R'm	Balance at the end of the year R'm
Intellectual property	5	-	-	-	5
Brandnames, patents, trademarks and other rights *	41	-	7	-	48
Computer software	-	_	5	(1)	4
Customer relationships *	38	16	-	(6)	48
Supplier agreements	11	-	-	-	11
Accreditation	3	-	-	(1)	2
Total	98	16	12	(8)	118

<sup>\*</sup> The remaining amortisation period of significant finite intangible assets are 8,5 years for trademarks and 8 to 9 years for customer relationships.

COMPANY - 2022					
Intellectual property	5	-	-	-	5
Total	5	-	-	-	5

Reimagine Agriculture

<sup>\*\*</sup> The impairment loss was allocated to the corporate reportable segment in terms of the segmental results (note 1.2).

#### 2021 - Reconciliation of movements on intangible assets

LODOUR 2001	Balance at the beginning of the year R'm			Amortisation R'm	Balance at the end of the year R'm
GROUP - 2021				(1)	_
Intellectual property	6	-	-	(1)	5
Brandnames, patents, trademarks and other rights *	-	41	-	-	41
Computer software	-	-	-	-	-
Customer relationships *	-	40	-	(2)	38
Supplier agreements	-	11	-	-	11
Accreditation	-	3	-	-	3
Total	6	95	-	(3)	98

<sup>\*</sup> The remaining amortisation period of significant finite intangible assets were 9,5 years for trademarks and 9 to 10 years for customer relationships.

COMPANY - 2021					
Intellectual property	6	-	-	(1)	5
Total	6	-	-	(1)	5

<sup>&</sup>lt;sup>1</sup> Refer to note 6.1.

### 6. INVESTMENT IN COMPANIES

### 6.1 Corporate transactions and restructuring

### 2022

### SENWK (Pty) Ltd ("SENWK")

During the year, Senwes acquired an additional 50% interest in SENWK from NWK Ltd ("NWK"), the other party to the joint venture. This transaction constitutes a business combination with change in control (joint venture to fully owned subsidiary) in terms of IFRS 3. The SENWK Group operates in the insurance, brokerage and administrative services industry. The effective date of acquisition and consolidation was 1 May 2021.

		Group
		R'm
Fair value of assets acquired and liabilities assumed :	A	. 59
Property, plant and equipment		1
Intangible assets		16
Deferred tax asset		1
Trade and other receivables <sup>2</sup>		29
Cash and short-term deposits		72
Fiduciary assets and cash and cash equivalents		3
Other current assets		2
Deferred tax liabilities		(11)
Trade and other payables		(46)
Fiduciary liabilities		(6)
Provisions		(2)
Consideration paid <sup>1</sup>	В	75
Goodwill	C=(B-A)	16

The consideration paid consists of the acquisition date fair value of the equity interest in SENWK held immediately before the acquisition date as well as an additional R26,1 million paid to NWK. A loss of R9,9 million was recognised as a result of remeasuring to fair value the equity interest in SENWK held before the business combination, and is included in the "(Loss)/gain on disposal of investment in joint venture" line in the statement of comprehensive income.

Since acquisition date, and for the 2022 financial year, revenue of R51 million and a profit after tax of R9 million were contributed to the consolidated statement of comprehensive income by the SENWK Group. The acquisition became effective at the start of the 12-month accounting period.

### Suidwes IT Solutions 2 (Pty) Ltd ("SWITO 2")

Senwes as the legal and beneficial owner of its IT division within Senwes Ltd, disposed of its business to a separate legal entity, SWITO 2, during the current financial year. SWITO 2 is fully owned by Africum (Pty) Ltd (a fully owned indirect subsidiary of Senwes Ltd). This is therefore a common control transaction, and excluded from the scope of IFRS 3. There were no assets or liabilities transferred to SWITO 2 and only the operations were transferred. Refer to note 13 for more details regarding the transaction.

# Hinterland SA (Pty) Ltd ("Hinterland SA")

In terms of the group's strategic intent, Agrinet (Pty) Ltd ("Agrinet") and Hinterland SA (Pty) Ltd (wholesale) merged into one entity effective from 1 May 2021.

The Agrinet business was sold as a going concern to Hinterland SA (Pty) Ltd therefore all of the Agrinet business operations were conducted in Hinterland SA (Pty) Ltd from 1 May 2021. Effectively the wholesale operations, which were a division of Hinterland SA (Pty) Ltd and the Agrinet operations merged on the effective date. The transaction was concluded as an asset-for-share transaction. Agrinet continued as a property holding entity, leasing fixed property to Hinterland where the operations are being conducted.

On 1 May 2021 the operations of the retail division of Hinterland SA (Pty) Ltd were sold to Hinterland Holdings (Pty) Ltd. The assets and liabilities of the retail division were transferred to the holding company and a corresponding receivable was recognised as consideration receivable from Hinterland SA (Pty) Ltd.

The abovementioned transactions were accounted for as business combinations under common control and therefore excluded from the scope of IFRS 3.

### Other transactions.

During the year, KLK Landbou Ltd ("KLK") repurchased 47 773 of their own issued shares, effectively increasing the shareholding held by Senwes to 57,8%. The transaction resulted in a change in ownership reserve of R0,3 million being recognised in the statement of changes in equity.

<sup>&</sup>lt;sup>2</sup> The fair value of trade and other receivables acquired (R29 million) includes a provision of Rnil million which is not expected to be collected.

#### 2021

### Hinterland Holdings (Pty) Ltd ("Hinterland")

During the 2021 financial year, Senwes obtained an additional 50% interest in Hinterland, which brought the investment to 100%. The acquisition of the additional 50% was achieved by transferring fixed and movable assets from Hinterland to AFGRI, the other party to the joint venture, in exchange for their 50% share in Hinterland. Hinterland cancelled the shares repurchased, leaving Senwes with the only remaining issued shares. This transaction constitutes a business combination with change in control (joint venture to fully owned subsidiary) in terms of IFRS 3. The effective date of acquisition and consolidation was 1 October 2020. The Hinterland Group operates mainly as a retailer of agricultural, fuel and industrial retail products to clients.

		Group
		R'm
Fair value of assets acquired and liabilities assumed <sup>1</sup> :	A	191
Right of use assets		20
Property, plant and equipment		269
Intangible assets		21
Inventory		351
Trade and other receivables 4		233
Cash and cash equivalents		22
Deferred tax liabilities		(8)
Lease liabilities		(27)
Trade payables		(462)
Current financial liabilities, excluding trade payables and bank	overdraft	(225)
Non-controlling interest		(3)
Consideration paid <sup>2</sup>	В	103
Bargain purchase <sup>3</sup>	C=(A-B)	88

The amounts recognised at the acquisition date for each major class of assets acquired and liabilities assumed.

Since acquisition date, and for the 2021 financial year, revenue of R851 million and a profit after tax of R23 million were contributed to the consolidated statement of comprehensive income by Hinterland, whereas the revenue and profit contributed by the company for the 12-month accounting period, as though the acquisition had been as of the beginning of the 2021 reporting period, were R2 779 million and R51 million, respectively.

### Other transactions:

Before the business combination, Hinterland held 90% of the shareholding in Hinterland Fuels (Pty) Ltd ("Hinterland Fuels"). The remaining 10% was held by an external shareholder, Izitsalo Employee Investments (Pty) Ltd (5%), and Thobo Trust (5%). As part of the separation transaction, the 5% held by Izitsalo was transferred back to Hinterland, which increased its shareholding to 95%. The entire Hinterland Group is therefore fully owned by Senwes and Thobo Trust.

Since acquisition, Hinterland sold an additional 25% shareholding in Hinterland Fuels to Thobo Trust for R15 million, which reduced its shareholding to 70%. Within the Senwes Group, no change in control occurred.

<sup>&</sup>lt;sup>2</sup>The consideration paid consists of the acquisition date fair value of the equity interest in Hinterland held immediately before the acquisition date. A gain of R28 million was recognised as a result of remeasuring to fair value the equity interest in Hinterland held before the business combination, and is included in the "Gain on disposal of investment in joint venture" line in the statement of comprehensive income.

<sup>&</sup>lt;sup>3</sup> The bargain purchase is included in the "Gain on bargain purchase of acquisitions" line item in the statement of comprehensive income. The transaction resulted in a gain mainly due to the fair value of the investment in the joint venture being lower than the remaining fair value of assets and liabilities as a result of the separation agreement.

<sup>&</sup>lt;sup>4</sup> The fair value of trade and other receivables acquired (R233 million) included a provision of R4 million which was not expected to be collected.

### Suidwes Holdings (RF) (Pty) Ltd ("Suidwes")

During the 2021 financial year, Senwes acquired a 100% interest in Suidwes, which operates as a group of companies in the agricultural sector, with the effective date being 31 October 2020.

	Group *
	R'm
Fair value of assets acquired and liabilities assumed <sup>1</sup> : AA	127
Non-current assets, excluding property, plant and equipment, deferred tax and	
intangible assets	84
Property, plant and equipment	733
Deferred tax asset	27
Intangible assets	74
Inventory	752
Trade and other receivables <sup>4</sup>	392
Other loans receivable	119
Trade payables	(462)
Bank overdraft	(316)
Current financial liabilities, excluding trade payables and bank overdraft	(1,108)
Non-current liabilities	(129)
Non-controlling interest	(39)
Consideration paid <sup>2</sup> B	113
Bargain purchase <sup>3</sup> C=(A-B)	14

The amounts recognised at the acquisition date for each major class of assets acquired and liabilities assumed.

Since acquisition date, and for the 2021 financial year, revenue of R838 million and a profit after tax of R49 million were contributed to the consolidated statement of comprehensive income by Suidwes, whereas the revenue and profit contributed by the company for the 12-month accounting period, as though the acquisition had been as of the beginning of the 2021 reporting period, were R1 698 million and R100 million, respectively.

### Suidwes IT Solutions (Pty) Ltd ("SWITO")

During the 2021 financial year, Africum Ltd acquired the remaining 51% of SWITO. The investment was previously held as an investment in associate with a 49% shareholding held by Africum Ltd. This resulted in SWITO being fully owned and consolidated in the Senwes Group. The effective date of the transaction was 30 April 2021.

		R'm
Fair value of assets acquired and liabilities assumed :	A	-
Property, plant and equipment		2
Deferred tax asset		*
Trade and other receivables		1
Other loans payable		(3)
Consideration paid <sup>1</sup>	В	*
Bargain purchase <sup>2</sup>	C=(A-B)	*

<sup>\*</sup> Amounts are less than R0,5 million.

Since the acquisition date, and for the 2021 financial year, no revenue or profit after tax was contributed to the consolidated statement of comprehensive income by SWITO since the acquisition occurred on the last day of the financial year, whereas the revenue contributed by the company for the 12-month accounting period, as though the acquisition had been at the beginning of the 2021 reporting period, would have been R5 million. No profit would have been recorded for the 12 months ended 30 April 2021.

<sup>&</sup>lt;sup>2</sup> The acquisition was funded from operating cash flows (R63 million) and the issue of 4 948 812 normal shares with a market value of R10 per share (R50 million), which amounted to a total investment of R113 million.

<sup>&</sup>lt;sup>3</sup> The bargain purchase is included in the "Gain on bargain purchase of acquisitions" line item in the statement of comprehensive income. The transaction resulted in a gain mainly due to significant fair value adjustments on properties recognised at acquisition date.

<sup>&</sup>lt;sup>4</sup> The fair value of trade and other receivables acquired (R392 million) included a provision of R53 million which was not expected to be collected.

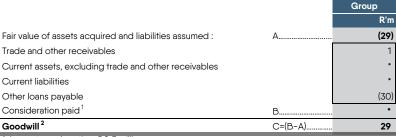
<sup>\*</sup> In terms of IFRS 3, a retrospective adjustment of amounts recognised at the acquisition date of Suidwes was made to reflect new information obtained about facts and circumstances that existed as of the acquisition date and, if known, would have affected the measurement of the amounts recognised as of that date. The impact of the adjustment being a decrease in bargain purchase of R22 million.

<sup>&</sup>lt;sup>1</sup>The acquisition was funded from operating cash flows.

<sup>&</sup>lt;sup>2</sup>The bargain purchase is included in the "Gain on bargain purchase of acquisitions" line item in the statement of comprehensive income.

### Suidwes IT Solutions 2 (Pty) Ltd ("SWITO 2")

During the 2021 financial year, Africum Ltd acquired the remaining 51% of SWITO 2. The investment was previously held as an investment in associate with a 49% shareholding held by Africum Ltd. This resulted in SWITO 2 being fully owned and consolidated in the Senwes Group. The effective date of the transaction was 30 April 2021.



<sup>\*</sup> Amounts are less than R0,5 million

Since the acquisition date, and for the 2021 financial year, no revenue or profit after tax was contributed to the consolidated statement of comprehensive income by SWITO 2 since the acquisition occurred on the last day of the financial year, whereas the revenue contributed by the company for the 12-month accounting period, as though the acquisition had been at the beginning of the 2021 reporting period, would have been R8 million. No profit would have been recorded for the 12-months ended 30 April 2021.

#### Other transactions

During the 2021 financial year, Africum Ltd acquired the remaining shareholding in Africum Agripet (Pty) Ltd ("Agripet") (40%) from the non-controlling shareholder. The parties also agreed that simultaneous to and interdependent from the first mentioned transaction, Africum Ltd will sell its shareholding in Supreme Petfood (Pty) Ltd ("Supreme Pet") to the same shareholder. The last mentioned transaction resulted in a disposal of a subsidiary and the derecognition of non-controlling interest of R6 million. The effective date of these transactions was 28 February 2021.

Africum Ltd also acquired the remaining 1% and 15% non-controlling interest in Africum Commodities (Pty) Ltd and Network Embedded Technologies (Pty) Ltd (NWET) respectively, as well as a 2% non-controlling interest in NviroTek Laboratories (Pty) Ltd. The effective date of the transactions was 30 April 2021.

#### KLK Landbou Ltd ("KLK")

During the 2021 financial year the board of directors of Carpe Diem Raisins (Pty) Ltd (subsidiary of KLK) decided to purchase the remaining 37,5% of the non-controlling interest of Cool Raisins (Pty) Ltd for R17 million, the effective date being 1 March 2020. KLK exercised the option to purchase a further 30% shareholding in Carpe Diem Raisins (Pty) Ltd from Van der Colff Beleggings (Pty) Ltd. The transaction became effective from August 2020. After the transaction KLK holds 80% of the Carpe Diem Raisins Group. The transaction resulted in a change in ownership reserve of R7 million being recognised in the statement of changes in equity.

### Agri Credit Solutions (Pty) Ltd ("ACS")

Senwes as the legal and beneficial owner of its credit division within Senwes Ltd, offering credit and finance solutions to its customers, disposed of its business to a separate legal entity (Agri Credit Solutions (Pty) Ltd, formerly Suidwes Landbou (Pty) Ltd) during the prior financial year. ACS is fully owned by Suidwes Holdings (Pty) Ltd (a fully owned subsidiary of Senwes Ltd). This was therefore a common control transaction, and excluded from the scope of IFRS 3. As a result, a book value approach was applied for the transfer of assets and liabilities in exchange for a loan payable to Senwes as well as shares issued. The effective date of this transaction was 1 December 2020. Refer to note 13 for further details.

The following assets and liabilities were transferred from Senwes to ACS:

Property, plant and equipment Trade and other receivables Trade and other payables Other loans payable



### Agrifriend Equipment (Pty) Ltd ("Agrifriend")

During the 2021 financial year, the group entered into a transaction where Senwes Equipment (Pty) Ltd ("Senwes Equipment"), a fully owned subsidiary of the Senwes Group, transferred its operations and sold its net assets to Agrifriend. Agrifriend is also a fully owned subsidiary within the Senwes Group. The transaction was concluded as an asset-for-share transaction whereby Agrifriend issued shares to Senwes Equipment as consideration for the net assets received. Within the group this constituted a common control transaction and no change in ownership occurred. The transaction was effective on 1 April 2021.

<sup>&</sup>lt;sup>1</sup>The acquisition was funded from operating cash flows.

<sup>&</sup>lt;sup>2</sup> Goodwill originated mainly due to the negative net asset value assumed. Refer to note 5 regarding subsequent measurement of goodwill.

### 6.2 Investment in subsidiaries

					Provision for	
					impairment on	Total net
		Total shares in	Interest	Shares	investment	investment
	Notes	issue	%	R'm	R'm	R'm
COMPANY - 2022						
JD Implemente (Pty) Ltd	6.3.1	1,000	50	6	-	6
KLK Landbou Ltd	6.3.3	17,127,558	57.8	187	-	187
Suidwes Holdings (Pty) Ltd		53,291,256	100	113	-	113
Hinterland Holdings (Pty) Ltd		50,000,000	100	213	-	213
Grainovation (Pty) Ltd		1,000	100	28	-	28
Senwes Equip Holdings (Pty) Ltd 1		100	100	-	-	-
Senwes Equip Holdings (Pty) Ltd - Discounted loans <sup>2</sup>		-	-	-	-	6
Senwes Agrowth (Pty) Ltd <sup>3</sup>		1,000	73.5	-	-	-
Senwes Capital (Pty) Ltd		11,054	100	25	-	25
Senwes Graanmakelaars (Pty) Ltd		100	100	-	-	-
Senwes Mauritius Ltd <sup>4</sup>		240	100	19	(19)	-
Senwes Share Incentive Scheme Trust 5	16.2	-	100	71	-	71
SENWK (Pty) Ltd <sup>6</sup>		180	100	29	-	29
SFL Holdings GmbH <sup>7</sup>		25,000	100	•	-	•
Agri Credit Solutions (Pty) Ltd <sup>8</sup>		6	17	1	-	1
Agri Credit Solutions (Pty) Ltd - IFRS 2 <sup>8</sup>		-	-	-	-	2
Agrifriend Equipment (Pty) Ltd - IFRS 2 9		-	_	-	-	2
Hinterland SA (Pty) Ltd - IFRS 2 <sup>10</sup>		-	-	-	-	1
Hinterland Holdings (Pty) Ltd - IFRS 2		-	-	-	-	1
NviroTek Laboratories (Pty) Ltd - IFRS 2 <sup>11</sup>		-	-	-	-	•
Staalmeester Agricultural Equipement (Pty) Ltd - IFRS 2 12		-	-	-	-	•
Falcon Agricultural Equipment (Pty) Ltd - IFRS 2 13		-	-	-	-	*
Total carrying value				692	(19)	685

<sup>\*</sup> Amount is less than R0,5 million.

<sup>&</sup>lt;sup>13</sup> Senwes indirectly holds a 100% share in Falcon Agricultural Equipment (Pty) Ltd. ("Falcon") through Senwes Equip Holdings (Pty) Ltd.

		Total shares in	Interest	Shares	Provision for impairment on investment	Total net investment
	Notes	issue	,c.csi	R'm		R'm
COMPANY - 2021						
JD Implemente (Pty) Ltd	6.3.1	1,000	50	6	-	6
KLK Landbou Ltd	6.3.3	17,175,331	57.7	187	-	187
Suidwes Holdings (Pty) Ltd <sup>1</sup>		53,291,256	100	113	-	113
Hinterland Holdings (Pty) Ltd <sup>2</sup>		50,000,000	100	213	-	213
Grainovation (Pty) Ltd		1,000	100	28	-	28
Senwes Equip Holdings (Pty) Ltd <sup>3</sup>		100	100	-	-	-
Senwes Equip Holdings (Pty) Ltd - Discounted loans <sup>4</sup>		-	=	-	-	7
Senwes Agrowth (Pty) Ltd <sup>5</sup>		1,000	73.5	-	-	-
Senwes Capital (Pty) Ltd		11,054	100	25	-	25
Senwes Graanmakelaars (Pty) Ltd		100	100	-	-	-
Senwes Mauritius Ltd <sup>6</sup>		240	100	19	(19)	-
Senwes Share Incentive Scheme Trust <sup>7</sup>	16.2	-	100	59	=	59
Agri Credit Solutions (Pty) Ltd - IFRS 2 <sup>8</sup>		-	=	-	-	*
Agrifriend Equipment (Pty) Ltd - IFRS 2 9		-	-	-	-	1
Total carrying value	•		•	650	(19)	639
* A						

<sup>\*</sup> Amount is less than R0,5 million.

<sup>&</sup>lt;sup>1</sup> Senwes Equip Holdings' share capital amounts to R100.

<sup>&</sup>lt;sup>2</sup> The discounted loans to Senwes Equip Holdings originated due to the nature of these loans (refer to note 7.1.2), being interest free and repayment terms will only be negotiated after five years, a portion of these loans, R17 million at inception, is classified as investments.

<sup>&</sup>lt;sup>3</sup> Senwes Agrowth (Pty) Ltd is the holding company of Tradevantage Grain (Pty) Ltd ("Tradevantage") and consists of equity and an investment of R100. Thobo Trust holds a 26,5% interest in Senwes Agrowth (Pty) Ltd. No non-controlling interest is accounted for as the trust is ring-fenced as a special purpose vehicle and therefore consolidated. Profits are to be used for social development activities per the trust agreement.

<sup>&</sup>lt;sup>4</sup> Senwes is in the process of deregistering the business of Senwes Mauritius.

<sup>&</sup>lt;sup>5</sup> Senwes Share Incentive Scheme Trust was established as a vehicle for the equity-settled share-based payment scheme. During the year 1 808 689 shares (2021: 1824 038 shares) vested under the LTI scheme and 246 723 shares (2021: 381 219 shares) were repurchased from the participants of the scheme.

<sup>&</sup>lt;sup>6</sup> Senwes holds a 100% share in SENWK (Pty) Ltd ("SENWK"). Refer to note 6.1 for details regarding the acquisition of SENWK.

<sup>&</sup>lt;sup>7</sup> Senwes holds a 100% share in SFL Holdings GmbH.

<sup>&</sup>lt;sup>8</sup> Senwes indirectly holds a 100% share in Agri Credit Solutions (Pty) Ltd ("ACS") through Suidwes Holdings (Pty) Ltd ("Suidwes Holdings"), which holds 83,3% in ACS, while Senwes holds the remaining 16,7%.

<sup>&</sup>lt;sup>9</sup> Senwes indirectly holds a 100% share in Agrifriend Equipment (Pty) Ltd ("Agrifriend Equipment") through Africum Ltd ("Africum") (10%) and Senwes Equipment (20%)

<sup>10</sup> Senwes indirectly holds a 100% share in Hinterland SA (Pty) Ltd ("Hinterland SA") through Agrinet (Pty) Ltd ("Agrinet") (84,6%) and Hinterland Holdings (Pty) Ltd (14,4%).

<sup>11</sup> Senwes indirectly holds a 82% share in NviroTek Laboratories (Pty) Ltd ("NviroTek") through Africum Ltd ("Africum").

<sup>&</sup>lt;sup>12</sup> Senwes indirectly holds a 75% share in Staalmeester Agricultural Equipement (Pty) Ltd ("Staalmeester") through Senwes Equip Holdings (Pty) Ltd.

# 6.3 Financial information of subsidiaries

Only subsidiaries with significant non-controlling interest will be disclosed. The following is the financial information of the subsidiaries with significant non-controlling interest. A full list of subsidiaries is available for inspection at the registered office of the company.

	2022 R'm	2021 R'm
Summarised non-controlling interest balances:		
Non-controlling interest of subsidiaries that are individually significant and separately disclosed	421	365
Non-controlling interest of subsidiaries that are not individually significant	-	12
Non-controlling interest relating to group equity adjustments	3	(1)
Total non-controlling interest	424	376
Summarised non-controlling interest movement:		
Individually disclosed subsidiaries		
Non-controlling interest share in profit or loss	70	74
Dividends paid to non-controlling shareholders	(12)	(12)
Non-controlling interest relating to group profit or loss adjustments	(3)	(2)
Subsidiaries not individually significant to disclose		
Non-controlling interest share in profit or loss	-	(3)
Change in ownership	(7)	(8)
Total non-controlling interest movement	48	49

During the prior period Senwes acquired a 100% interest in Suidwes Holdings (Pty) Ltd ("Suidwes"), which operates as a group of companies in the agricultural sector, with the effective date being 31 October 2020. Refer to note 6.1 for further details.

<sup>&</sup>lt;sup>2</sup> During the prior period Senwes acquired an additional 50% share interest in Hinterland Holdings (Pty) Ltd ("Hinterland"), which brought the investment to 100%, with the effective date being 1 October 2020. Refer to note 6.1 for further details.

<sup>&</sup>lt;sup>3</sup> Senwes Equip Holdings' share capital amounts to R100.

<sup>&</sup>lt;sup>4</sup> The discounted loans to Senwes Equip Holdings originated due to the nature of these loans (refer to note 7.1.2), being interest free and repayment terms will only be negotiated after five years, a portion of these loans, R17 million at inception, was classified as investments.

<sup>&</sup>lt;sup>5</sup> Senwes Agrowth (Pty) Ltd is the holding company of Tradevantage Grain (Pty) Ltd ("Tradevantage") and consists of equity and an investment of R100.

Thobo Trust holds a 26,5% interest in Senwes Agrowth (Pty) Ltd. No non-controlling interest is accounted for as the trust is ring-fenced as a special purpose vehicle and therefore consolidated. Profits are to be used for social development activities per the trust agreement.

 $<sup>^{\</sup>rm 6}$  Senwes is in the process of deregistering the business of Senwes Mauritius.

<sup>&</sup>lt;sup>7</sup> Senwes Share Incentive Scheme Trust was established as a vehicle for the equity-settled share-based payment scheme. During the year 1 824 038 shares (2020: 2 336 868 shares) vested under the LTI scheme and 381 219 shares (2020: 376 371 shares) were repurchased from the participants of the scheme.

<sup>&</sup>lt;sup>8</sup> Senwes indirectly holds a 100% share in Agri Credit Solutions (Pty) Ltd ("ACS") through Suidwes Holdings (Pty) Ltd ("Suidwes Holdings"), which holds 83,3% in ACS, while Senwes holds the remainder 16,7%.

<sup>&</sup>lt;sup>9</sup> Senwes indirectly holds a 100% share in Agrifriend Equipment (Pty) Ltd ("Agrifriend Equipment") through Africum Ltd ("Africum") (10%) and Senwes Equipment (90%).

# 6.3.1 JD Implemente (Pty) Ltd

Senwes has a 50% interest in JD Implemente (Pty) Ltd ("JDI"). JDI is accounted for as a subsidiary due to the fact that Senwes appoints the chairman of the board and where the shareholders disagree, the chairman has the casting vote. JDI's core business is the sale of mechanisation goods, spare parts and rendering of workshop services in the Eastern and Western Cape. The financial year-end is the same as Senwes' financial year-end. The registered office of the company is in Swellendam, South Africa.

The following is the summarised financial information:

The following is the summarised indirect information.	2022	2021
	R'm	R'm
Financial position		
Non-current assets	34	33
Current assets, excluding bank and cash	120	88
Cash and cash equivalents	25	13
Trade payables	(97)	(66)
Current financial liabilities, excluding trade payables	(8)	(4)
Non-current liabilities	(11)	(17)
Equity attributable to subsidiary	63	47
Attributable to:		
Equity holders of the parent	31	24
Non-controlling interest	32	23
Financial results		
Revenue	443	318
Cost of sales	(373)	(267)
Other income	5	4
Depreciation	(1)	(1)
Expenses	(44)	(37)
Finance costs	(2)	(2)
Profit before tax	28	15
Тах	(8)	(4)
Profit after tax	20	11
Non-controlling interest share in profit or loss	10	6
Dividends paid to non-controlling shareholders	(2)	-
Summarised cash flows are as follows:		
Generated from operating activities	21	16
Used in investing activities	(2)	(1)
Used in financing activities	(7)	(3)
Net increase in cash flows	12	12

# 6.3.2 Staalmeester Agricultural Equipment (Pty) Ltd

Senwes holds 100% in Senwes Equip Holdings (Pty) Ltd ("Senwes Equip Holdings"). Senwes Equip Holdings has a 75% interest in Staalmeester Agricultural Equipment (Pty) Ltd ("Staalmeester"). Staalmeester's core business is the manufacturing, importing and retailing of agri-implements. The financial year-end is the same as Senwes' financial year-end. The registered office of the company is the same as Senwes' registered office.

The following is the summarised financial information:

	2022 R'm	2021 R'm
Financial position		
Non-current assets	26	32
Current assets	37	37
Trade payables	1	(7)
Current financial liabilities, excluding trade payables	(2)	(3)
Equity attributable to subsidiary	62	59
Attributable to:		
Equity holders of the parent	46	44
Non-controlling interest	16	15
Non-controlling interest relating to group equity adjustments	(3)	(3)
Financial results		
Revenue	64	71
Cost of sales	(40)	(41)
Other income	2	1
Depreciation	(1)	(1)
Expenses	(19)	(16)
Finance costs	-	(1)
Profit before tax	6	13
Tax	(2)	(4)
Profit after tax	4	9
Non-controlling interest share in profit or loss	1	2
Summarised cash flows are as follows:		
(Used in)/generated from operating activities	(1)	10
Used in investing activities	_	-
Generated from/(used in) financing activities	1	(10)
Net increase in cash flows	-	-

# 6.3.3 KLK Landbou Ltd

Senwes has a 57,75% (2021: 57,67%) interest in KLK Landbou Ltd ("KLK"), and it is therefore accounted for as a subsidiary. KLK is a group of companies in the agricultural sector. The group's focus areas are agricultural retail, fuels and associated products, meat trading through abattoirs, various car dealerships, livestock, the processing and exporting of sheep skins and cattle hides and the trading, processing and packaging of raisins and raisin products in the Orange River area, mainly for the export market. The company has a February financial year-end. KLK is therefore consolidated two months in arrears in comparison with the financial results and financial position of the Senwes Group. Financial adjustments deemed significant are, however, made to the financial statements of the group relating to the months of March and April. The registered office of the company is in Upington, South Africa.

The following is the summarised financial information:

	2022	2021
	R'm	R'm
Financial position		
Non-current assets	383	367
Current assets, excluding bank and cash	722	607
Cash and cash equivalents	24	36
Trade payables	(305)	(301)
Current financial liabilities, excluding trade payables	(100)	(64)
Non-current liabilities	(66)	(70)
Non-controlling interest	(99)	(90)
Equity attributable to subsidiary	559	485
Attributable to:		
Equity holders of the parent	322	280
Non-controlling interest	237	205
Non-controlling interest relating to group equity adjustments	(6)	(3)
Financial results		
Revenue	2,542	2,322
Cost of sales	(2,039)	(1,812)
Other income	27	28
Depreciation	(30)	(24)
Expenses	(368)	(351)
Finance costs	(5)	(8)
Profit before tax	127	155
Tax	(38)	(47)
Non-controlling interest	(13)	(27)
Profit after tax	76	81
Non-controlling interest share in profit or loss	32	33
Non-controlling interest relating to group profit or loss adjustments	(3)	(2)
Dividends paid to non-controlling shareholders	(4)	(6)
Change in ownership	-	(12)
Summarised cash flows are as follows:		
(Used in)/generated from operating activities	(82)	72
Used in investing activities	(46)	(134)
Used in financing activities	(19)	(11)
Net decrease in cash flows	(147)	(73)

# 6.3.4 PE-BEE Agri (Pty) Ltd ("Protek")

Senwes holds a 51% share in Protek through its wholly owned subsidiary, Africum (Pty) Ltd ("Africum"). Protek's core business is the buying, repackaging, distribution and selling of pesticides and fertiliser for the household and retail market. The financial year-end is the same as Senwes' financial year-end. The registered office of the company is in Heidelberg, South Africa.

The following is the summarised financial information:

	2022 R'm	2021 R'm
Financial position	K m	KM
Non-current assets	12	5
Current assets, excluding bank and cash	69	46
Cash and cash equivalents	7	17
Trade payables	(25)	(19)
Current financial liabilities, excluding trade payables	(6)	(4)
Non-current liabilities	(4)	(1)
Equity attributable to subsidiary	53	44
Attributable to:		
Equity holders of the parent	27	22
Non-controlling interest	26	22
Non-controlling interest relating to group equity adjustments	11	11
Financial results		
Revenue	191	95
Cost of sales	(102)	(46)
Other income	1	1
Depreciation	(2)	(2)
Expenses	(56)	(29)
Profit before tax	32	19
Тах	(9)	(6)
Profit after tax	23	13
Non-controlling interest share in profit or loss	11	6
Dividends paid to non-controlling shareholders	(6)	(6)
Summarised cash flows are as follows:		
(Used in)/generated from operating activities	(7)	23
Used in investing activities	(7)	(2)
Generated from/(used in) financing activities	4	(11)
Net (decrease)/increase in cash flows	(10)	10

# 6.3.5 NviroTek Laboratories (Pty) Ltd

Senwes holds an 82% share in NviroTek Laboratories (Pty) Ltd ("NviroTek") through its wholly owned subsidiary, Africum (Pty) Ltd ("Africum"). NviroTek's core business is providing laboratory services to the agricultural market. The financial year-end is the same as Senwes' financial year-end. The registered office of the company is the same as Senwes' registered office.

The following is the summarised financial information:

	2022	2021
	R'm	R'm
Financial position		
Non-current assets	45	47
Current assets, excluding bank and cash	34	13
Cash and cash equivalents	1	3
Trade payables	(9)	(7)
Current financial liabilities, excluding trade payables	(5)	-
Non-current liabilities	-	(2)
Equity attributable to subsidiary	66	54
Attributable to:		
Equity holders of the parent	54	44
Non-controlling interest	12	10
Non-controlling interest relating to group equity adjustments	2	2
Financial results		
Revenue	73	66
Cost of sales	(13)	(11)
Other income	2	=
Depreciation	(4)	(4)
Expenses	(42)	(36)
Profit before tax	16	15
Тах	(3)	(4)
Profit after tax	13	11
Non-controlling interest share in profit or loss	2	=
Summarised cash flows are as follows:		
Generated from operating activities	17	14
Generated from/(used in) investing activities	2	(5)
Used in financing activities	(21)	(2)
Net (decrease)/increase in cash flows	(2)	7

# 7. OTHER FINANCIAL ASSETS AND LIABILITIES

# 7.1 Financial assets

# 7.1.1 Other financial assets

	GR	GROUP		PANY
	2022	2022 2021		2021
	R'm	R'm	R'm	R'm
Financial assets at fair value through other comprehensive income	4	4	-	-

At group level the financial assets include a 10,7% investment held in Oos-Transvaal Kalkverskaffers (Pty) Ltd of R4 million.

Current	-	1	-	-
Non-current	4		_	_

#### 7.1.2 Other loans receivable

	GROUP		COMPANY	
	2022	2021	2022	2021
Non-Current assets	R'm	R'm	R'm	R'm
Non-Current assets with related parties				
JD Implemente (Pty) Ltd <sup>2</sup> *	-	-	-	10
Senwes Equip Holdings (Pty) Ltd <sup>3</sup>	-	-	47	45
Total non-current assets with related parties	-	-	47	55
Non-Current assets with third parties				
Supreme Petfood (Pty) Ltd <sup>18</sup>	2	-	-	-
Total non-current assets	2	-	47	55
Current assets				
Interest-bearing loans to related parties (local companies)				
Bastion Lime (Pty) Ltd 1 *	-	4	-	4
Hinterland Holdings (Pty) Ltd <sup>4</sup> *	-	-	-	78
JD Implemente (Pty) Ltd <sup>2</sup> *	-	-	_	8
Staalmeester Agricultural Equipment (Pty) Ltd <sup>5</sup> *	_	-	_	3
Thobo Trust 6 *	_	-	_	18
Impairment provision - Thobo Trust	-	-	-	(1)
Agrifriend Equipment (Pty) Ltd <sup>7</sup> *	-	-	35	124
Agri Credit Solutions (Pty) Ltd 8 *	-	-	-	4,423
Africum (Pty) Ltd 9	-	-	5,105	201
NviroTek Laboratories (Pty) Ltd 11 *	-	-	-	3
Agrinet (Pty) Ltd 12 *	-	-	_	11
Falcon Agricultural Equipment (Pty) Ltd <sup>13</sup> *	-	-	_	9
Suidwes Investments (Pty) Ltd <sup>14</sup> *	-	-	_	509
Senwes Capital (Pty) Ltd 19	-	-	1	-
SS Siloco (Pty) Ltd 20	-	-	10	-
Total interest-bearing loans to related parties (local companies)	-	4	5,151	5,390
Interest-bearing loans to third parties				
Supreme Petfood (Pty) Ltd <sup>18</sup>	1	5	-	-
Total interest-bearing loans to third parties	1	5	-	-
Non-interest bearing loans to related parties				
Africum Agripet (Pty) Ltd <sup>10</sup> *	-	-	-	10
Total non-interest bearing loans to related parties	-	-	-	10
Non-interest bearing loans to third parties				
Kathleho Investments (Pty) Ltd <sup>15</sup>	-	4	-	-
Kimama Investments (Pty) Ltd <sup>16</sup>	-	7	-	-
Mafabatho Family Farming Enterprise (Pty) Ltd <sup>17</sup>	-	1	-	-
Total non-interest bearing loans to third parties	-	12	-	
Total current assets	1	21	5,151	5,400
Balance at the end of the year	3	21	5,198	5,455

<sup>\*</sup> These loans were settled with the proceeds of a new loan from Africum (Pty) Ltd, with effect from 25 April 2022. The terms and conditions remained unchanged in Africum (Pty) Ltd.

- <sup>1</sup> The loans to Bastion Lime (Pty) Ltd are unsecured, bear interest at prime-linked rates and are repayable in monthly instalments.
- <sup>2</sup> The loans to JD Implemente (Pty) Ltd are secured by bonds over properties in George, Bredasdorp and Swellendam as well as a cession over trade receivables and a cession over shares that are held by Tomlinson Family Trust. The loans bear interest at prime-linked rates and are repayable in various monthly instalments.
- <sup>3</sup> The two loans to Senwes Equip Holdings (Pty) Ltd are unsecured, interest-free and these loans (proportionately classified as a loan receivable and an investment in subsidiary, refer to note 6.2) are not repayable before 1 October 2023 and 1 November 2024, respectively. The parties to these loans will negotiate repayment terms before the end of the aforementioned periods. These loans were provided to Senwes Equip Holdings (Pty) Ltd for the purpose of acquiring Staalmeester Agricultural Equipment (Pty) Ltd and Falcon Agricultural Equipment (Pty) Ltd, respectively.
- <sup>4</sup> The loan to Hinterland Holdings (Pty) Ltd is unsecured, bears interest at a prime-linked rate and is repayable on demand.
- <sup>5</sup> The loan to Staalmeester Agricultural Equipment (Pty) Ltd is unsecured, bears interest at a prime linked-rate and is repayable annually. The final settlement was paid on 30 September 2021.
- <sup>6</sup> Although Thobo Trust holds a 26,5% interest in Senwes Agrowth (Pty) Ltd, no non-controlling interest is accounted for. Profits are to be used for social development activities as per the trust agreement. The trust is ring-fenced as a special purpose vehicle and therefore consolidated. The loan to Thobo Trust is unsecured, bears interest at a prime-linked rate and has no fixed repayment terms. The loan was subject to a subordination agreement.
- <sup>7</sup> The loan to Senwes Equipment (Pty) Ltd is unsecured, bears interest at a prime-linked rate and is repayable on demand. During the prior year, the loan was transferred to Agrifriend Equipment (Pty) Ltd with the same terms. Refer to note 6.1.
- <sup>8</sup> The loan to Agri Credit Solutions (Pty) Ltd is unsecured, bears interest at a prime-linked rate and is repayable on demand.
- 9 The loan to Africum (Pty) Ltd is unsecured, bears interest at a prime-linked rate and is repayable on demand.
- <sup>10</sup> The loan to Africum Agripet (Pty) Ltd is unsecured, interest-free and is repayable on demand.
- 11 The loan to NyiroTek (Pty) Ltd is unsecured, bears interest at a prime-linked rate and is repayable on demand.
- 12 The loan to Agrinet (Pty) Ltd is unsecured, bears interest at a prime-linked rate and is repayable on demand.
- 13 The loan to Falcon Agricultural Equipment (Pty) Ltd is unsecured, bears interest at a prime-linked rate and is amortised over four years.
- 14. The term loan to Suidwes Investments (Pty) Ltd is secured, bears interest at a prime-linked rate and is repayable on demand. The loan is secured by properties, debtors, inventory and investments with an estimated realisable value of R750 million.
- <sup>15</sup> The loan to Kathleho Investments (Pty) Ltd is secured by shares held, interest-free and is repayable on demand.
- <sup>16</sup> The loan to Kimama Investments (Pty) Ltd is secured by shares held, interest-free and is repayable on demand.
- <sup>17</sup> The loan to Mafabatho Family Farming Enterprise (Pty) Ltd is unsecured, interest-free and is repayable on demand.
- <sup>18</sup> The loan to Supreme Petfood (Pty) Ltd is secured by a cession of debtors and pledge of inventory, bears interest at a primed-linked rate and is repayable on demand.

- <sup>19</sup> The loan to Senwes Capital (Pty) Ltd is unsecured, bears interest at a prime-linked rate and is repayable on demand.
- <sup>20</sup> The loan to SS Siloco (Pty) Ltd is unsecured, bears interest at a prime-linked rate and is repayable on demand.

#### Impairment of loans

Loans are evaluated to identify the presence of certain triggers, e.g. future cash flows discounted at market related rates, to determine if there is a need for an impairment allowance. All financial assets are assessed for expected credit losses. Refer to note 7.1.3 for the classification of these assets. Also refer to note 11.5 and 24.1.2 for more guidance on how expected credit losses may be calculated.

### Investments in and loans to/from private companies

The register of shares and loans to/from private companies is available for inspection at the registered office of the company.

# 7.1.3 Expected credit losses

	GROUP							
		20	22			2021		
	R'm	R'm	R'm	R'm	R'm	R'm	R'm	R'm
	Stage 1	Stage 2	Stage 3	Total	Stage 1	Stage 2	Stage 3	Total
Gross other loans								
receivable	3	-	-	3	21	-	-	21
Allowance for expected								
credit losses	-	-	-	-	-	-	-	
Opening balance	-	-	-	-	-	(30)	-	(30)
Allowance reversal due								
to loans written off	1	-	-	-	-	30	-	30
Net other loans								
receivable	3	-	-	3	21	-	-	21

There were no movements between stages during the current or prior financial year. Significant changes in the gross carrying amount did not contribute to changes in the loss allowance.

	COMPANY							
		20	22					
	R'm	R'm	R'm	R'm	R'm	R'm	R'm	R'm
	Stage 1	Stage 2	Stage 3	Total	Stage 1	Stage 2	Stage 3	Total
Gross other loans								
receivable Allowance for expected	5,198	-	-	5,198	5,455	1	-	5,456
credit losses	-	-	-	-	-	(1)	-	(1)
Opening balance Allowance reversal due	-	(1)	-	(1)	-	(38)	-	(38)
to loans written off	-	1	-	1	-	35	-	35
Financial position								
improvement of								
counterparty	-	-	-	-	-	2	-	2
Net other loans								
receivable	5,198	-	-	5,198	5,455		-	5,455
Movements in stages								
during the year:								
Stage 1 to Stage 2	-	-	-	-	-	-	-	-
Stage 2 to Stage 3	-	-	-	-	-	-	-	-
Total movements	-	-	-	-	-	-	-	_

There were no movements between stages during the current financial year. Significant changes in the gross carrying amount did not contribute to changes in the loss allowance.

Refer to note 24.1.2 Credit risk, for details regarding classification of accounts into stages and events leading to transfers between stages.

# 7.1.4 Cash and short-term deposits

GR	OUP	СОМ	PANY
2022	2021	2022	2021
R'm	R'm	R'm	R'm
87	18	-	-

#### 7.2 Financial liabilities

### 7.2.1 Other loans payable

	GR	GROUP		PANY
	2022	2021	2022	2021
	R'm	R'm	R'm	R'm
Interest-bearing loans from related parties				_
Certisure Group <sup>1</sup>	-	43	-	43
Bastion Lime (Pty) Ltd <sup>2</sup>	62	39	-	39
Africum (Pty) Ltd <sup>3</sup>	-	-	26	=
Senwes Equipment (Pty) Ltd <sup>4</sup> *	-	-	-	1
Senwes Capital (Pty) Ltd 5 *	-	-	-	92
Grainovation (Pty) Ltd <sup>6</sup> *	-	-	-	64
Agribel Holdings Ltd <sup>8</sup>	3	18	-	18
Oos-Transvaal Kalkverskaffers (Pty) Ltd <sup>9</sup>	4	-	-	-
Senwes Share Incentive Scheme Trust 10 *	-	_	-	1
Staalmeester Agricultural Equipment (Pty) Ltd <sup>11</sup> *	-	-	-	5
Pelelani (Pty) Ltd <sup>12</sup> *	-	1	-	1
Total interest bearing loans from related parties	69	101	26	264
Non-interest-bearing loans from related parties				
Africum Commodities (Pty) Ltd 7 *	-	-	-	2
Total	69	101	26	266

<sup>\*</sup> These loans were settled with a new loan to Africum (Pty) Ltd, with effect from 25 April 2022.

### 7.2.2 Current interest-bearing loans

	GROUP		COMPANY	
	2022	2021	2022	2021
	R'm	R'm	R'm	R'm
Short-term loans	3,886	3,859	3,555	3,662
Commodity finance	93	52	93	52
Total	3,979	3,911	3,648	3,714

Non-cash flow movements include a R650 million decrease due to the settlement made from a non-current interest-bearing loan during the year (group and company). (2021: Non-cash flow movements include a R650 million increase due to a reclassification from non-current interest-bearing loans during the year (group and company) and a R735 million increase from the Suidwes Holdings (Pty) Ltd and Hinterland Holdings (Pty) Ltd business combinations (group) (refer to note 6.1)).

# Short-term loans

### Absa Bank Ltd:

As continuing security for Senwes' current facilities with Absa Bank Ltd ("Absa"), all rights and interest to producer debtors and their underlying security have been ceded and pledged to Absa. The Absa loan is renewable annually, and the current facilities bear interest at a sub-prime linked rate, capitalised on a monthly basis. Senwes has an Absa facility of R4 billion available, and at year end R3,5 billion had been utilised (2021: R3,01 billion).

Hinterland Holdings (Pty) Ltd has a R500 million seasonal prime lending facility available of which R325 million (2021: R181 million) has been utilised. The facility bears interest at a prime linked rate with no fixed terms of repayment and is secured by the following:

i - A limited guarantee by Senwes Limited for an amount of R100 million supported by a cession of loan account.

ii - A limited guarantee by Hinterland SA (Pty) Ltd for an amount of R500 million supported by a cession of loan account and a general notarial bond for an amount of R250 million over movable assets.

iii - A limited guarantee by Hinterland Fuels (Pty) Ltd for an amount of R12 million supported by a cession of loan account.

iv - A limited guarantee by Hinterland Securities (Pty) Ltd for an amount of R500 million supported by a first continuing coverage mortgage bond for an amount of R580 million over the properties owned by Hinterland Holdings (Pty) Ltd.

<sup>&</sup>lt;sup>1</sup> The loan from Certisure Group is unsecured, bears interest at a prime-linked rate and has no fixed repayment terms.

<sup>&</sup>lt;sup>2</sup> The loan from Bastion Lime (Pty) Ltd is unsecured, bears interest at a prime-linked rate and has no fixed repayment terms.

<sup>&</sup>lt;sup>3</sup> The loan from Africum (Pty) Ltd is unsecured, bears interest at a prime-linked rate and is repayable on demand.

<sup>&</sup>lt;sup>4</sup> The loan from Senwes Equipment (Pty) Ltd is unsecured, bears interest at a prime-linked rate and has no fixed repayment terms.

<sup>&</sup>lt;sup>5</sup> The loan from Senwes Capital (Pty) Ltd is unsecured, bears interest at a prime-linked rate and has no fixed repayment terms.

<sup>&</sup>lt;sup>6</sup> The loan from Grainovation (Pty) Ltd is unsecured, bears interest at a prime-linked rate and has no fixed repayment terms.

<sup>&</sup>lt;sup>7</sup> The loan from Africum Commodities (Pty) Ltd is unsecured, interest-free and has no fixed repayment terms.

<sup>&</sup>lt;sup>8</sup> The loan from Agribel Holdings Ltd is unsecured, bears interest at a prime-linked rate and has no fixed repayment terms.

<sup>9</sup> The loan from Oos-Transvaal Kalk Verskaffers (Pty) Ltd is unsecured, bears interest at a prime-linked rate and has no fixed repayment terms.

<sup>10</sup> The loan from Senwes Share Incentive Scheme Trust is unsecured, bears interest at a prime-linked rate and has no fixed repayment terms.

<sup>11</sup> The loan from Staalmeester Agricultural Equipment (Pty) Ltd is unsecured, bears interest at a prime-linked rate and has no fixed repayment terms.

<sup>12</sup> The loan from Pelelani (Pty) Ltd is unsecured, bears interest at a prime-linked rate and has no fixed repayment terms.

#### Nedbank Ltd:

The R650 million term loan from Nedbank, which was classified as current on 30 April 2021, was settled on 31 May 2021 with the proceeds of a new term loan ("MTL 1a") of R1,0 billion between Senwes Ltd and Nedbank. Interest is payable monthly in arrears for 71 months, with a bullet payment plus interest, in month 72. The loan is secured by a cession of first covering mortgage bonds over the Senwes silos, using a special purpose vehicle, Senwes Securities (Pty) Ltd, and bears interest at a sub-prime-linked interest rate.

Senwes Ltd entered into a new medium-term loan facility ("MTL 1b") of R465 million with Nedbank on 30 November 2021. The loan will amortise over 72 months, payable monthly in arrears, of which 35% amortising in the first 3 years and 65% amortising in the last 3 years. The loan is secured by a cession of first covering mortgage bonds over the Suidwes silos, using a special purpose vehicle, Suidwes Securities (Pty) Ltd, and bears interest at a sub-prime-linked interest rate.

R55 million of these loans has been classified as current at year end.

#### Short-term portion of KLK Landbou Ltd's interest-bearing borrowings:

Refer to note 7.2.3 for a description of the terms and conditions relating to the respective borrowings. The short-term portion amounts to R3 million (2021: R6 million).

#### Short-term portion of Agrinet (Pty) Ltd's interest-bearing borrowings:

Refer to note 7.2.3 for a description of the terms and conditions relating to the respective borrowings. The short-term portion amounts to Rnil (2021: R10 million).

#### Short-term portion of PE-BEE Agri (Pty) Ltd's interest-bearing borrowings:

Refer to note 7.2.3 for a description of the terms and conditions relating to the respective borrowings. The short-term portion amounts to R3 million (2021; Rnil).

#### Commodity finance:

The carrying value of the finance approximates the fair value of the underlying commodities. Commodities which are pledged as security are reflected in note 12. Commodity finance bears interest at a sub-prime-linked rate and is capitalised monthly.

#### 7.2.3 Non-current interest-bearing loans

	GROUP		COMPANY	
	2022	2021	2022	2021
	R'm	R'm	R'm	R'm
Interest-bearing loans	1,409	90	1,398	-

The cash flow movement is an inflow of R668 million (group) and R778 million (company). Non-cash flow items consist of a R650 million increase due to the settlement of a current interest-bearing loan during the year (group and company). (2021: The cash flow movement is an outflow of R20 million (group) and Rnil (company). Non-cash flow items consist of a R650 million decrease due to a reclassification to current interest-bearing loans during the year (group and company) and a R90 million increase from the Suidwes Holdings (Pty) Ltd business combination (group) (refer to note 6.1)).

The group has the following non-current interest-bearing loans:

#### Senwes Ltd (Nedbank)

Refer to note 7.2.2 for a description of the terms and conditions relating to the respective borrowings. The long-term portion amounts to R1 398 million

# JD Implemente (Pty) Ltd (Wesbank)

A loan of R2 million (2021: R2 million) is payable to the Tomlinson Family Trust. This loan is interest free, has no fixed repayment terms and is unsecured. The company also has a financing agreements with Wesbank to the amount of R1 million (2021: R1 million). The financing agreements bear interest at a prime-linked rate.

# KLK Landbou Ltd (Wesbank)

The instalment sales agreement from Wesbank Ltd of R8 million bears interest at a prime-linked rate, and is repayable in monthly instalments which include interest. The long-term portion of the sales agreement amounts to R5 million. The mortgage loan and instalment sales agreement from The Standard Bank of SA Ltd were settled during the current financial year (2021: A mortgage loan of R6 million and instalment sale agreements of R12 million were payable by KLK Landbou Ltd. The long-term portion of these loans amounted to R12 million).

### Agrinet (Pty) Ltd (FNB

The mortgage bond from First National Bank (FNB) was settled during the current financial year (2021: A FNB mortgage bond of R85 million is repayable by Agrinet (Pty) Ltd over a period of five years and bears interest at a sub-prime-linked rate. The long-term portion of the loan amounts to R75 million).

# PE-BEE Agri (Pty) Ltd (Scientific Chemicals)

During the current year, PE-BEE Agri (Pty) Ltd ("Protek") financed the purchase of registrations and trademarks from a supplier (Scientific Chemicals) in terms of a sales agreement which stipulates that the loan is interest free and payable in two equal instalments of R3 million during December 2022 and December 2023 (long-term portion).

### 7.2.4 Bank overdraft

	GROUP		COMPANY	
	2022	2021	2022	2021
	R'm	R'm	R'm	R'm
Bank overdraft	89	473	10	512

### Senwes Ltd

The temporary overdraft facility (R1 billion) of R350 million (utilised) was settled in full on 31 July 2021 from proceeds of a new long-term loan entered into by Senwes Ltd and Nedbank. The temporary overdraft facility bore interest at a sub-prime-linked rate and was paid on a monthly basis.

At company level, the overdraft includes a utilised facility of R10 million (2021: R162 million) from ABSA Bank. The account is presented on a net cash basis at group level as part of the group facility.

#### Agrinet (Pty) Ltd

The Agrinet (Pty) Ltd overdraft facility of R90 million was settled in full during the current year (2021: R72 million utilised). The facility bore interest at a sub-prime linked rate and was secured by inventory, margined at 60% up to maximum extendable amount of R60 million and the remainder to be secured by sound ceded debtors, margined at 55%, with an extendable amount of R30 million.

### Carpe Diem Raisins (Pty) Ltd (subsidiary of KLK Landbou Ltd)

The bank overdraft of R89 million (2021: R51 million) at First Rand Bank has a limit of R165 million (2021: R135 million), and is secured by a general notarial bond registered over movable assets, plant and equipment and inventory; cession of KLK Landbou Ltd's loan account, Carpe Diem Raisins (Pty) Ltd's debtors, a short-term insurance policy and Van der Colff Beleggings (Pty) Ltd's loan account (non-controlling shareholder). The facility bears interest at a prime linked rate.

# 7.2.5 Other financial liabilities

	GROUP		COMPANY	
	2022 2021		2022	2021
	R'm	R'm	R'm	R'm
on-current liabilities				
AgriRewards <sup>1</sup>	104	66	91	62
Total other financial liabilities	104	66	91	62

<sup>&</sup>lt;sup>1</sup> AgriRewards is a deferred bonus scheme in terms of which Senwes allocates a portion of its profits on an annual basis to customers to reward them for their loyalty during the year.

The AgriRewards scheme was launched during August 2016. The scheme is not automatic and customers have to register to participate. For the 2022 financial year all grain deliveries at Senwes silos, grain procurement, interest-bearing transactions with Agri Credit Solutions and new whole goods sales at Senwes Equipment qualified for the scheme.

During April 2022 the board approved a reward of R50/tonne (2021: R50/tonne) for grain deliveries, R5/tonne (2021: R5/tonne) for grain procurement, 0,35% of interest-bearing transactions (2021: 0,35%) and 3% of turnover on new whole goods at Senwes Equipment (2021: 3%). The allocation is discounted to a present value using a ROE-linked rate.

The rewards are payable as follow:

GROUP						
Financial year awarded	Present value of award R'm	Payment date				
2017	4	30 April 2033				
2018	11	30 April 2034				
2019	6	30 April 2035				
2020	19	30 April 2036				
2021	26	30 April 2037				
2022	38	30 April 2038				
	104					

# 7.3 Contract liabilities

GROUP		СОМ	COMPANY	
2022	2021	2022	2021	
R'm	R'm	R'm	R'm	
3	10	2	10	
17	20	17	20	
20	30	19	30	

Contract liabilities include advances received to deliver storage and handling of grain. All the contract liabilities are short-term in nature. These liabilities will subsequently realise to grain storage income and grain handling income respectively under services rendered. The typical timing of payment corresponds with the delivery of grain and differs from the performance obligation of delivering storage and handling of grain. The contract liability decrease from the prior year is therefore due to less early deliveries of grain compared to the prior year. The revenue recognised in profit or loss that was included in the opening balance of the contract liability amounts to R30 million (2021: R9 million).

# 7.4 Deferred government grants

### Group: KLK Landbou Ltd

Government grants have been received for the purchase of certain items of plant and equipment. There are no unfulfilled conditions or contingencies attached to these grants. Deferred government grants are recognised according to the useful life of the assets to which they relate.

	GRO	DUP
	2022	2021
	R'm	R'm
Balance at the beginning of the year	15	11
Received during the year	-	7
Realised in profit or loss	(3)	(3)
Total	12	15
Current	2	3
Non-current	10	12

Reimagine Agriculture

### 8. INVESTMENTS IN JOINT VENTURES AND ASSOCIATES

All joint ventures and associates are accounted for by applying the equity method. During the year the group had the following investments in joint ventures and associates:

#### **Joint Ventures**

#### SENWK Group

The group had a 50% interest in SENWK (Pty) Ltd ("SENWK") until 1 May 2021 when the group obtained an additional 50% in SENWK (refer to note 6.1). The investment was therefore reclassified to an investment in subsidiary (refer to note 6.2). The core business activities are insurance broking and administrative services. The financial year-end is the same as the Senwes Group financial year-end. The registered office of the company is the same as Senwes' registered office.

### Bastion Lime (Pty) Ltd (Group)

The group has a 50% interest in Bastion Lime (Pty) Ltd Group ("Bastion"). The company's main business objective is the mining and distribution of agricultural lime. The financial year-end is the same as the Senwes Group financial year-end. The registered office of the company is the same as Senwes' registered office.

#### Molemi Sele Management (Pty) Ltd

The group has a 35,7% interest in Molemi Sele Management (Pty) Ltd. Molemi Sele Management (Pty) Ltd is the owner of a cell within Guardrisk Life. The arrangement enables Guardrisk, a registered licensed cell captive insurer, to provide long-term insurance and to offer third party insurance policies to customers of the shareholders. The financial year-end is the same as the Senwes Group financial year-end. The registered office of the company is the same as Senwes' registered office.

### Silocerts (Pty) Ltd

The group has a 50% interest in Silocerts (Pty) Ltd ("ESC"). ESC deals with the electronic issuing and trading of silo certificates. The financial year-end is the same as the Senwes Group financial year-end. The principal place of business of ESC is in Johannesburg, Gauteng.

#### Associates

#### RealFin Collective Investment Scheme

A hedge fund was established on a 50%:50% basis with Absa Bank. Both parties contributed R25 million to the hedge fund upon the establishment of the fund. The plan is to grow the fund with external investors. In this partnership Absa Bank is responsible for the CAT IIA license and also provides access to potential investors. Senwes is responsible for research and trading advice as well as generating returns on the investment. Both parties are responsible for governance and risk management. The fund's principal place of business is South Africa.

#### Botselo Mills (Pty) Ltd

The group has a 34,9% share in Botselo Mills (Pty) Ltd ("Botselo Mills"). Botselo Mills deals with the production of a wide range of maize products as well as production of value added products. The financial year-end is the same as the Senwes Group financial year-end. The principal place of business of Botselo Mills is in Delareyville, North West.

#### The following is the consolidated summarised financial information of joint ventures and associates:

			2022	2021
			R'm	R'm
Statement of financial position:				
Non-current assets			334	311
Current assets, excluding cash and cash equivalents			250	330
Cash and cash equivalents			125	166
Trade payables			(161)	(218)
Provisions			(6)	(8)
Other current financial liabilities			(2)	(1)
Non-current liabilities			(108)	(124)
Non-controlling interest			(17)	(14)
Equity			415	442
Proportion of the group's ownership in joint venture equity			63	80
Proportion of the group's ownership in associate equity			103	101
Proportion of other investor's ownership in joint venture and associate equity			249	261
The total revenue and profit of joint ventures and associates are as follows:				
Revenue			1,167	2,082
Cost of sales			(835)	(1,590)
Operating expenses, excluding depreciation, amortisation and impairment loss			(262)	(425)
Depreciation and amortisation			(24)	(33)
Other income			41	37
Investment income			1	15
Finance costs			(16)	(23)
Profit before tax			72	63
Tax			(16)	(15)
Profit after tax			56	48
Group's share of profit from joint ventures *			21	19
Group's share of profit/(loss) from associates *			4	(5)
Other investor's share of profit from joint ventures and associates			31	34
Dividends received from joint venture			(2)	(3)
Summarised cash flows of joint ventures and associates are as follows:				
Generated from operating activities			63	272
Used in investing activities			(9)	(17)
Used in financing activities			(22)	(244)
Net increase in cash flows			32	11
	GROUP	_	COMPA	
	2022	2021	2022	2021
<b>-</b>	R'm	R'm	R'm	R'm
Total carrying amount of joint ventures and associates	110	149	31	34

# 9. LOANS AND OTHER RECEIVABLES

Represent debtors for financing of mortgage loans (note 9.1) granted over varying terms of up to 120 months. The underlying asset serves as security for the loans/agreements. Interest rates are market-related and can be variable or fixed, depending on the specific agreement.

	GROU		OUP	СОМ	PANY
		2022	2021	2022	2021
	Notes	R'm	R'm	R'm	R'm
Gross investment in mortgage loans		2,195	2,264	16	28
Less: Unearned finance income		(565)	(548)	-	-
Carrying amount		1,630	1,716	16	28
Less: Current portion	11	(330)	(337)	(15)	(25)
Total loans and other receivables before allowance for expected credit losses		1,300	1,379	1	3
Allowance for expected credit losses	9.1.4	-	(3)	-	(2)
Total loans and other receivables	9.1	1,300	1,376	1	1

# 9.1 Mortgage loans

		GROUP		COMPANY	
		2022	2021	2022	2021
	Note	R'm	R'm	R'm	R'm
Within one year		330	338	15	26
After one year but not more than five years		951	971	1	2
More than five years		349	407	-	-
Carrying amount		1,630	1,716	16	28
Less: Current portion		(330)	(337)	(15)	(25)
Total mortgage loans before allowance for expected credit losses		1,300	1,379	1	3
Allowance for expected credit losses	9.1.4	-	(3)	-	(2)
Total		1,300	1,376	1	1

### 9.1.1 Terms and conditions

Mortgage loans are repayable over 2 to 10 years, secured mainly by first bonds over property. The interest rates are market-related, depending on the specific agreement.

# 9.1.2 Allowance for impairment

The calculation method of the allowance for impairment of the loans receivable must be read in conjunction with note 11. Refer to note 11.5 since the allowance for impairments forms part of the portfolio impairment allowance.

# 9.1.3 Fair value

As indicated in note 9.1.2, the method of impairment allowance is disclosed in note 11 and the long-term loans receivable need to be read in conjunction with note 11. The amortised cost of the long-term loans are reflected in note 9.1, 2022: R1,3 billion (2021: R1,4 billion), and approximates the fair value of these loans.

# 9.1.4 Expected credit losses

	GROUP							
		2022 2021						
	R'm	R'm	R'm	R'm	R'm	R'm	R'm	R'm
	Stage 1	Stage 2	Stage 3	Total	Stage 1	Stage 2	Stage 3	Total
Gross mortgage loans	778	805	47	1,630	750	929	37	1,716
Allowance for expected								
credit losses	-	-	-	-	(1)	-	(2)	(3)
Opening balance	(1)	-	(2)	(3)	-	(1)	(12)	(13)
New assets originated or								
purchased	-	-	-	-	(1)	-	-	(1)
Payments and assets						_		
derecognised	-	-	-	-	-	1	15	16
Transfer to stage 1	-	-	-	-	-	-	-	-
Transfer to stage 2	-	-	-	-	-	-	- (7)	- ( <del>-</del> )
Transfer to stage 3		-	-		-	_	(7)	(7)
Amount written off	1	-	2	3	-	_	2	2
Effect of changes in								
assumptions		-		- 4 / - 2	- 7/0	-	-	- 4 747
Net mortgage loans	778	805	47	1,630	749	929	35	1,713
Movements in stages								
during the year:					(07)	07		
Stage 1 to Stage 2	-	-		-	(27)	27	<del>-</del>	=
Stage 1 to Stage 3	(19)	-	19	-	(24)	-	24	-
Stage 2 to stage 1	-	-	-	-	9	(9)	-	-
Stage 2 to stage 3	-	-		-	-	(1)	1	
Total Movements	(19)	-	19	-	(42)	17	25	

	COMPANY							
	2022					20	21	
	R'm	R'm	R'm	R'm	R'm	R'm	R'm	R'm
	Stage 1	Stage 2	Stage 3	Total	Stage 1	Stage 2	Stage 3	Total
Gross mortgage loans	-	-	16	16	-	-	28	28
Allowance for expected								
credit losses	-	-	-	-	-	-	(2)	(2)
Opening balance	-	-	(2)	(2)	-	(1)	(12)	(13)
New assets originated or								
purchased	-	-	-	-	-	-	-	-
Payments and assets								
derecognised	-	-	-	-	-	1	10	11
Transfer to stage 1	-	-	-	-	-	-	-	-
Transfer to stage 2	-	-	-	-	-	-	-	-
Transfer to stage 3	-	-	-	- 2	-	-	-	-
Amount written off	-	-	2	2	-	-	-	-
Effect of changes in		_	_	_				
assumptions			16	16	-		26	26
Net mortgage loans	_		10	10			20	20
Movements in stages								
during the year:								
- '								
Stage 1 to Stage 2	-	-	-	-	(0.1)	-	24	_
Stage 1 to Stage 3	-	-	-	-	(24)	-	24	-
Stage 2 to stage 1	-	-	-	-	_	- (1)	- 1	-
Stage 2 to stage 3	-	-	-	-	(24)	(1)	25	
Total Movements	-	-	-		(24)	(1)	25	

Refer to note 24.1.2 Credit risk, for details regarding classification of accounts into stages and events leading to transfers between stages.

# 10. INVENTORY

		GR	OUP	COMPANY	
		2022	2021	2022	2021
	Notes	R'm	R'm	R'm	R'm
Merchandise and processed goods	10.1, 10.2	1,273	1,386	-	=
Consumables		49	47	33	37
Goods in transit		32	20	-	=
Grain commodities	10.3, 10.4	175	116	175	116
Other commodities	10.6	412	277	-	-
Balance at the end of the year	10.4, 10.5	1,941	1,846	208	153

- 10.1 Included in merchandise is floor plan inventory of R146 million (2021: R258 million), which serves as security in terms of an agreement with the relevant supplier of farming equipment.
- 10.2 The merchandise inventory in group of R1 273 million (2021: R1 386 million) include adjustments to net realisable value and provisions for obsolete stock to the value of R131 million (2021: R123 million).
- 10.3 Grain commodities represent grain purchased from producers. The price of such inventory is hedged on the South African Futures Exchange (Safex). Variance margins are also set off against these items. Consequently the carrying value is equal to the fair value thereof.
- 10.4 Grain inventory has been pledged as security for commodity finance granted by financiers to the value of R92 million (2021: R45 million). A portion of KLK Landbou Ltd's inventory balance has been pledged as security for bonds and finance granted by financiers, to the value of R165 million (2021: R135 million). Hinterland Holdings Group's inventory to the value of R307 million was pledged as security for the facilities of R500 million of the group. At year end, R325 million of the facility had been utilised.
- 10.5 Inventory in the group is valued using the following methods:
  - Weighted average cost price
  - Purchase price
  - Contract price for grain commodities, thereafter at fair value Inventory is valued at the lower of cost or net realisable value.
- 10.6 Other commodities consist of raisins and fuel inventory.

#### 11. TRADE AND OTHER RECEIVABLES

		GROUP		COM	PANY
		2022	2021	2022	2021
	Notes	R'm	R'm	R'm	R'm
Trade receivables		3,461	3,015	13	19
Production accounts	11.1	2,875	2,561	7	15
Current accounts	11.2	586	454	6	4
Current portion of loans and other receivables	9.1	330	337	15	25
Grain debtors	11.3	147	156	147	156
Sundry receivables	11.4	614	828	459	398
Less: Allowance for expected credit losses	11.5	(151)	(132)	(20)	(28)
Balance at the end of the year		4,401	4,204	614	570

11.1 Production accounts mainly include the extension of credit to producers on a seasonal basis for purposes of procuring inputs and/or mechanisation purchases from or via Senwes. These accounts bear interest at market-related rates.

These accounts consist of the following:

Summer production credit due 31 August
Winter production credit due 31 January
Animal production credit due 31 August

11.2 Current accounts consist of 30-day monthly accounts, silo cost accounts and other accounts for specific products.

These accounts bear interest at the following rates:

Monthly account: Interest-free for first 30 days after statement, thereafter classified as arrears.

Silo cost account: Interest-free period that varies from season to season (determined before every season), thereafter

classified as arrears.

Deferred payment arrangement: Interest-free period that varies according to various transactions and products, thereafter classified as

arrears

Interest on arrear accounts is levied at guideline rates as determined by the National Credit Act.

11.3 Grain debtors represent agricultural produce sold to third parties, storage and handling income. An allowance for impairment of R3,1 million (2021: R5,5 million) is included in the group balances. No agency grain debtors were encumbered at year-end (2021: Rnil).

The terms of these debtors are as follows:

Agency agreement

Receivable within 7 days after delivery, after which interest is charged at a prime-linked rate.

Ex silo financing

Interest at a prime-linked rate from date of invoice and receivable 30 days from date of statement.

Ex silo non-financing

Receivable within 48 hours, thereafter interest at a prime-linked rate.

11.4 Sundry receivables consist of accounts for corporate and statutory services as well as deposits held for trading purposes (Safex) of R403 million.

11.5 The objective of the impairment requirements is to recognise expected credit losses in respect of financial assets – whether assessed on an individual or collective basis – considering all reasonable and supportive information, including that which is forward-looking.

The basis for impairment of a financial asset is dependent on whether the credit risk of the financial asset has increased significantly since initial recognition. Indicators of a significant increase in the credit risk since initial recognition include:

- \* Non-compliance with arrangements or agreements.
- \* Insolvencies or near-insolvencies.
- \* Apparent financial problems or poor key financial ratios.
- \* Other indicators such as drought or low commodity prices which will affect customer ability to settle outstanding debt.
- A debtor's credit risk is considered to have significantly increased if the account is in arrears. This will be reflected by a default in payment on the
  account.

The client is automatically in default if:

- $\mbox{\ensuremath{^{\bullet}}}$  The client fails to effect any payment on the payment day.
- \* The client fails to fulfil any other obligation in terms of the agreement properly and timeously.
- \* The client alienates or encumbers any assets over which a notarial bond is registered in favour of Senwes, or any other securities in favour of Senwes.
- \* The client passes away.
- \* The client applies the production credit for a purpose other than for which it was granted.
- \* The controlling equity in the client (where the client is a juristic person) or the majority of trustees of a trust change without the prior approval of Senwes.
- Any judgement against the client is not satisfied within 7 days or is not set aside within a reasonable time.
- \* The client commits any act of insolvency.
- \* The client is placed under provisional sequestration, liquidation or business rescue, or if any application therefore is delivered and the applicant's claim is not fully settled within seven days after issue thereof.

For trade and other receivables, other than mortgage loans, as stated in note 9, the simplified approach in accordance with IFRS 9 Financial instruments is applied.

Impairment is determined on the following basis for trade and other receivables and loans below:

\* Production accounts

Payment period of these accounts is 12 months.

\* Deferred payment

Payment period varies but must be settled within 12 months.

\* Term loans

Represent debtors for financing of mortgage loans granted over varying terms of up to 120 months.

An allowance for impairment is made on the total net exposure over the lifetime of the loan in respect of term loans that are assessed for impairment individually or term loans owing by legal clients.

In addition, interest income recognition reflects the impairment in respect of debts owing by legal clients whose debts are viewed as credit-impaired financial assets.

The impairment allowance in respect of term loans falling within the portfolio impairment, reflect the lifetime expected credit losses.

Reimagine Agricutture

The amount of the respective allowance for impairment losses is determined using the following formula:

Production credit and deferred payment arrangements (with no indicator of default):

Impairment = Total book x PD (consolidation default %) x Loss Given Default (LGD).

#### Term loans

Impairment = Total book x probability of default (PD = Arrears, consolidation default % + loss default % + future loss default %) x Loss Given Default (LGD).

The relevant inputs for the respective categories of instruments are:

**Individual impairment assessment and specifically impaired (legal clients):** The inputs are determined for each debtor and reflect the actual risk (LGD) for possible bad debt determined by the legal department, taking into account all securities and the client's balance sheet. The factors that influence management's estimates and judgement include whether customers that have been handed over to the legal department for collection are specifically provided for, based on the exposure and the estimation of the quality and expected realisation of securities held for the specific customers.

Portfolio impairment (non-legal clients) – The group impairment % is calculated as follows: Impairment = Total book x PD (arrears default % + loss default % + future loss default %) x LGD. The factors that influence management's estimates and judgement for losses expected in the 12-month period include:

- Crop estimates and yields specific to the customers' region;
- The number of hectares planted;
- The expected realisation price, which is the Safex price adjusted by grade differences and transport differentials and which is determined by customer region;
- The input costs specific to the customers' region;
- The quality and expected realisation of securities held for customers; and
- Number of droughts expected in the next 10 years.

There were write-offs of R13,3 million for trade and other receivables during the year (2021: Rnil). These amounts were written off subject to enforcement activity.

The impairment allowance on trade and other receivables is R151 million (2021: R132 million), the details of which are as follows:

	GROUP		COMPANY	
	2022	2021	2022	2021
	R'm	R'm	R'm	R'm
Specific impairment	(21)	(29)	(15)	(22)
Balance at the beginning of the year	(29)	(19)	(22)	(13)
Decrease/(increase) in allowance during the year	6	(8)	5	(4)
Transfer between portfolio and specific impairment	2	(2)	2	(5)
Portfolio impairment	(130)	(103)	(5)	(6)
Balance at the beginning of the year	(103)	(85)	(6)	(85)
Transfer between portfolio and specific impairment	(2)	2	(2)	5
(Increase)/decrease in allowance during the year	(25)	(20)	3	74
Total allowance for impairment	(151)	(132)	(20)	(28)

Expected credit loss movement analysis:

	GROUP								
		20	)22			2021			
	R'm	R'm	R'm	R'm	R'm	R'm	R'm	R'm	
	Stage 1	Stage 2	Stage 3	Total	Stage 1	Stage 2	Stage 3	Total	
Allowance for expected									
credit losses	(62)	(54)	(35)	(151)	(48)	(54)	(30)	(132)	
Opening balance	(48)	(54)	(30)	(132)	(36)	(49)	(19)	(104)	
New assets originated or									
purchased	(23)	-	(4)	(27)	(92)	(112)	-	(204)	
Payments and assets									
derecognised	3	-	12	15	82	124	7	213	
Transfer to stage 1	-	-	-	-	8	(45)	(32)	(69)	
Transfer to stage 2	-	-	-	-	(13)	50	-	37	
Transfer to stage 3	9	-	(9)	-	-	-	-	-	
Amount written off	-	-	-	-	-	-	-	-	
Effect of modifications	(3)	-	-	(3)	-	(5)	(4)	(9)	
Effect of changes in									
assumptions	-	-	(4)	(4)	3	(17)	18	4	

	COMPANY							
		20	22		2021			
	R'm	R'm	R'm	R'm	R'm	R'm	R'm	R'm
	Stage 1	Stage 2	Stage 3	Total	Stage 1	Stage 2	Stage 3	Total
Allowance for expected								
credit losses	(4)	-	(16)	(20)	(4)	-	(24)	(28)
Opening balance	(4)	-	(24)	(28)	(36)	(49)	(13)	(98)
New assets originated or								
purchased	-	-	-	-	-	-	-	-
Payments and assets								
derecognised	3	-	12	15	32	49	4	85
Transfer to stage 1	-	-	-	-	-	-	(23)	(23)
Transfer to stage 2	-	-	-	-	-	-	-	-
Transfer to stage 3	-	-	-	-	-	-	-	-
Amount written off	-	-	-	-	-	_	-	-
Effect of modifications	(3)	-	-	(3)	-	_	-	-
Effect of changes in								
assumptions	-	-	(4)	(4)	-	-	8	8

11.6 Trade and other receivables can be summarised as follows:

	GROUP					
		2022			2021	
		Debt in			Debt in	
	Current	arrears	Total	Current	arrears	Total
	R'm	R'm	R'm	R'm	R'm	R'm
Trade receivables	3,421	40	3,461	2,957	58	3,015
Production accounts	2,853	22	2,875	2,526	35	2,561
Current accounts	568	18	586	431	23	454
Current portion of loans and other receivables	296	34	330	291	46	337
Grain debtors	147	-	147	156	-	156
Sundry receivables	614	-	614	828	-	828
Less: allowance for impairment	(152)	1	(151)	(111)	(21)	(132)
Total trade and other receivables	4,326	75	4,401	4,121	83	4,204

- 11.6.1 Current receivables are accounts within current credit terms.
- 11.6.2 Debt in arrears is accounts outside current credit terms.
- 11.6.3 The allowance relating to debt in arrears is a specific allowance based on debtors handed over to the legal department.
- 11.7 As security for Senwes' short-term facilities with Absa Bank, all rights and interests in producer debtors and their underlying securities have been ceded and pledged to Absa Bank. The value of security ceded amounts to R4,2 billion (2021: R3,6 billion) as at year-end.
- 11.8 The carrying value read with the portfolio allowance approximates the fair value of trade and other receivables.

# 12. INVENTORY HELD TO SATISFY FIRM SALES

	GRO	DUP	COMPANY	
	2022	2021	2022	2021
	R'm	R'm	R'm	R'm
Inventory held to satisfy firm sales	47	10	47	10

Inventory held to satisfy firm sales represents inventory purchased to satisfy firm sales to the off-taker in respect of agricultural produce, which is payable by third parties on delivery of such agricultural produce to them. The price of such inventory is hedged on the South African Futures Exchange (Safex). Variations are also set off against these items. Inventory is measured at fair value, which is linked to the Safex price.

Reimagine Agricutture

# 13. DISCONTINUED OPERATIONS

#### 13.1 Discontinued operations: 2022

# Suidwes IT Solutions 2 (Pty) Ltd ("SWITO 2")

Senwes as the legal and beneficial owner of its IT-division within Senwes Ltd, disposed of its business to a separate legal entity, SWITO 2, during the current financial year with effective date of 1 November 2021. SWITO 2 is fully owned by Africum (Pty) Ltd (a fully owned indirect subsidiary of Senwes Ltd). The operations of the IT-division within Senwes Ltd is therefore disclosed as discontinued for the current financial year and comparative period. Refer to note 6.1 for further details.

	COM	1PANY
	2022	2021
	R'm	R'm
Services rendered	14	8
Revenue	14	8
Cost of sales	-	-
Gross profit	14	8
Distribution, sales and administrative expenses	(10)	(8)
Profit before tax from operations	4	-
Tax	-	-
Profit after tax	4	-
Summarised cash flows are as follows:		
Generated from operating activities	4	-
Used in investing activities	-	-
Used in financing activities	(4)	-
Net increase in cash flows	-	-

#### Senwes Seed (division)

Senwes as the legal and beneficial owner of its seed division within Senwes Ltd, offering seed processing services, is in the final negotiation phase for the terms in concluding a sale of the Senwes Seed operations to a third party. A resolution was adopted by the Senwes board of directors resolving that the CEO and CFO are duly authorised to sign and conclude the sale agreement of the operations. The expected effective date of the transaction is 1 November 2022. The operations of the seed division within Senwes Ltd are therefore disclosed as discontinued for the current financial year and comparative period.

	GROUP and	COMPANY
	2022	2021
	R'm	R'm
Services rendered	19	20
Revenue	19	20
Cost of sales	(2)	(2)
Gross profit	17	18
Distribution, sales and administrative expenses	(15)	(19)
Profit/(loss) before tax from operations	2	(1)
Tax	-	-
Profit/(loss) after tax	2	(1)
Summarised cash flows are as follows:		
Generated from operating activities	1	6
Used in investing activities	(1)	(6)
(Used in)/generated from financing activities	-	-
Net increase in cash flows	-	-
The major asset class of the division classified as held for sale as at 30 April are as follows:		
·		
Assets		
Property, plant and equipment	19	-
Total non-current assets held for sale	19	-

### 13.2 Discontinued operations: 2021

### Agri Credit Solutions (Pty) Ltd ("ACS")

Senwes as the legal and beneficial owner of its credit division within Senwes Ltd, offering credit and finance solutions to its customers, disposed of its business to a separate legal entity (Agri Credit Solutions (Pty) Ltd, formerly Suidwes Landbou (Pty) Ltd) with effective date of 1 December 2020. ACS is fully owned by Senwes through Suidwes Holdings (Pty) Ltd (a fully owned subsidiary of Senwes Ltd) (83,3%) and a shareholding by Senwes itself of 16,7%. The operations of the credit division within Senwes Ltd are therefore disclosed as discontinued for the current financial year and comparative period. Refer to note 6.1 for further details.

	COMP	'ANY
	2022	2021
	R'm	R'm
Finance income	-	155
Revenue	-	155
Cost of generating finance income	-	(91)
Gross profit	-	64
Distribution, sales and administrative expenses	-	(17)
Profit before tax from operations	-	47
Тах	-	(13)
Profit after tax	-	34
Summarised cash flows are as follows:		
Generated from/(utilised by) operating activities	-	665
Used in investing activities	-	=
(Used in)/generated from financing activities	-	(665)
Net increase in cash flows	-	-

### 14. ISSUED CAPITAL

	GRO	OUP	COM	PANY
	2022	2021	2022	2021
	R'm	R'm	R'm	R'm
Authorised:				
581 116 758 (2022 and 2021) ordinary shares of 0,516 cents each	3	3	3	3
Issued:				
180 789 308 (2022 and 2021) ordinary shares of 0,516 cents each	1	1	1	1

	GRO	DUP	COMPANY	
Reconciliation of issued shares:	2022	2021	2022	2021
	Number of shares		Number of shares	
Shares issued *	180,789,308	180,789,308	180,789,308	180,789,308
Treasury shares purchased **	(17,841,428)	(14,257,310)	-	-
Treasury shares vested ***	7,302,061	5,493,372	-	-
Total shares in issue	170,249,941	172,025,370	180,789,308	180,789,308

<sup>\*</sup> During the year under review, no shares were issued or repurchased. (2021: Senwes issued, and repurchased 4 948 812 treasury shares from Senwes Capital (Pty) Ltd which were subsequently cancelled as part of the Suidwes Holdings (Pty) Ltd transaction.)

The Senwes Share Incentive Scheme Trust purchased 2 564 144 shares (2021: 957 406 shares) from Senwes Capital and 246 723 shares (2021: 381 219 shares) were repurchased from the participants of the scheme. The Senwes Share Incentive Scheme Trust held 6 588 146 shares (2021: 5 585 968 shares) as at 30 April 2022.

### 15. RESERVES

# 15.1 Share premium

	GRO	DUP	COM	PANY
	2022	2021	2022	2021
	R'm	R'm	R'm	R'm
Balance at the end of the year	67	67	67	67

### 15.2 Treasury shares

Balance at the beginning of the year Treasury shares vested * Net treasury shares (purchased)/sold **  (78) (79) (79) (79) (70) (70) (70) (70) (70) (70) (70) (70		GR	OUP
Balance at the beginning of the year Treasury shares vested * Net treasury shares (purchased)/sold **  (98) (1 21 (52)		2022	2021
Treasury shares vested * 21 Net treasury shares (purchased)/sold ** (52)		R'm	R'm
Net treasury shares (purchased)/sold ** (52)	Balance at the beginning of the year	(98)	(124)
, , ,	Treasury shares vested *	21	18
Balance at the end of the year (129)	Net treasury shares (purchased)/sold **	(52)	8
	Balance at the end of the year	(129)	(98)

<sup>\*</sup> During the year 1808 689 shares (2021: 1824 038 shares) vested from Senwes Share Incentive Scheme Trust to the qualifying members of the LTI scheme.

# 15.3 Other reserves

	GRO	OUP	COM	PANY
	2022	2021	2022	2021
	R'm	R'm	R'm	R'm
Balance at the end of the year	(9)	6	(14)	-

This reserve represents fair value changes on financial assets at fair value through other comprehensive income as indicated in note 7.1.1, the fair value movement on the investment held by Molemi Sele and the cash flow hedge movement of a highly probable forecasted transaction.

# 15.4 Change in ownership

	GRO	DUP
	2022	2021
	R'm	R'm
Balance at the beginning of the year	(13)	(28)
Change in ownership of subsidiaries *	(4)	(13)
Recycling of reserves **	-	28
Balance at the end of the year	(17)	(13)

<sup>\*</sup> Relates to Agrinet (Pty) Ltd's repurchase of its own shares during the year for R10 million (2021: refer to the transactions described in note 6.1).

Reimagine Agricutture

<sup>\*\*</sup> Senwes Capital (Pty) Ltd ("Senwes Capital"), a subsidiary of Senwes Ltd, repurchased 3 337 395 of the company's shares during the year under review (2021: Senwes Capital repurchased 4 345 287 shares). Senwes Capital also sold 2 564 144 shares (2021: 5 906 218 shares) during the year. This included sales to the Senwes Share Incentive Scheme Trust of 2 564 144 shares (2021: 957 406 shares) and 4 948 812 shares sold relating to the Suidwes Holdings (Pty) Ltd business transaction in the prior year. Senwes Capital therefore held 3 951 221 shares (2021: 3 177 970 shares) in Senwes Ltd as at 30 April 2022.

 $<sup>^{***}</sup>$  During the year 1808 689 shares (2021: 1824 038 shares) vested under the LTI-scheme.

<sup>\*\*</sup> Refer to note 14 for a description of the treasury shares purchased and sold during the current financial year. Net treasury shares sold include a non-cash flow component of R3 million relating to disposal of shares by Senwes Capital (Pty) Ltd to the Senwes Share Incentive Scheme Trust and the LTI share vesting of tranche 5 of R21 million. (2021: Included a non-cash flow component of R64 million relating to disposal of shares by Senwes Capital (Pty) Ltd to Senwes Ltd and the LTI share vesting of tranche 4 of R22 million.)

<sup>\*\*</sup> Relates to a change in ownership reserve which originated within the Hinterland Holdings Group while accounted for as a joint venture. During the prior year, the Hinterland Group became a fully owned subsidiary (refer to note 6.1) and was consolidated in the Senwes Group. As a result, the reserve was transferred from equity reserves to retained earnings.

### 16. EMPLOYEE BENEFITS

### 16.1 Short-term incentive bonuses

	GR	OUP	COMPANY	
	2022	2021	2022	2021
	R'm	R'm	R'm	R'm
Balance at the beginning of the year	126	24	68	23
Increase in provision during the year	143	126	88	68
Over-provision previous year	(2)	(1)	(1)	-
Utilised during the year	(124)	(23)	(67)	(23)
Balance at the end of the year	143	126	88	68

The group has a short-term incentive scheme for employees and an equity-settled share-based payment scheme for senior management. It is aligned with the objectives and remuneration philosophy of the group in that a portion of the remuneration is subject to risk. Provisions are created in accordance with the rules of the schemes

The short-term incentive scheme is paid each year to qualifying employees. The calculation is based on the performance of the group, the division/entity in which the employee is employed as well as an individual evaluation of the performance of the employee.

#### 16.2 Long-term incentive scheme

Senwes grants shares to its senior management. These shares are acquired and held in a trust for the last three years of the vesting period. The scheme is a forfeitable share award scheme, where shares are forfeited if future service and performance conditions are not met.

The fair value of the shares granted are determined by using the market value of the shares on grant date adjusted with the present value of dividends not entitled to. The grant date is the date on which the entity and the participant agree to a share-based payment arrangement.

The total group expense recognised for the year amounts to R18 million (2021: R7 million). The accumulated group equity-settled reserve amounts to R37 million (2021: R36 million). Refer to the table below for more details:

	GR	GROUP		COMPANY	
	2022	2021	2022	2021	
	R'm	R'm	R'm	R'm	
Opening balance	36	47	36	47	
Vested during the year	(17)	(18)	(17)	(17)	
Expense (group and company) and contribution recognised (company)	18	7	18	6	
Initial shares granted	14	5	14	5	
Increase in shares granted/new participants	5	6	5	5	
Under/(over)-provision previous year	1	(2)	1	(2)	
Forfeited during the year	(2)	(2)	(2)	(2)	
Equity-settled share-based payment reserve	37	36	37	36	

Tranche	Number of shares per tranche granted	Fair value price per on grant date		Vesting date
6	1,849,482	R	8.05	30 June 2022
7	1,963,189	R	11.05	30 June 2023
8	2,810,867	R	11.65	30 June 2024
Total	6,623,538			

The first five tranches vested on 30 June 2017, 2018, 2019, 2020 and 2021. The performance conditions were not fully met relating to vested tranches. Respectively, 30%, 51%, 90%, 100% and 100% of these shares vested for employees still in service on date of vesting.

The next vesting took place on 30 June 2022, subject to performance and other conditions being met.

# 17. TRADE AND OTHER PAYABLES

	GR	OUP	COMPANY	
	2022	2021	2022	2021
	R'm	R'm	R'm	R'm
Trade payables	869	1,408	123	437
Members' funds	11	11	-	-
Audit fees	9	7	8	7
PAYE	9	10	4	3
Sundry payables	191	366	166	143
Leave and thirteenth cheque accrual	51	53	19	21
Total trade and other payables	1,140	1,855	320	611

Terms and conditions in respect of trade and other payables:

<sup>\*</sup> Trade payables are payable on different terms from 30 days after date of statement and are not interest-bearing.

<sup>\*</sup> Sundry amounts payable have varying short-term payment dates.

<sup>\*</sup> Leave and thirteenth cheques payable are accrued on a monthly basis.

<sup>\*</sup> Trade and other payables at amortised cost approximate the fair value.

#### **INCOME TAX** 18.

### 18.1 Tax expense

	GROUP		COMPANY	
	2022	2021	2022	2021
	R'm	R'm	R'm	R'm
SA normal tax – current year	174	166	26	=
Decrease in deferred tax (liability)/asset	34	20	14	28
Change in tax rate	(6)	-	(3)	-
Previous year adjustment to deferred tax	-	(9)	-	-
Previous year adjustment on income tax	-	(1)	-	(1)
Total tax expense	202	176	37	27

# 18.2 Deferred tax asset/(liability)

	GRO	GROUP		COMPANY	
	2022	* 2021	2022	2021	
	R'm	R'm	R'm	R'm	
The main temporary differences:					
Property, plant and equipment	(255)	(260)	(73)	(76)	
Inventory provisions	40	25	13	20	
Trade and other receivables	13	9	9	8	
Other provisions	65	62	45	26	
AgriRewards	(95)	(60)	(81)	(58)	
Share incentive	(6)	(3)	(6)	(3)	
IFRS 16 adjustment	3	-	-	-	
Operational losses carried forward **	44	96	-	3	
CGT losses carried forward ****	52	37	18	19	
Other	5	-	5	-	
Investment in subsidiaries ***	(27)	(35)	(33)	-	
Investment in joint ventures and associates	17	17	-	(34)	
Deferred tax liability	(144)	(112)	(103)	(95)	

The deferred tax asset and liability are disclosed in the statement of financial position as follows:

	GROU	JP	COMPAN	Υ
	2022	* 2021	2022	2021
	R'm	R'm	R'm	R'm
Deferred tax asset	96	148	-	-
at normal tax rate	27	94	-	-
at capital gains tax rate	69	54	-	-
Deferred tax liability	(240)	(260)	(103)	(95)
at normal tax rate	16	-	(48)	(38)
at capital gains tax rate	(256)	(260)	(55)	(57)
Deferred tax liability	(144)	(112)	(103)	(95)
Reconciliation of deferred tax asset/(liability) balance:				
Balance at the beginning of the year	(112)	(85)	(95)	(68)
Temporary differences - change in capital gains tax rate	6	-	3	-
Temporary differences - movements during the year	(34)	(20)	(14)	(27)
Previous year adjustment to deferred tax	-	9	-	-
Current year subsidiary acquisitions and PPA adjustments **	(9)	(16)	-	-
Revaluations and other movements through equity	5	-	3	-
Deferred tax liability	(144)	(112)	(103)	(95)

<sup>\*</sup> Refer to note 6.1 for details regarding adjusted prior year figures

# 18.3 Reconciliation of the tax rate

	GRO	GROUP COM		PANY
	2021	2021	2021	2021
	%	%	%	%
Standard tax rate	28.0	28.0	28.0	28.0
Adjusted for:				
Non-taxable income (dividends, accounting profits, impairment reversals)	(1.5)	(5.9)	(6.4)	(7.9)
Other incentive allowances	(0.2)	(0.1)	(0.4)	(0.3)
Non-deductable expenses (capital expenditure, donations, JV profits or losses)	0.3	5.6	1.1	4.4
Other	-	0.4	-	_
Utilisation of losses previously not recognised	(2.0)	-	-	_
Prior year adjustment	-	(1.3)	0.1	(1.0)
Take-on balances due to acquisition of subsidiaries	(0.6)	(3.9)	-	(1.9)
Change in tax rate	(0.7)	-	(1.4)	
Effective tax rate	23.3	22.8	21.0	21.3

<sup>\*</sup> Refer to note 6.1 for details regarding adjusted prior year figures

\*\* The operational losses carried forward relate mainly to Hinterland SA (Pty) Ltd's ("Hinterland SA") and Agri Credit Solutions (Pty) Ltd's ("ACS") assessed losses. The deferred tax asset of ACS was recognised in full while the recognition of Hinterland SA's asset is only a portion of the total. For IFRS purposes an asset can be recognised to the extent that it is probable that the asset will be able to be utilised through future profits, no time limit on utilisations exists for recognition. ACS realised a profit during the year under review and the forecast and budget of the company reflects a profit for the foreseeable future. Hinterland SA also realised a profit in the current year. The actual recognition was based on the budget and forecast of the following year. The situation will be monitored and if

profits don't realise as expected in the following years, the asset will be reconsidered.
\*\*\* Consists of deferred tax on the Hinterland Holdings (Pty) Ltd ("Hinterland") investment and provisions carried over to Hinterland as part of the merger

<sup>\*\*\*\*</sup> At group level, on 30 April 2022, R29 million relate to Africum (Pty) Ltd's CGT losses carried forward (2021: R15 million).

<sup>\*\*</sup> This relates to the acquisition of Suidwes Holdings (Pty) Ltd as well as the step acquisition of Hinterland Holdings (Pty) Ltd during the previous year.

### 19. PROVISIONS

	* GROUP	COMPANY
N	ote R'm	R'm
Balance as at 30 April 2020	17	17
Increase in provisions during the year	72	42
Balance as at 30 April 2021	89	59
(Decrease)/increase in provisions during the year	(15)	6
<b>Balance as at 30 April 2022</b> 19.1,	19.2 <b>74</b>	65

<sup>\*</sup> Refer to note 6.1 for details regarding adjusted prior year figures.

The provisions balance as at 30 April 2022 includes the following:

### 19.1 Grain risks

The company and group are exposed to risks in the grain industry, which include the physical risk of holding inventory. Estimates for these risks are based on potential shortfalls at current market prices.

#### 19.2 Legal risks

A provision of R9 million was recognised retrospectively, in terms of the IFRS 3 measurement period, based on the fair value of liabilities assumed, for a legal claim against Africum Commodities (Pty) Ltd. Refer to note 6.1.

# 20. DERIVATIVE FINANCIAL INSTRUMENTS

			GROUP		COMPANY	
			2022	2021	2022	2021
		Notes	R'm	R'm	R'm	R'm
20.1	Current assets	24.1.1.2; 24.1.1.3	595	204	594	204
	Forward purchase contracts		594	203	594	203
	Foreign exchange contracts		1	-	-	-
	Safex futures		-	1	-	1
20.2	Current liabilities	24.1.1.2; 24.1.1.3	59	58	59	58
	Forward purchase contracts		24	5	24	5
	Foreign exchange contracts		9	-	9	
	Safex futures		26	53	26	53

Fair value gains and losses recognised in profit or loss relating to these balances amounted to a gain of R139 million (2021: R69 million).

### 21. CAPITAL OBLIGATIONS AND CONTINGENT LIABILITIES

# 21.1 Contingent liabilities

Senwes guarantees an amount of R100 million (2021: R100 million) relating to the facility of Hinterland Holdings (Pty) Ltd.

As at 30 April 2022, guarantees of R44 million (2021: R40 million) were held at ABSA Bank in favour of John Deere, Eskom Holdings, SARS and Transnet.

A letter of comfort to the value of R80 million was issued to Gavilon South Africa (Pty) Ltd and shall endure until 30 April 2023.

A letter of comfort to the value of R10 million was issued to Total South Africa (Pty) Ltd and shall endure until 31 October 2022.

A letter of comfort to the value of R500 million was issued to confirm that Senwes has procured adequate funding to acquire three John Deere agencies in Germany. This letter of comfort shall endure until no longer than the end of August 2022.

Claimants representing ex Suidwes customers issued summons against, Africum Commodities (Pty) Ltd ("AC"), for an amount of R65 million. AC has applied the proceeds from the sale of grain against debt of customer(s) but the Claimants claim that the proceeds must be repaid to the insolvent estate. AC denies any liability and the claim is being defended. AC has been advised that its defence(s) has good merits and the risk is the incurrence of legal costs. Due to the nature of the contingent liability, no certainty exists with regards to payouts to be made and the financial effect, as well as the timing, cannot be determined and no reimbursements are receivable.

# 21.2 Commitments in respect of capital projects

	GROUP		COMPANY	
	2022	2021	2022	2021
	R'm	R'm	R'm	R'm
Already contracted	47	14	36	6
Authorised by the board but not yet contracted	88	47	63	22
Total future capital projects	135	61	99	28

# 22. NOTES TO THE STATEMENT OF COMPREHENSIVE INCOME

# 22.1 Distribution, sales and administrative expenses and disclosable items

		GROUP		СОМР	ANY
		2022	* 2021	2022	* 2021
	Notes	R'm	R'm	R'm	R'm
Profit from operations is stated after the following:					
Employee costs (including directors' costs)	22.4, 26.5	(1,230)	(943)	(430)	(406)
Increase in allowance for expected credit loss on financial assets		(18)	(28)	-	(18)
Bad debt written off		(19)	(15)	(14)	(1)
Water and electricity		(156)	(132)	(100)	(94)
Depreciation	2, 4	(157)	(139)	(81)	(71)
Maintenance costs		(108)	(104)	(72)	(74)
Lease expenses (low value and short-term)		(24)	(13)	(30)	(27)
Property		(11)	(6)	(25)	(22)
Plant and equipment		(13)	(7)	(5)	(5)
Lease expenses (variable payments)		-	-	(37)	(4)
Foreign exchange (loss)/profit		(8)	(1)	(8)	1
(Increase)/decrease in provision for grain risk	19.1	(6)	42	(6)	42
(Impairment)/impairment reversal of investment and loans to related parties **	8, 7.1	(4)	9	-	(11)
Cost of sales: Merchandise inventory provision part of cost of sales		(7)	21	-	_
Cost of sales: Purchases		(7,602)	(4,883)	(115)	(110)

<sup>\*</sup> Refer to note 34 for details regarding adjusted prior year figures.

Also included in the company total for the 2021 year is a movement in impairment of the loans to Thobo Trust, Senwes Graanmakelaars (Pty) Ltd and Tradevantage Grain (Pty) Ltd to the value of R11 million.

# 22.2 Finance costs

	GROUP		COMPANY	
	2022	* 2021	2022	* 2021
	R'm	R'm	R'm	R'm
Loans from commercial banks	(35)	(61)	(164)	(46)
Commodity finance	(20)	(18)	(20)	(18)
AgriRewards ***	(8)	(4)	(7)	(4)
Other **	(38)	(17)	(28)	(19)
Total finance costs classified as operating costs	(101)	(100)	(219)	(87)
Finance costs relating to the lending business	(133)	(112)	-	(112)
Total finance costs classified as cost of sales	(133)	(112)	-	(112)
Total finance costs	(234)	(212)	(219)	(199)

<sup>\*</sup> Refer to note 34 for details regarding adjusted prior year figures.

# 22.3 Finance income

	GROUP		COMPANY	
	2022	* 2021	2022	* 2021
	R'm	R'm	R'm	R'm
Loans and other receivables	140	134	3	80
Trade receivables	174	158	2	79
Other loans to related parties	-	37	222	143
AgriRewards allocation **	(2)	(2)	-	_
Total finance income classified as revenue	312	327	227	302
Finance income	38	20	16	14
Total finance income other than revenue	38	20	16	14
Total finance income	350	347	243	316

<sup>\*</sup> Refer to note 34 for details regarding adjusted prior year figures.

# 22.4 Employee costs (excluding directors' costs)

Note         R'm         R'm         F           Total remuneration         1,065         819         36           Remuneration and benefits         955         754         26           Short-term incentive bonus         105         67         5           Equity-settled share-based bonus *         16.2         5         (2)           Pension costs - defined contribution plan         37         32         2			GROUP		COMPANY	
Total remuneration         1,065         819         36           Remuneration and benefits         955         754         26           Short-term incentive bonus         105         67         5           Equity-settled share-based bonus*         16.2         5         (2)           Pension costs - defined contribution plan         37         32         2			2022	2021	2022	2021
Remuneration and benefits         955         754         28           Short-term incentive bonus         105         67         7           Equity-settled share-based bonus *         16.2         5         (2)           Pension costs - defined contribution plan         37         32         2		Note	R'm	R'm	R'm	R'm
Short-term incentive bonus         105         67         7           Equity-settled share-based bonus *         16.2         5         (2)           Pension costs - defined contribution plan         37         32         2	Total remuneration		1,065	819	368	349
Equity-settled share-based bonus *         16.2         5         (2)           Pension costs - defined contribution plan         37         32         2	Remuneration and benefits		955	754	286	288
Pension costs – defined contribution plan 37 32 2	Short-term incentive bonus		105	67	76	57
	Equity-settled share-based bonus *	16.2	5	(2)	6	4
1400	Pension costs - defined contribution plan		37	32	24	23
Total employee costs 1,102 851 35	Total employee costs		1,102	851	392	372

<sup>\*</sup> Only senior managers qualify for the equity-settled share-based scheme.

The total key management personnel salaries included above and not included in total directors remuneration in note 26.4 amounted to R11 million (2021: R5 million).

	Number	Number	Number	Number
Permanent employees	4,455	4,374	1,094	1,124
Temporary employees	531	724	150	199
Employees at the end of the year *	4,986	5,098	1,244	1,323

<sup>\*</sup> Includes only employees of the company and its subsidiaries.

Reimagine Agriculture

<sup>\*\* 2021:</sup> Includes an impairment of R22 million relating to the investment in Certisure Group (value in use calculated on a discounted cash flow basis) at group level and a reversal of impairment on a loan provided to Africum Agripet (Pty) Ltd of R29 million.

<sup>\*\*</sup> Other interest includes interest paid on loans payable to joint ventures and lease liability interest accrued.

<sup>\*\*\*</sup> The AgriRewards interest is non-cash flow in nature, and relates to the discounting of the AgriRewards liability. Refer to note 7.2.5.

<sup>\*\*</sup> The AgriRewards allocation is set off against the applicable revenue stream in terms of IFRS.

### 23 OTHER OPERATING INCOME

	GROUP		COMPANY	
	2022	* 2021	2022	* 2021
	R'm	R'm	R'm	R'm
Dividends received	-	-	41	3
Profit on disposal of property, plant and equipment	1	37	-	3
Rental income	32	22	21	18
Insurance fund income	-	-	6	-
Bad debt recoveries	13	2	13	1
Gains on volume instrument	7	3	7	3
Gains on corporate speculation	4	-	4	-
Other income **	71	62	12	11
Total other operating income	128	126	104	39

<sup>\*</sup> Refer to note 34 for details regarding adjusted prior year figures.

# 24. FINANCIAL INSTRUMENTS AND RISK MANAGEMENT

The group's overall risk management programme focuses on the unpredictability of financial markets, especially commodity derivative markets, and seeks to minimise potential adverse effects thereof on the group's financial performance.

The methods and assumptions used for the year are consistent with the previous year. Major risks have been identified and are managed as set out below.

### 24.1 Financial risks

#### 24.1.1 Market risks

#### 24.1.1.1 Commodity price risk

The value of the grain commodities and the fair value of pre-season forward purchase contracts on the statement of financial position are exposed to commodity price risk.

The group is engaged in economic hedging and uses derivative instruments to manage and hedge exposure to commodity price risk. In accordance with the group's risk management policy, only minimal unhedged market positions exist from time to time. The value of available commodities, the net value of futures and option contracts and the value of the net position of the pre-season contracts indicate an effective hedge.

The hedging instruments used consist of futures and option contracts. The net revaluation difference of the instruments used for hedging was taken into account against the value of the grain commodities and the fair value of pre-season contracts. The value of commodities on the statement of financial position reflects the market value thereof at year-end and the fair value of the futures contracts, option contracts and pre-season contracts is also included in the statement of financial position.

Positions that are not hedged on the Safex market leave Senwes with an exposure to price movements. This risk is exacerbated during low market liquidity and high market volatility. Senwes maintains a strict policy and limits are set at low levels with regard to open positions, whether speculative or operational in nature. The status of open positions are monitored daily and reported to appropriate senior management.

CROUR

The following line items on the statement of financial position are affected by commodity price risk:

		GROU	<b>,</b>
		2022	2021
	Notes	R'm	R'm
Grain commodities	10	175	116
Other commodities (raisins, livestock and fuel) *	10	412	277
Derivative financial instruments (assets)	20.1	595	204
Trade and other payables	11, 17	-	(1)
Derivative financial instruments (liabilities)	20.2	(59)	(58)
Total		1,123	538

<sup>\*</sup> KLK Landbou Limited ("KLK"), a subsidiary of the group, is primarily exposed to price risk of changes in commodities such as raisins, livestock and fuel prices. KLK does not anticipate a sharp drop in trade, livestock and fuel prices in the near future. No cover was taken for the risk. KLK reviews its trading, livestock and fuel prices on a regular basis for effective financial risk management.

The potential impact of changes in Safex prices on profit or loss before tax is illustrated below:

	GRO	OUP
	2022	2021
	R'm	R'm
Increase of R400/t in Safex prices	(33)	(5)
Increase of R250/t in Safex prices	(28)	(3)
Increase of R100/t in Safex prices	(23)	4
Decrease of R100/t in Safex prices	(16)	-
Decrease of R250/t in Safex prices	(11)	1
Decrease of R400/t in Safex prices	(6)	3

### 24.1.1.2 Trading risk

Market risk with regards to trading relates to the potential losses in the trading portfolio due to market fluctuations such as interest rates, spread between current and future prices of commodities, volatility of these markets and changes in market liquidity. Risk limits are set to govern trading within the risk appetite of the group via forward purchase and sales contracts.

Forward purchase contracts represent contracts with producers for the procurement of physical commodities in the future. The forward sales contracts represent contracts with clients for the sale of physical commodities in the future.



<sup>\*\*</sup> Other income include John Deere bonuses, commission received, insurance claims, tax incentives, sponsorships received, management fees and sundry income.

#### 24.1.1.3 Foreign exchange risk

The group has exposure to fluctuations in mainly the rand/US dollar and rand/euros exchange rate in respect of imports and exports. Foreign currency transactions are mainly concluded for the purchasing and selling of merchandise, processed goods and other commodities (raisins). Foreign exchange contracts are concluded for specific transactions to hedge against fluctuations in exchange rates.

At year-end the group had the following assets, liabilities and forward exchange contracts denominated in foreign currency in the following amounts:

	GROU	P
	2022	2021
	R'm	R'm
Foreign currency in US dollars	115	1
Foreign currency in US dollars (zero cost collar options)	71	-
Trade receivables denominated in US dollars	72	43
Trade receivables denominated in euro	3	-
Trade receivables denominated in GBP	2	-
Forward exchange contracts denominated in US dollars	126	19
Forward exchange contracts denominated in euros	421	30
Forward exchange contracts denominated in NZ dollars	-	1
Trade and other payables denominated in US dollars	-	(78)
Trade and other payables denominated in euros	(1)	(38)
Total	809	(22)

Foreign exchange sensitivity analysis

An assessment of the group's sensitivity to the exchange rate shows that should the rand strengthen by 10%, the group's profit before tax would decrease by R40 million (2021: R8 million increase). A 10% weakening of the rand versus the exchange rate, would result in a profit (2021: loss) of the same amount.

#### 24.1.1.4 Interest rate risk

#### **Funding**

The group is naturally hedged against fluctuating interest rates to a large extent since interest-bearing debt is mainly utilised for assets earning interest at fluctuating rates.

			2022 GROUP	
			Non-interest-	Interest-
		Assets	earning	earning
Interest rate risk	Notes	R'm	assets	assets
Property, plant and equipment	2	2,334	2,334	-
Investment properties	3	2	2	-
Right-of-use assets	4	29	29	-
Goodwill and intangible assets	5	161	161	-
Investment in joint ventures and associates	8	110	110	-
Other non-current assets	7.1.1, 18.2	100	100	-
Inventory	10	1,941	1,941	-
Trade and other receivables (current)	11	4,401	-	4,401
Loans and other receivables (non-current)	7.1.2, 9	1,302	-	1,302
Inventory held to satisfy firm sales	12	47	47	-
Cash and short-term deposits	7.1.4	87	_	87
Other current assets	7.1.2, 20.1, 29	597	_	597
Total		11,111	4,724	6,387
Interest-bearing liabilities	4, 7.2.1, 7.2.2, 7.2.3, 7.2.4			(5,572)
Net exposure to interest rate risk (limited to Rnil)				-

			2021 GROUP	
			Non-interest-	Interest
		Assets	earning	earning
Interest rate risk	Notes	R'm	assets	assets
Property, plant and equipment	2	2,273	2,273	-
Investment properties	3	13	13	-
Right-of-use assets	4	51	51	-
Goodwill and intangible assets	5	133	133	-
Investment in joint ventures and associates	8	149	149	-
Other non-current assets	7.1.1, 18.2	151	151	-
Inventory	10	1,846	1,846	-
Trade and other receivables (current)	11	4,204	-	4,204
Loans and other receivables (non-current)	7.1.2, 9	1,376	-	1,376
Inventory held to satisfy firm sales	12	10	10	-
Cash and short-term deposits	7.1.4	18	-	18
Other financial assets	7.1.1	1	1	-
Other current assets	7.1.2, 20.1	225	-	225
Total		10,450	4,627	5,823
Interest-bearing liabilities	4, 7.2.1, 7.2.2, 7.2.3, 7.2.4			(4,630)
Net exposure to interest rate risk (limited to Rnil)				-

Interest costs are naturally hedged in instances where interest-earning assets exceed interest-bearing liabilities. Interest rates are hedged by means of financial instruments in times of high volatility or when interest-bearing liabilities significantly exceed interest-earning assets.

Reimagine Agricutture

#### Sensitivity of interest rates

The potential impact of interest rate changes on finance costs is illustrated below:

	GROUP				
	2022		202	21	
		(Increase)/		(Increase)/	
		decrease		decrease	
		interest		interest	
	Increase/	expenses	Increase/	expenses	
	(decrease)	before tax	(decrease)	before tax	
	%	R'm	%	R'm	
Commodity finance	2%	(1.9)	2%	(1.0)	
	1%	(0.9)	1%	(0.5)	
	(1)%	0.9	(1)%	0.5	
	(2)%	1.9	(2)%	1.0	
Short-term debt	2%	(77.7)	2%	(77.2)	
	1%	(38.9)	1%	(38.6)	
	(1)%	38.9	(1)%	38.6	
	(2)%	77.7	(2)%	77.2	
Long-term debt	2%	(28.1)	2%	(1.8)	
	1%	(14.1)	1%	(0.9)	
	(1)%	14.1	(1)%	0.9	
	(2)%	28.1	(2)%	1.8	

### 24.1.2 Credit risk

#### Concentration risk

The potential credit concentration risk relates mainly to trade debtors. Trade debtors consist of a large number of clients, spread over different geographic areas and credit is extended in accordance with the credit policy of the group. Prudent credit evaluation processes are strictly adhered to.

The value at risk is calculated as follows:

Gross carry amount - Securities held = Gross exposure

Gross exposure - Partial net asset value = Net exposure to credit risk after net asset value

- 1. "Gross carry amount" is calculated by decreasing the total producer debtor balance by the security value held or ceded to Senwes as well as the appropriate allowance for expected credit losses.
  - "Gross exposure" is calculated by decreasing the total gross carry amount by the securities held.
  - "Net exposure" is calculated by decreasing the total gross exposure amount by the partial allocation of net asset value.
  - "Security" may, without limiting the generality thereof, amongst others, assume the form of a special hypothec, a special notarial bond, right of retention, a lessor's hypothec, pledge, cession, surety, option or any other form of security.
- 2. Distribution (spread) is measured against best practices in the industry, given the concentration in respect of geography, stratification, categorisation and arrears. Sources for measurement of concentration risk are formulated by using various agricultural industry norms, market trends in large companies and own analyses. The spread will increase the value at risk should it be higher than the norm and will decrease the risk should it be lower than the norm.

The risk is measured in respect of concentration in the different areas, namely arrears, categorisation, stratification (individual extent of the balance of the debtor account) and geography and are discussed in detail below.

### Geography

Low concentration risk is applicable due to an extensively spread geographic area, mainly the Free State, North West and Northern Cape.

### Stratification and arrears

		GROUP			
	20	2022		21	
	Exposure		Exposure		
Stratification of the client base to the extent of credit extended	of book	Arrears	of book	Arrears	
R1 – R500 000	1.2%	9.5%	1.1%	4.2%	
R500 000 - R1 250 000	2.0%	4.3%	1.7%	3.1%	
R1 250 000 – R3 000 000	6.5%	0.8%	5.6%	1.0%	
R3 000 000 – R5 000 000	13.1%	0.2%	14.6%	2.1%	
R5 000 000 – R12 500 000	24.4%	0.3%	24.6%	0.5%	
Above R12 500 000	52.8%	0.4%	52.3%	0.9%	
Legal clients	0.0%	97.3%	0.1%	70.3%	
Total	100.0%		100.0%		

The total arrears for 2022 amounted to 1,50% (2021: 2,52%).

A fair distribution of client size and arrears is applicable and the size of the current book is in line with the risk appetite per segment of Senwes.

	GROUP			
	2022			
Distribution of debtors by category				Net exposure
		Gross	Gross	to credit risk
	Trade	carrying	exposure	after net asset
	debtors	amount	amount	value
	%	R'm	R'm	R'm
Stage 1	53%	2,582	860	225
Stage 2	45%	2,146	541	89
Stage 3	2%	88	61	61
Total	100%	4,816	1,462	375

GROUP

#### Stages of debt

	GROUP			
	2021			
Distribution of debtors by category				Net exposure
		Gross	Gross	
	Trade	carrying	exposure	after net asset
	debtors	amount	amount	value
	%	R'm	R'm	R'm
Stage 1	48%	2,214	676	106
Stage 2	50%	2,274	587	62
Stage 3	2%	74	64	53
Total	100%	4,562	1,327	221

Credit risk for company arises from intercompany loans receivable and has been assessed in note 7.1.2.

The different stages are defined as follows:

Although not required by IFRS 9 Financial Instruments, Senwes categorises trade and other receivables as well, in order to evaluate financing provided in a holistic manner. Trade and other receivables and loans (collectively referred to as debtors) with significant financing components are classified into the following categories, in accordance with IFRS 9 Financial instruments, for impairment purposes, taking into account factors mentioned in note 11.5, that reflect changes in credit risk since initial recognition:

### Stage 1: the loss allowance measured at an amount equal to 12-month expected credit losses

Debtors where there has not been a significant increase in credit risk since initial recognition:

Portfolio impairment (non-legal clients) – A group impairment assessment: debtors are not individually assessed but debtors with similar credit risks and characteristics are grouped. The group is then assessed for impairment.

#### Stage 2: the loss allowance measured at an amount equal to lifetime expected credit losses

Debtors whose credit risk has increased significantly since initial recognition:

Portfolio impairment (non-legal) clients:

A group impairment assessment, debtors are not individually considered, debtors with similar credit risks and characteristics are grouped together. The group is then assessed for impairment. These debtors have not been handed over to the legal department for collection as yet, but there is an indicator of impairment. The two most significant indicators of impairment in the current financial year are arrears (non-compliance with debtor terms) and consolidation of loans in arrears. During the year stage 2 trade debtors decreased to 45% for 2022, from 50% in 2021 see note 24.1.2. Allowances for life time expected losses were made specifically for loans.

### Stage 3: financial assets that are purchased or originated credit-impaired

Debtors whose credit risk has increased significantly since initial recognition:

Specifically impaired (legal clients): This will typically be the case where the debtor is already handed over to the legal department for recovery. The impairment represents the actual risk (LGD) for possible bad debt determined by the legal department, taking into account all securities and the client's balance sheet. The factors that influence management's estimates and judgement include whether customers that have been handed over to the legal department for collection, are specifically provided for based on the exposure and the estimation of the quality and expected realisation of securities held for the specific customers.

### Counter-party risk

Absa and Nedbank as key financiers are regarded as excellent counter-parties and therefore fall within acceptable levels of counter-party risk. Counter-party risk relating to credit extension to clients is managed actively and is considered to be within acceptable levels.

# 24.1.3 Liquidity risk

The group monitors its liquidity risk by means of a cash flow planning and security model.

The group takes into account the maturity dates of its various assets and funds its activities by obtaining a balance between the optimal financing mechanism and the different financing products, which include bank overdrafts, short-term loans, commodity finance and other creditors. These are the remaining undiscounted cash-flows. The different debt expiry dates are as follows:

	arcon			
	Financial liabilities - 2022			
		Due within	Due within	Due after
	Total	1 year	1-5 years	5 years
	R'm	R'm	R'm	R'm
Other financial liabilities *	490	-	-	490
JD Implemente (Pty) Ltd Ioans	3	-	1	2
KLK Landbou Ltd loans	8	3	5	-
PE-BEE Agri (Pty) Ltd loans	6	3	3	-
Commodity finance	93	93	-	-
Lease liabilities **	34	12	22	-
ABSA interest-bearing loans	3,628	3,628	-	-
Nedbank interest-bearing loans	1,857	142	631	1,084
Hinterland Holdings (Pty) Ltd Ioan	325	325	-	-
Bank overdrafts ***	89	89	-	-
Trade and other payables and contract liabilities ****	1,160	1,160	-	-
Derivative financial instruments, incentive bonuses, provisions and other loans payable				
*****	345	345	-	-
Total liabilities, including interest payable	8,038	5,800	662	1,576

<sup>\*</sup> Company: R423 million.

Reimagine Agricutture

<sup>\*\*</sup> Company: R1 million.

<sup>\*\*\*</sup> Company: R10 million.

<sup>\*\*\*\*</sup> Company: R339 million.

<sup>\*\*\*\*\*</sup> Company: R238 million.

er financial liabilities * 32 mplemente (Pty) Ltd loans	Due within	bilities - 2021 Due within	
r financial liabilities * 32 implemente (Pty) Ltd loans Landbou Ltd loans 1		Due within	
r financial liabilities * 32 implemente (Pty) Ltd loans Landbou Ltd loans 1		Dac Willing	Due after
er financial liabilities * 32 implemente (Pty) Ltd Ioans Landbou Ltd Ioans 1	al 1 year	r 1-5 years	5 years
mplemente (Pty) Ltd loans Landbou Ltd loans	m R'rr	n R'm	R'm
Landbou Ltd loans 1	7 -	-	327
	3 -	1	2
inet (Pty) Ltd Ioans 9	8 6	12	=
	3 14	79	-
se liabilities ** 6	2 20	42	-
rest-bearing loans (short-term portion) 3,71	4 3,714	-	-
rest on interest-bearing loans (short-term portion) 12	120	-	-
erland Holdings (Pty) Ltd Ioan 19	7 197	-	-
k overdrafts *** 63	8 638	-	-
de and other payables and contract liabilities **** 1,88	5 1,885	-	-
ivative financial instruments, tax payable, incentive bonuses, provisions and other			
s payable *****	1 371	-	-
al liabilities, including interest payable 7,42	8 6,965	134	329

# 24.1.4 Capital maintenance guidelines

Capital includes equity attributable to the equity holders of the parent. The group maintains its own capital ratio within the following guidelines:

	GRO	DUP
	2022	2021
	Own capital	Own capital
	ratio	ratio
Capital maintenance		
Total assets	11,111	10,450
Equity	3,740	3,313
Liabilities	7,371	7,137
Total equity and liabilities	11,111	10,450
Calculated rate (%) Set target band (%)	34% 35%-45%	32% 35%-45%

The own capital ratio of 34% is lower than the internal set target of 35% – 45%. This is mainly due to high inventory and debtor levels at year-end.

	GROUP	
	2022	2021
	R'm	R'm
Earnings before interest, tax, depreciation and amortisation (EBITDA)	1,098	971
Finance costs	101	100
Calculated interest cover (times)	10.9	9.7
Set farget (times)	>2,5	>2,5

The interest cover exceeds the minimum set target of 2,5.

# 24.2 Fair value

The following table summarises fair value measurements recognised in the statement of financial position or disclosed in the group's financial statements by class of asset or liability and categorised by level according to the significance of inputs used in making the measurements.

			Fair value as at	30 April 2022	
			Quoted		
			prices		
			in active	Significant	
			markets for	other	Significant
		Carrying	identical	observable	unobservable
		amount as at	instruments	inputs	inputs
		30 April 2022	Level 1	Level 2	
Recurring measurements	Notes	R'm	R'm	R'm	R'm
Assets					
Grain commodities	10	175	175	-	_
Inventory held to satisfy firm sales	12	47	-	47	-
Investment in financial assets at fair value through other comprehensive income	7.1.1	4	-	-	4
Investment in RealFin Collective Investment Scheme	8	24	-	24	-
Forward purchase contracts	20.1	594	594	-	-
Foreign exchange contracts	20.1	1	1	-	-
Total assets		845	770	71	4
Liabilities					
Commodity finance	7.2.2	93	93	_	_
Forward purchase contracts	20.2	24	24	_	_
Foreign exchange contracts	20.2	9	9	_	_
Safex futures	20.2	26	26	-	_
Total liabilities		152	152	-	_
Accounts receivable loans receivable and loans payable at amortised cost approxim	nate their fair v		102		

Accounts receivable, loans receivable and loans payable at amortised cost approximate their fair value.

<sup>\*</sup>Company: R304 million.
\*\*Company: R2 million.
\*\*Company: R515 million.
\*\*Company: R641 million.
\*\*Company: R451 million.

		Fair value as at 30 April 2021			
			Quoted		
			prices		
			in active	Significant	
			markets for	other	Significant
		Carrying	identical	observable	unobservable
		amount as at	instruments	inputs	inputs
		30 April 2021	Level 1	Level 2	Level 3
Recurring measurements	Notes	R'm	R'm	R'm	R'm
Assets					
Grain commodities	10	116	116	-	-
Inventory held to satisfy firm sales	12	10	-	10	-
Investment in financial assets at fair value through other comprehensive income	7.1.1	4	-	-	4
Investment in RealFin Collective Investment Scheme	8	24	-	24	=
Forward purchase contracts	20.1	203	203	-	-
Safex futures	20.1	1	1	-	-
Total assets		358	320	34	4
Liabilities					
Commodity finance	7.2.2	52	52	-	_
Forward purchase contracts	20.2	5	5	-	_
Safex futures	20.2	53	53		
Total liabilities		110	110	_	_

Accounts receivable, loans receivable and loans payable at amortised cost approximate their fair value.

### Techniques used to determine fair value measurements categorised in level 1:

All items categorised in level 1 are revalued by applying the market value as determined by Safex (South African Futures Exchange) and the foreign exchange markets.

# Techniques used to determine fair value measurements categorised in level 2:

RealFin Collective Investment Scheme's inputs can indirectly be observed through the cash balances and financial position of the fund.

# Techniques used to determine fair value measurements categorised in level ${\bf 3}$ :

#### Investment held by Thobo Trust

This is shares held by Thobo Trust in Oos-Transvaal Kalkverskaffers (Pty) Ltd ("OTKV"). OTKV is a private company and a discounted cash flow calculation was used to determine the fair value.

# 25. EARNINGS PER SHARE AND DIVIDENDS

#### 25.1 Earnings per share

The following calculations are based on a weighted average number of 172 688 600 shares (2021: 171 483 138 shares). The earnings were calculated on profit attributable to shareholders.

- 25.1.1 Earnings per share is based on a profit of R601 million (2021: R504 million) attributable to ordinary shares.
- 25.1.2 Normalised headline earnings per share is based on a profit of R689 million (2021: R420 million). Normalised headline earnings is headline earnings according to Circular 1/2021 issued by the South African Institute of Chartered Accountants, adjusted with the following:
  - 1 Impairments/(reversals) on investments/loans of a capital nature;
  - 2 Restructuring costs;
  - 3 Profit/(loss) on foreign exchange on capital loans;
  - 4 Expenses and cost impact not related to operational activities and which in nature are abnormal; and
  - 5 Legal/consulting fees relating to business transactions (i.e. business combinations, disposals and major reorganisations).
- ${f 25.1.3}$  Reconciliation between earnings and normalised headline earnings is as follows:

	GRO	OUP
	2022	* 2021
	R'm	R'm
Earnings per statement of comprehensive income	601	504
Adjustments:		
Profit from sale of property, plant and equipment	(1)	(37)
Impairment of property, plant and equipment and intangible assets	55	8
(Loss)/gain on disposal of investment in joint venture	10	(28)
Impairment of goodwill	8	29
Gain on bargain purchase of subsidiary	-	(102)
Tax effect of adjustments	(13)	7
Headline earnings	660	381
Abnormal/once-off items:		
Impairment on investments	4	20
Reversal of impairment on loan of a capital nature	-	(29)
Restructuring costs	-	11
Legal/consultation fees **	16	15
Other once-off items ***	12	38
Tax effect of adjustments	(3)	(16)
Normalised headline earnings	689	420
Earnings per share (cents)	347.6	294.4
Headline earnings per share (cents)	381.3	221.5
Normalised headline earnings per share (cents)	398.2	244.4
Earnings per share from continued operations (cents)	347.6	294.4

<sup>\*</sup> Refer to note 6.1 for details regarding adjusted prior year figures.

<sup>\*\*</sup> Legal/consulting fees mainly consist of fees incurred in optimising certain operating activities and for merger and acquisition transactions.

<sup>\*\*\*</sup> This relates to a foreign exchange contract ("FEC") loss made on the equity portion of a highly probable future transaction of capital nature (2021: Relates to the cost impact of the Covid-19 pandemic, which we do not expect to reoccur annually and is therefore classified as once-off).

25.1.4 Diluted headline earnings per share is based on the diluted number of 178 733 870 shares (2021: 177 285 291 shares). The reconciliation between weighted average number of shares and diluted number of shares is:

	GRO	DUP
	2022	2021
	R'm	R'm
Earnings per statement of comprehensive income	601	504
Diluted earnings	601	504
Weighted average number of shares	172,688,600	171,483,138
Weighted average equity-settled share-based scheme	6,085,270	5,802,153
Diluted shares	178,773,870	177,285,291
Diluted earnings per share (cents)	335.9	284.7
Diluted normalised headline earnings per share (cents)	384.8	236.4

# 25.2 Dividends paid and proposed

	GROUP	
	2022	2021
	R'm	R'm
Declared and paid during the year:		
Dividends on ordinary shares:		
Final dividend 2021: 32 cents (2020: 30 cents)	58	54
Special final dividend 2021 – 26 cents (2020 – nil cents)	47	-
Interim dividend 2022: 34 cents (2021: 32 cents)	62	58
Total dividends paid (company)	167	112
Elimination of dividends paid to Senwes Capital and Senwes Share Incentive Scheme Trust	(1)	(2)
PE-BEE Agri (Pty) Ltd (Protek) dividends paid to non-controlling shareholders	6	6
Carpe Diem Raisins (Pty) Ltd dividends paid to non-controlling shareholders	4	6
JD Implemente (Pty) Ltd dividends paid to non-controlling shareholders	2	
Total dividends paid (group)	178	122

Dividends paid by the group exclude the dividend paid to Senwes Capital (Pty) Ltd and Share Incentive Scheme Trust of R1 million (2021: R2 million).

Proposed for approval at the annual general meeting (not recognised as a liability as at 30 April):

Dividends on ordinary shares:

Final dividend 2022: 34 cents (2021: 32 cents)	61	58
Special dividend 2022: 56 cents (2021: 26 cents)	101	47

# 26. RELATED PARTY TRANSACTIONS

# 26.1 Subsidiaries

The financial statements include the financial results of the subsidiaries listed below. The table below reflects the total of transactions per subsidiary. Transactions include interest income, interest expense, sales, purchases and other services rendered.

	2022 COMPANY				
			Income received/ (expenses incurred)	Amounts owed (to)/by subsidiaries	
	Transactions include	% interest	R'm	R'm	
JD Implemente (Pty) Ltd	Revenue from and purchase of mechanisation whole goods, service level agreement income and interest received	50%	2	-	
Senwes Capital (Pty) Ltd Senwes Equipment (Pty) Ltd / Agrifriend Equipment (Pty) Ltd	Interest and rent paid Revenue from and purchase of mechanisation whole goods, service level agreement income and interest received	100% 100%	(26) 3	- 38	
Staalmeester Agricultural Equipment (Pty) Ltd	Interest received and interest paid	75%	1	-	
KLK Landbou Ltd Falcon Agricultural Equipment (Pty) Ltd	Recoupment of expenses Interest received and service level agreement income	57.8% 100%	(1) 1	-	
Grainovation (Pty) Ltd	Interest received, rent received, service level agreement income and logistics services paid	100%	(9)	3	
Suidwes Investments (Pty) Ltd	Interest received	100%	-	-	
Africum Ltd	Interest received	100%	(8)	5,079	
Africum Commodities (Pty) Ltd Agrinet (Pty) Ltd	Income from sale of grain Interest received	100% 100%	3	_	
Hinterland Holdings (Pty) Ltd	Interest received, rent paid, service level agreement income and sale of general merchandise	100%	6	7	
Hinterland SA (Pty) Ltd	Revenue from sale of general merchandise	100%	8	1	
Agri Credit Solutions (Pty) Ltd	Interest received, service level agreement income and rent income	100%	174	(51)	
Senwes Equip Holdings (Pty) Ltd	Loan receivable, interest paid and operating expenses	100%	-	47	
Certisure (Pty) Ltd	Accounts receivable, loans payable, finance cost and finance income	100%	-	1	
SS Silo Co (Pty) Ltd	Accounts payable, loans payable and revenue from services rendered	100%	5	14	
Suidwes IT Solutions 2 (Pty) Ltd	Accounts payable, accounts receivable, revenue from services rendered, finance costs and finance income	100%	4	(6)	
Univision (Pty) Ltd	Loans payable, finance costs	100%	(1)	-	
Suidwes IT Solutions 1 (Pty) Ltd	Accounts payable and revenue from sale of goods	100%	1	-	
Agribel Holdings Ltd	Accounts payable, finance costs, other income and other expense	Parent	1	-	
Total			164	5,133	

	2021 COMPANY				
			Income		
			received/	Amounts	
			(expenses	owed (to)/by	
			incurred)	subsidiaries	
	Transactions include	% interest	R'm	R'm	
JD Implemente (Pty) Ltd	Revenue from and purchase of	50%	2	(18)	
	mechanisation whole goods, service level			(/	
	agreement income and interest received				
Senwes Agrowth (Pty) Ltd (Group)	Income from sale of grain, interest received,	73.5%	(220)		
Seriwes Agrowin (Pry) Lia (Group)		/3.5/	(220)	_	
	interest paid and service level agreement				
	income		()	()	
Senwes Capital (Pty) Ltd	Interest and rent paid	100%	(24)	(92)	
Senwes Graanmakelaars (Pty) Ltd	Interest received and service level	100%	1	-	
	agreement income				
Senwes Mauritius Ltd	Service level agreement income	100%	-	-	
Senwes Equipment (Pty) Ltd / Agrifriend Equipment (Pty) Ltd	Revenue from and purchase of	100%	52	124	
	mechanisation whole goods, service level				
	agreement income and interest received				
Staalmeester Agricultural Equipment (Pty) Ltd	Interest received and interest paid	75%	1	(2)	
KLK Landbou Ltd	Recoupment of expenses	57.7%	-	_	
Falcon Agricultural Equipment (Pty) Ltd	Interest received and service level	100%	3	9	
J 11 . 7.	agreement income				
Grainovation (Pty) Ltd	Interest received, rent received, service level	100%	(41)	(64)	
	agreement income and logistics services		( ,	(2 .,	
	paid				
Suidwes Investments (Pty) Ltd	Interest received	100%	18	509	
Africum Ltd	Interest received	100%	6	201	
Africum Commodities (Pty) Ltd	Income from sale of grain	100%	(156)	(2)	
Agrinet (Pty) Ltd	Interest received	83.8%	(.00)	11	
Hinterland Holdings (Pty) Ltd	Interest received, rent paid, service level	100%	40	78	
Timonana Troisings (FT), 21s	agreement income and sale of general	10070		, 0	
	merchandise				
Hinterland SA (Pty) Ltd	Revenue from sale of general merchandise	100%	_	_	
Agri Credit Solutions (Pty) Ltd	Interest received, service level agreement	100%	77	4.423	
Agir Credit Solutions (FTy) Eld	income and rent income	100%	′′	4,420	
N. '. T. I.		000/		-	
NviroTek Laboratories (Pty) Ltd	Loan receivable	82%	3	3 45	
Senwes Equip Holdings (Pty) Ltd	Loan receivable, interest paid and operating	100%	3	45	
AC' A - ' I /DL ) I I I	expenses	1000		40	
Africum Agripet (Pty) Ltd	Loan receivable	100%	-	10	
Thobo Trust	Interest received and grant paid	100%	-	17	
Senwes Share Incentive Scheme Trust Total	Loan receivable	100%	(238)	(1) 5,251	
TOTAL			(238)	5,251	

# 26.2 Joint ventures

Details of transactions are listed in the table below. Transactions with related parties include:

Bastion Lime (Pty) Ltd Service level agreement income and interest received
Certisure Group Interest received/(paid) and service level agreement income

Hinterland Holdings (Pty) Ltd Service level agreement income, rent paid, mechanisation service level agreement expense and interest paid or received

Molemi Sele Management (Pty) Ltd Service level agreement income and interest paid

Silocerts (Pty) Ltd Costs relating to silo certificates

	GROUP					
	2022 2021 2022				2021	
	2022	2021	R'm	R'm	R'm	R'm
	% into	erest	Transactions	with related	Amounts ov	wed (to)/by
oint Ventures						
Bastion Lime (Pty) Ltd	50%	50%	(2)	(2)	•	(35)
Certisure Group **	100%	50%	-	4	-	(43)
linterland Holdings (Pty) Ltd ***	100%	100%	-	30	-	-
Nolemi Sele Management (Pty) Ltd	35.7%	35.7%	•	*	•	*
Silocerts (Pty) Ltd	50%	50%	1	(1)	•	_

<sup>\*</sup> Amount is less than R0,5 million.

For the interest rates and loan repayment terms, refer to note 7.  $\,$ 

<sup>\*\*</sup> SENWK (Pty) Ltd ("Certisure Group") became a fully owned subsidiary during the current year, refer to note 6.1.

<sup>\*\*\*</sup> Hinterland Holdings (Pty) Ltd became a fully owned subsidiary during the prior year, refer to note 6.1.

# 26.3 Significant shareholders

### 26.3.1 Parent company

 $Agribel\ Holdings\ Ltd's\ shareholding\ in\ Senwes\ decreased\ to\ 73,5\%\ (2021:\ 74,4\%)\ during\ the\ 2022\ financial\ year.$ 

	PARENT COMPANY					
	2022	2021	2022	2021	2022	2021
	R'm	R'm	R'm	R'm	R'm	R'm
	Management f	fees received	Interes	st paid	Loan p	ayable
Agribel Holdings Ltd	1	1	-	-	-	18

Dividends paid to Agribel Holdings Ltd amounted to R124 million (2021: R60 million). For interest rates and loan repayment terms, refer to note 7.

# 26.3.2 Shareholder with significant influence

SHAREHOLDER WITH SIGNIFICANT INFLUENCE							
2022	2021	2022	2021				
R'm	R'm *	R'm	R'm				
Interest received		Loan receival	ole/(payable)				
-	3	-	-				

Grindrod Trading Holdings (Pty) Ltd ("Grindrod")

\* Relates to the period while Grindrod was a shareholder with significant influence in Senwes. On 31 March 2021 Grindrod disposed of their entire shareholding in Senwes Ltd.

# 26.4 Trade with directors

#### **Balances with directors**

These comprise of production credit, mortgages and other accounts for which customers of the company qualify. Credit extension terms and interest rates in respect of loans are aligned with the company's credit policy. These amounts are included in trade and other receivables according to normal credit terms and conditions.

	GR	OUP	COMPANY	
	2022	2021	2022	2021
	R'm	R'm	R'm	R'm
Related parties - trade and other accounts receivable	87	99	-	-

### Transactions with directors

Due to the nature of the business, the directors form part of the normal client base of the group.

The transactions with directors comprise of revenue from the sale of mechanisation whole goods and spares, handling, storage, sales and purchases of grain, interest and financing transactions.

GRO	DUP	COM	PANY
2022	2021	2022	2021
R'm	R'm	R'm	R'm
150	315	4	186
323	211	323	211

# 26.5 Directors' remuneration (executive and non-executive)

		GROUP and	COMPANY
		2022	2021
	Note	R'm	R'm
Salaries *		11	10
Short-term incentive		12	11
Long-term incentive	16.2	7	5
Executive directors		30	26
Non-executive directors		8	8
Directors' remuneration: company		38	34
Directors' remuneration: subsidiaries **		90	58
Directors' remuneration: group		128	92

<sup>\*</sup> Pension costs are included in salaries. These amounts will be less than R1 million when rounded and are therefore not disclosed in a separate line.

<sup>\*\*</sup> Relates to directors of subsidiary companies even if employed by the company

#### Non-executive directors' remuneration (company):

	2022								
					Total				
					directors'		Travelling and		
			Total	Remuneration	remuneration		accommo-	Remuneration	
			directors'	from Agribel	from Senwes	Remuneration	dation	from	
Non-executive	Status	Date	remuneration	Holdings Ltd *	company	from Senwes	expenses	subsidiaries	
SF Booysen	In Office	Full Year	983,557	-	983,557	978,082	5,475	-	
VJ Klein	In Office	Full Year	685,517	-	473,067	470,226	2,841	212,450	
AJ Kruger	In Office	Full Year	814,845	275,638	539,207	537,252	1,955	-	
NDP Liebenberg	In Office	Full Year	1,057,402	394,011	663,391	660,817	2,574	-	
JS Marais	In Office	Full Year	926,769	-	452,557	437,904	14,653	474,212	
JDM Minnaar	In Office	Full Year	1,737,300	192,430	1,356,484	1,336,454	20,030	188,386	
JJ Minnaar	In Office	Full Year	904,736	229,499	675,237	666,533	8,704	-	
SM Mohapi	Resigned	26/08/2021	206,124	-	206,124	206,124	-	-	
JPN Stander	In Office	Full Year	816,694	-	465,815	449,317	16,498	350,879	
WH van Zyl	In Office	Full Year	688,406	185,731	502,675	499,021	3,654	-	
AG Waller	In Office	Full Year	464,344	-	464,344	458,358	5,986	-	
FE Marx	Resigned	26/08/2021	152,470	-	152,470	152,470	-	-	
GL Malherbe	In Office	Full Year	637,972	188,428	449,544	444,986	4,558	-	
JJ Viljoen	In Office	Full Year	626,715	181,729	444,986	444,986	-	-	
Total			10,702,851	1,647,466	7,829,458	7,742,530	86,928	1,225,927	

<sup>\*</sup> Remuneration received from Agribel Holdings Ltd includes VAT where a director is registered for VAT. Agribel Holdings Ltd is not a registered VAT vendor.

# Executive directors' remuneration (company):

		2022			
		Short-term incentive	Long-term		
Executive	Remuneration	bonus	incentive *	expenses	
F Strydom	6,757,628	7,726,075	4,384,549	57,852	
CF Kruger	3,782,425	4,632,847	2,292,868	48,170	
Total	10,540,053	12,358,922	6,677,417	106,022	

<sup>\*</sup> The long-term incentive has not vested as yet and is subject to vesting conditions. The total share-based payment expense recognised for the 2022 financial year relates to three tranches which will vest, depending on vesting conditions being met, on a yearly basis from June 2022 to June 2024.

# Equity-settled share-based payments (company):

	Shares no	t vested *
	2022	2021
	Number	Number
F Strydom	1,629,071	1,544,461
CF Kruger	904,002	856,786
Total	2,533,073	2,401,247

<sup>\*</sup> Included with the number of shares are grants which have not vested at year end.

The total share-based payment expense recognised for the 2022 financial year amounted to R6,7 million (2021: R4,6 million) and relates to 3 tranches (2021: 3 tranches) which will vest, depending on vesting conditions being met, on a yearly basis from June 2022 to June 2024.

# Non-executive directors' remuneration (company):

	2021							
					Total directors'		Travelling and	
			Total	Remuneration			accommo-	Remuneration
			directors'	from Agribel		Remuneration	dation	from
Non-executive	Status	Date	remuneration	Holdings Ltd		from Senwes	expenses	subsidiaries
SF Booysen	In Office	Full Year	962,896	-	962,896	960,485	2,411	-
VJ Klein	In Office	Full Year	587,325	-	431,637	429,084	2,553	155,688
AJ Kruger	In Office	Full Year	962,306	401,056	561,250	557,476	3,774	_
NDP Liebenberg	In Office	Full Year	981,559	280,685	700,874	698,594	2,280	_
JS Marais	In Office	Full Year	785,772	_	426,134	423,095	3,039	359,638
JDM Minnaar	In Office	Full Year	1,639,368	184,243	1,303,878	1,296,383	7,495	151,247
JJ Minnaar	In Office	Full Year	711,104	175,889	535,215	533,594	1,621	_
SM Mohapi	In Office	Full Year	498,322	-	498,322	496,661	1,661	-
JPN Stander	In Office	Full Year	711,551	-	441,629	434,123	7,506	269,922
TF van Rooyen	Resigned	27/08/2020	269,224	76,579	192,645	191,105	1,540	-
WH van Zyl	In Office	Full Year	702,606	177,520	525,086	519,778	5,308	-
AG Waller	In Office	Full Year	365,927	-	365,927	365,927	-	-
FE Marx	Appointed	11/10/2020	184,281	-	184,281	182,964	1,317	-
GL Malherbe	Appointed	12/10/2020	297,191	90,761	206,430	196,875	9,555	-
JJ Viljoen	Appointed	12/10/2020	284,959	87,792	197,167	196,875	292	_
Total			9,944,391	1,474,525	7,533,371	7,483,019	50,352	936,495

#### Executive directors' remuneration (company):

	2021			
		Short-term incentive	Long-term	
Executive	Remuneration	bonus	incentive *	expenses
F Strydom	5,988,240	7,146,060	3,109,089	27,657
CF Kruger	3,629,815	4,241,072	1,495,452	34,229
Total	9,618,055	11,387,132	4,604,541	61,886

<sup>\*</sup> The long-term incentive has not vested as yet and is subject to vesting conditions. The total share-based payment expense recognised for the 2021 financial year relates to 3 tranches which will vest, depending on vesting conditions being met, on a yearly basis from June 2020 to June 2023.

### 26.6 Information on directors' terms of office

For information regarding the non-executive directors, refer to the statutory directors' report (page 11).

**Executive directors** 

 Director
 Service contract expiry date
 Position held

 F Strydom
 31 July 2025
 Chief Executive Officer

 CF Kruger
 31 January 2023
 Chief Financial Officer

Directors' direct and indirect interests in the company:

	COMPANY			
	2022 2021			1
	Number of	% of total	Number of	% of total
	shares	shares	shares	shares
Direct				
Non-executive directors	188,405	0.10%	188,405	0.10%
Executive directors	1,968,026	1.09%	1,556,016	0.86%
Indirect				
Non-executive directors	61,038	0.03%	23,110	0.01%
Executive directors	180,000	0.10%	220,000	0.12%
Total direct and indirect interest	2,397,469	1.33%	1,987,531	1.10%

# 26.7 Directors' direct and indirect interests in the company:

	2022	2	2021	
	Direc	it	Direc	
Name	Shares	%	Shares	%
Non-executive				
AJ Kruger & related parties:	142,386	0.08%	142,386	0.08%
AJ Kruger	132,386	0.07%	132,386	0.07%
Kingston Boerdery CC **	10,000	0.01%	10,000	0.01%
JS Marais	22,500	0.01%	22,500	0.01%
JDM Minnaar and related parties:	20,129	0.01%	20,129	0.01%
JDM Minnaar	7,019	0.00%	7,019	0.00%
Robyn Trust **	823	0.00%	823	0.00%
Lerna Boerdery CC **	1,140	0.00%	1,140	0.00%
JDM Boerdery (Pty) Ltd **	11,147	0.01%	11,147	0.01%
JJ Minnaar	15,198	0.01%	15,198	0.01%
Uitsny Boerdery 999 (Pty) Ltd	15,198	0.01%	15,198	0.01%
WH van Zyl & related parties:	37,928	0.02%	-	0.00%
Thuso Grain (Pty) Ltd **	37,928	0.02%	-	0.00%
GL Malherbe & related parties:	11,302	0.01%	11,302	0.01%
GL Malherbe	9,594	0.01%	9,594	0.01%
Gert Malherbe Boerdery Trust	1,708	0.00%	1,708	0.00%
Executive				
F Strydom <sup>#</sup>	1,855,358	1.03%	1,351,721	0.75%
CF Kruger & related parties:	292,668	0.16%	424,295	0.23%
CF Kruger ^	112,668	0.06%	204,295	0.11%
Family members within defined consanguinity	180,000	0.10%	220,000	0.12%
Subtotal of directors	2,397,469	1.33%	1,987,531	1.10%
Other shareholders *	178,391,839	98.67%	178,801,777	98.90%
TOTAL	180,789,308	100.00%	180,789,308	100.00%

<sup>\*</sup> Other shareholders include indirect shareholding of directors.

Reimagine Agricutture

<sup>\*\*</sup> The directors do not necessarily have a controlling interest in the trusts, CCs and/or companies related to them.

<sup>\*</sup> Shares held in Senwes do not include the 1 629 071 shares granted in terms of the LTI-scheme which have not yet vested. 484 118 shares has vested in terms of the LTI-scheme during the year.

<sup>^</sup> Shares held in Senwes do not include 904 002 shares granted in terms of the LTI-scheme which have not yet vested. 268 373 shares already vested in terms of the LTI-scheme, during the year.

# 27. RECONCILIATION OF PROFIT BEFORE TAX TO CASH FROM OPERATING ACTIVITIES

	GRO	GROUP		COMPANY	
	2022	2021	2022	2021	
	R'm	R'm	R'm	R'm	
Profit before tax	870	749	190	127	
Non-cash adjustments to reconcile profit before tax to net cash flows:	432	144	399	236	
Foreign exchange loss/(profit)	8	1	8	(1)	
Depreciation and amortisation	165	142	82	72	
Non-cash movement in provisions	131	64	99	77	
Finance costs	101	100	219	87	
Finance income	(38)	(20)	(16)	(14)	
Impairment/(reversal of impairment) on investments and loans	4	(6)	-	15	
Profit from joint ventures and associates	(25)	(14)	-	-	
(Profit)/loss on disposal of property, plant and equipment	(1)	(37)	3	(3)	
Impairment of property, plant and equipment and goodwill	62	40	32	-	
Gain on bargain purchase of acquisitions	-	(102)	-	-	
Other operating income: dividends received	-	-	(41)	(3)	
Loss/(gain) on disposal of investment in joint venture	10	(28)	-	-	
Deferred government grant movement through profit or loss	(3)	(3)	-	-	
Equity-settled share-based payment expense	18	7	13	6	
Cash from operating activities	1,302	893	589	363	

# 28. CHANGES IN WORKING CAPITAL

	GROUP		COMPANY	
	2022 2021		2022	2021
	R'm	R'm	R'm	R'm
(Increase)/decrease in inventory	(119)	160	(55)	(96)
(Increase)/decrease in trade and other receivables	(147)	(13)	(74)	567
(Increase)/decrease in inventory held to satisfy firm sales	(37)	95	(36)	71
(Decrease)/increase in trade and other payables	(1,204)	110	(760)	390
(Decrease)/increase in contract liabilities	(10)	21	(11)	21
Increase/(decrease) in interest-bearing current loans	717	(940)	584	(397)
Changes in working capital	(800)	(567)	(352)	556

### 29. TAX PAID

	GR	GROUP		PANY
	2022	2021	2022	2021
	R'm	R'm	R'm	R'm
Tax (payable)/receivable at the beginning of the period	(6)	(15)	8	(15)
Amounts debited in profit or loss	(174)	(165)	(27)	1
Tax movement not through profit or loss due to business combinations	(1)	34	-	=
Tax (receivable)/payable at the end of the period	(1)	6	(21)	(8)
Tax paid	(182)	(140)	(40)	(22)

# 30. ACQUISITION OF PROPERTY, PLANT AND EQUIPMENT

	GROUP		COMPANY	
	2022	2021	2022	2021
	R'm	R'm	R'm	R'm
Land	(12)	(2)	(12)	=
Silos	-	(7)	-	(6)
Buildings and improvements	(53)	(28)	(4)	(17)
Machinery and equipment	(124)	(133)	(83)	(91)
Vehicles	(94)	(16)	(18)	(20)
Heavy vehicles	(11)	(2)	-	-
Total acquisition of property, plant and equipment	(294)	(188)	(117)	(134)
Represented by:	(294)	(188)	(117)	(134)
Acquisition to increase operating capacity	(152)	(61)	(48)	(38)
Acquisition to maintain operating capacity	(131)	(127)	(69)	(96)
Transfer from investment property	(11)	-	-	-

2022: Investment property of Suidwes Holdings (Pty) Ltd transferred to property, plant and equipment (R11 million) during the year and are not included in the acquisition of property, plant and equipment for cash flow purposes.

2021: Assets acquired through the acquisition of Suidwes Holdings (Pty) Ltd and Hinterland Holdings (Pty) Ltd (refer to note 6.1) of R1 billion are not included in the group figures as the acquisition of a subsidiary is disclosed in a separate line on the statement of cash flows.

# 31. PROCEEDS FROM DISPOSAL OF PROPERTY, PLANT AND EQUIPMENT

	GROUP		COMPANY	
	2022	2021	2022	2021
	R'm	R'm	R'm	R'm
Carrying value of assets sold	56	74	29	4
Assets transferred to non-current assets held for sale	(19)	-	(19)	-
Profit/(loss) from disposals	1	37	(3)	3
Proceeds from disposals	38	111	7	7



# 32. OTHER LOANS RECEIVABLE/PAYABLE

			OUP	COM	PANY
	,	2022			2021
	Notes	R'm	R'm	R'm	R'm
Loans from related parties					
Additional loans received from related parties	7.2.1	-	37	-	125
Total repayment of loans from related parties		(32)	(98)	(239)	=
Repayment of loans from related parties	7.2.1	(32)	-	(239)	=
Movement in loans from related parties due to business combination	6.1	-	(98)	-	-
Movement in loans from related parties		(32)	(61)	(239)	125
Loans to related and third parties					
Total loans advanced to related and third parties		-	(17)	-	(1,397)
Loans advanced to related and third parties	7.1.2	-	(17)	-	(4,746)
Impairment reversal of loans		-	-	-	7
Movement in loans advanced to related parties due to business combination	6.1	-	-	-	3,342
Total repayment of additional loans to related and third parties		19	140	257	234
Repayment of loans to related and third parties	7.1.2	17	513	257	251
Adjustments to movements already considered in note 27 and in business combinations		-	-	-	
Impairments of loans		-	-	-	(18)
Movement in repayment of loans to related parties due to business combination	6.1	2	(372)	-	-
Forex		•	(1)	-	1
Movement in loans to related and third parties		19	123	257	(1,163)

### 33. UNUTILISED FUNDING FACILITIES

An unutilised short-term facility of R1,2 billion (2021: R1,3 billion) is available for growth opportunities and unexpected events.

At year-end, Senwes had unpledged commodities and unencumbered assets of R112 million (2021: R27 million) and R5,0 billion (2021: R4,7 billion) respectively.

# 34. CHANGE IN PRESENTATION OF OTHER OPERATING INCOME

During the year, the group adjusted its presentation of other operating income and other statement of comprehensive income line items. The change results in other operating income presented as a separate line on the face of the statement of comprehensive income, due to the significance thereof. Prior to this change in presentation, the group recognised other operating income in different line items on the face of the statement of comprehensive income as indicated below. Other statement of comprehensive income line items were also reviewed and adjusted in terms of appropriate presentation thereof.

The group believes this presentation is preferable as it aligns the nature of transactions and will aid financial analysis. This constitutes a reclassification of amounts to ensure improved presentation and comparability.

The impact of this voluntary change in presentation on the consolidated financial statements is limited to the statement of comprehensive income and the statement of cash flows. The impact on each line item of the consolidated financial statements is as follows:

2022	2021 R'm 5 - (117) (112) (41)	2022 R'm 23 5 (88)	2021 R'm 56 5
(Decrease)/increase in services rendered         (37)           (Decrease)/increase in finance income         -           Decrease in income from sale of goods         (84)           Decrease in revenue         (121)           Increase in cost of sales         (15)           Decrease in gross profit         (136)           Increase in other operating income         128           (Increase)/decrease in distribution, sales and administrative expenses         (6)	5 - (117) (112)	23 5 (88)	56 5
Decrease   / increase in finance income   Compare   Co	(117) (112)	5 (88)	5
Decrease in income from sale of goods  Decrease in revenue Increase in cost of sales Increase in gross profit Increase in other operating income Increase in distribution, sales and administrative expenses  (84)  (121)  (135)  (136)  (136)  (137)  (137)  (138)  (139)	(112)		-
Decrease in revenue (121) Increase in cost of sales (15) Decrease in gross profit (136) Increase in other operating income (128) (Increase)/decrease in distribution, sales and administrative expenses (6)	(112)		(10E)
Increase in cost of sales  Decrease in gross profit Increase in other operating income Increase in distribution, sales and administrative expenses  (Is)  (Increase)/decrease in distribution, sales and administrative expenses	, ,	((0)	(105)
Decrease in gross profit (136) Increase in other operating income 128 (Increase)/decrease in distribution, sales and administrative expenses (6)	(41)	(60)	(44)
Increase in other operating income  (Increase)/decrease in distribution, sales and administrative expenses  (6)		(37)	(37)
(Increase)/decrease in distribution, sales and administrative expenses (6)	(153)	(97)	(81)
	126	63	36
Degrape in exercising profit	10	16	30
Decrease in operating profit	(17)	(18)	(15)
Increase in finance income 19	15	16	14
(Increase)/decrease in finance cost	2	2	1
Net adjustment in profit before tax from operations -	-	-	
Statement of cash flows			
Decrease in cash from operating activities (outflow) (14)	(17)	(18)	(15)
Increase in finance income received (inflow)	15	16	14
(Increase)/decrease in finance costs paid (outflow/inflow) (5)	2	2	1
Net adjustment in net cash flows from operating activities -	_	-	

# 35. STANDARDS ISSUED BUT NOT YET EFFECTIVE

At the reporting date, there are no standards issued but not yet effective which are deemed to have a material impact on the group in future periods.

Reimagine Agriculture

### 36. EVENTS AFTER THE REPORTING PERIOD

### 36.1 The acquisition of John Deere dealerships in Germany

Senwes Ltd ("Senwes") and its subsidiary Senwes Capital (Pty) Limited ("Senwes Capital") acquired three John Deere dealerships and property in Germany for an aggregate purchase consideration of €23,7 million which consideration is variable subject to the levels of operating capital and debt on the closing date of the acquisition. The acquisition is subject to the fulfilment of the suspensive conditions, before being capable of being implemented ("the closing date"). As soon as these conditions have been met and the acquisition implemented, a purchase price allocation ("PPA") will be performed.

The acquisition is aligned to the Senwes strategic philosophy, specifically the strategic pillar of externalisation which brings further opportunities into alternative lower risk jurisdictions. A platform for growth will be created while increasing exposure to other major currencies and decreasing the exposure to the volatile rand.

The three dealerships, with six branches and sub-dealers, will be consolidated in one holding structure with the management and head office located at Sonnewalde, Germany, under the leadership of a local German and highly experienced management team.

#### 36.2 Falcon and Staalmeester merger

Senwes purchased the remaining shares in Staalmeester Agricultural Equipment (Pty) Ltd ("Staalmeester") from the non-controlling shareholder on 1 May 2022. Subsequently, Falcon Agricultural Equipment (Pty) Ltd ("Falcon") acquired the total business operations of Staalmeester as effective from 1 May 2022 in terms of a disposal agreement. The consideration for the asset purchase was R59 million which included the value of the business and the net working capital as a going concern

The consolidated business operations of both parties, which deals in the import and manufacturing of bespoke agricultural equipment, will lead to further unlocking of synergies within the group and avoid any possible duplication of services and expenses.

Except for the above, management is not aware of any events that has occurred from the statement of financial position date and up to the date of this report that require adjustment or disclosure in these annual financial statements.



# **ACCOUNTING POLICY**

# 1. BASIS OF PRESENTATION

The financial statements are prepared on the historical cost basis, except for derivative financial instruments, financial assets and commodity inventory measured at fair value. The carrying values of designated hedged assets and liabilities are adjusted to reflect changes in the fair values resulting from the hedged risks. The financial statements are presented in South African rand terms and all values are rounded to the nearest million (R'm), except where stated otherwise.

#### 1.1 Statement of compliance

The financial statements of Senwes and all its subsidiaries, joint ventures and associates (group) have been prepared in accordance and in compliance with the requirements of International Financial Reporting Standards (IFRS) as issued by the International Accounting Standards Board (IASB), and Interpretations issued by the International Financial Reporting Interpretation Committee (IFRIC) and with those requirements of the South African Companies Act, no 71 of 2008 (as amended), applicable to companies reporting under IFRS.

#### 1.2 Change in accounting policy and disclosures

The accounting policy adopted in the preparation of the consolidated financial statements is consistent with the policy followed in the preparation of the group's annual financial statements for the previous financial year. No new standards have been adopted during the current financial year.

### 1.3 New standards, interpretations and amendments

New interpretations and amendments to standards adopted during the current financial year:

#### · IFRS 16 (Amendments)

Covid-19- Related Rent Concessions

This amendment provides a practical expedient that a lessee can use to elect not to assess whether a rent concession that occurs as a direct consequence of the Covid-19 pandemic represents a lease modification. Effective from 1 June 2020 with early adoption available.

Standards already issued, but not yet effective upon the issuing of the group's financial statements, are listed below. This list contains standards and interpretations issued, which are expected to be applicable at a future date. The intention of the group is to adopt these standards, if applicable, when they become effective:

### • IFRS 10 and IAS 28 (Amendments)

Sale/Contribution of Assets between Investor and its Associate/Joint Venture

Clarification of the accounting treatment when an investor loses control over a subsidiary as a result of a transaction with a joint venture or associate. No date for implementation set yet;

### · IAS 1 (Amendments)

Classification of Liabilities as current or non-current

Previously, IAS 1 required that an entity must have an unconditional right to defer payment, but also required expectation of refinancing/roll-over of obligations to be taken into account in classifying a liability as current or non-current. These requirements were potentially contradictory. The standard is amended to now require that a liability must be classified based on an entity's right to defer payment that exists at the reporting date, irrespective of whether the entity expects to exercise that right or not. If the right to defer payment is conditional, the entity must meet the conditions at the reporting date (even if a lender will not test compliance on this date) to take such a right into account. Effective from 1 January 2023;

# · IFRS 9 (Amendments)

Financial instruments (Annual improvements 2018 - 2020)

Clarification that for purposes of determining whether a financial liability has been modified, the fees to be considered are those between the borrower and lender. The amendment provides clarity on the accounting treatment of fees if the modification is not accounted for as an extinguishment. Effective from 1 January 2022;

# · IAS 37 (Amendments)

Onerous Contracts - Cost of Fulfilling a Contract

Amendment clarifies that the cost of fulfilling a contract, as contemplated in the definition of an onerous contract, refers to costs directly attributable to the contract. This includes incremental costs of fulfilling the contract and also an allocation of other costs that relate directly to fulfilling the contract. The amendment also clarifies that impairment testing should be performed on assets used in fulfilling the contract. Effective from 1 January 2022;

### · IFRS 3 (Amendments)

Reference to the Conceptual Framework

Reference to the Framework updated in the recognition criteria in IFRS 3 with two consequent amendments. Firstly, the amendments indicate that contingent assets acquired in a business combination are not recognised. Secondly, the amendments indicate that an entity should apply the requirement of IAS 37 (and IFRIC 21), as opposed to the Framework, to determine whether liabilities within the scope of that standard are recognised in a business combination. Effective from 1 January 2022;

# · IAS 1 and IFRS Practice Statement 2 (Amendments)

Disclosure of Accounting Policies

Requirement to disclose significant accounting policies to disclosure of material accounting policy information. The amendments provide detailed guidance as to when accounting policy information would be material. The amendments also make it clear that accounting policy information must be entity-specific. Effective from 1 January 2023 with early adoption available;

### · IAS 8 (Amendments)

Definition of accounting estimates

Requirement to disclose significant accounting policies and to disclosure material accounting policy information. The amendments provide detailed guidance as to when accounting policy information would be material. The amendments also make it clear that accounting policy information must be entity-specific. Effective from 1 January 2023 with early adoption available;

# · IFRS 17 Insurance Contracts

Revised standard that prescribes the recognition, measurement, presentation and disclosure of insurance contracts to replace IFRS 4, which was always intended to be an interim standard. IFRS 4 allowed national practice to be followed to account for insurance contracts, while IFRS 17 prescribes a common global standard. Effective from 1 January 2023 with early adoption available;

### · Amendments to IFRS 17

Scope of IFRS 17 narrowed to exclude certain credit card contracts. Additional clarification on separation/aggregation of components of insurance contracts, accounting for contractual service margins, accounting for re-insurance contracts, onerous insurance contracts and presentation/disclosure in respect of insurance contracts. Introduction of accounting for insurance acquisition cash flows;

# Applying IFRS 9 Financial Instruments with IFRS 4 Insurance Contracts (Amendments to IFRS 4) & Extension of the Temporary Exemption from Applying IFRS 9

Temporary exemption to certain insurers not to apply IFRS 9 but rather IAS 39;

### · Amendment of IAS 12: Deferred Tax related to Assets and Liabilities arising from a Single Transaction

The initial recognition exemption is expanded to only apply when the transaction that gives rise to temporary differences at initial recognition does not give rise to equal taxable and deductible temporary differences;

### · IAS 12: Changes to the Income tax rate applicable to companies

A corporate tax rate change was announced during February 2021. This change from 28% to 27% applies to all companies with year ends commencing after 1 April 2022.

The following considers the impact of these announcements on financial reporting in terms of IAS 12 - Income Taxes:

- \* IAS 12.46 requires current tax liabilities and assets for the current an prior periods to be measured at an amount expected to be paid to or recovered from the taxation authorities, using the tax rates (and laws that have been enacted or substantively enacted by the end of the reporting period).
- \* IAS 12.47 states that deferred tax assets and liabilities shall be measured at the tax rates that are expected to apply to the period when the asset is realised or the liability is settled, based on tax rates and tax laws that have been enacted or substantively enacted by the end of the reporting period.

Accordingly, the current tax rate remained at 28% for the 2022 financial year, and the deferred tax assets and liabilities were remeasured at 27%.

The following standards are new or were also amended during the year, but are not likely to have a material impact on the group:

- · Amendments to IFRS 9, IAS 39, IFRS 7, IFRS 4 and IFRS 16, Interest Rate Benchmark Reform Phase 2.
- Amendments to IFRS 16 Covid-19- Related Rent Concessions.

#### 2. SIGNIFICANT ACCOUNTING POLICIES

#### 2.1 Basis of consolidation

The consolidated financial statements comprise of the financial statements of Senwes Limited, its subsidiaries, joint ventures and associates as at 30 April 2022.

Control is achieved when the group is exposed, or has rights to variable returns from its involvement with the investee and has the ability to affect those returns through its power over the investee. Specifically, the group controls an investee if and only if the group has:

- Power over the investee (i.e. existing rights that give it the current ability to direct the relevant activities of the investee);
- Exposure, or rights, to variable returns from its involvement with the investee; and
- The ability to use its power over the investee to affect its returns.

When the group has less than a majority of the voting or similar rights of an investee, the group considers all relevant facts and circumstances in assessing whether it has power over an investee, including:

- The contractual arrangement with the other vote holders of the investee;
- · Rights arising from other contractual arrangements; and
- The group's voting rights and potential voting rights.

The group reassesses whether or not it controls an investee if the facts and circumstances indicate that there are changes to one or more of the three elements of control. Consolidation of a subsidiary begins when the group obtains control over the subsidiary and ceases when the group loses control of the subsidiary. Assets, liabilities, income and expenses of a subsidiary acquired or disposed of during the year are included in the statement of comprehensive income from the date the group gains control until the date the group ceases to control the subsidiary.

Subsidiaries are consolidated from the date of acquisition, being the date on which the group obtains control, and continue to be consolidated until the date when such control ceases. The financial statements of the subsidiaries are prepared for the same reporting period as the holding company, using consistent accounting policies. All intragroup balances, transactions, unrealised gains and losses resulting from intragroup transactions and dividends are eliminated.

The share of total comprehensive income of non-controlling interest within a subsidiary is attributed to the non-controlling interest, even if that results in a deficit balance.

For purchases of additional interests in subsidiaries from non-controlling interests without loss of control, the difference between any consideration paid and the relevant share acquired of the carrying value of net assets of the subsidiary is added to, or deducted from, equity. For disposals of non-controlling interests, differences between any proceeds received and the relevant share of non-controlling interests are also recorded in equity.

Where the group loses control over a subsidiary, it:

- Derecognises the assets (including goodwill) and liabilities of the subsidiary;
- Derecognises the cumulative translation differences recorded in equity;
- Derecognises the carrying amount of any non-controlling interest;
- Reclassifies the share of components previously recognised in other comprehensive income to profit or loss or retained earnings, as appropriate;
- Recognises the fair value of the consideration received;
- · Recognises the fair value of any investment retained; and
- Recognises in profit or loss any difference between the fair value and the net carrying amount of the subsidiary on date of loss of control.

Investments in subsidiaries at company level are shown at cost less any accumulated impairment losses. Where impairments occur, these are accounted for against the relevant class of assets. Upon consolidation, the impairment provisions relating to accumulated losses made will be written back.

#### 2.1.1 Joint ventures

A joint venture is a type of joint arrangement whereby the parties that have joint control of the arrangement have rights to the net assets of the joint venture. Joint control is the contractually agreed sharing of control of an arrangement, which exists only when decisions about the relevant activities require unanimous consent of the parties sharing control. The group's interests in joint ventures are accounted for by applying the equity method. In applying the equity method, account is taken of the group's share of accumulated retained earnings and movements in reserves from the effective dates on which the companies become joint ventures and up to the effective dates of disposal.

Under the equity method, the investment in joint ventures is initially recognised in the statement of financial position at cost. Subsequent to acquisition date the carrying amount of the investment is adjusted with changes in the group's share of net assets of the joint venture. Goodwill relating to the joint venture is included in the carrying amount of the investment and is not amortised or separately tested for impairment. The share of the results of operations of joint ventures is reflected in profit or loss. This is the profit or loss attributable to equity holders of joint ventures and is therefore profit after tax and non-controlling interests in the subsidiaries of the joint ventures. Adjustments are made where the accounting period and accounting policies of joint ventures are not in line with those of the group. Where a change in other comprehensive income of joint ventures was recognised, the group recognises its share of any changes and discloses this, where applicable, in the statement of changes in equity. Unrealised gains and losses resulting from transactions between the group and joint ventures are eliminated to the extent of the interest in joint ventures.

When downstream transactions provide evidence of a reduction in the net realisable value of the assets to be sold or contributed, or of an impairment loss of those assets, those losses shall be recognised in full by the investor. When upstream transactions provide evidence of a reduction in the net realisable value of the assets to be purchased or of an impairment loss of those assets, the investor shall recognise its share in those losses.

Where non-monetary assets are contributed to a joint venture in exchange for an equity interest in the joint venture, the profit or loss recognised shall be the portion of gain or loss attributable to the equity interests of the other venturer. The unrealised gains or losses shall be eliminated against the investment and shall not be presented as deferred gains or losses in the consolidated statement of financial position. Where such contribution lacks commercial substance, the gain or loss is regarded as unrealised and not recognised.

After application of the equity method, the group determines whether it is necessary to recognise an impairment loss on the group's investments in its joint ventures. The group determines at each reporting date whether there is any objective indicators that the investments in joint ventures are impaired. If this is the case the group calculates the amount of impairment as the difference between the recoverable amount of joint ventures and its carrying value and recognises the amount in profit or loss.

Upon loss of joint control over the joint venture, the group measures and recognises any remaining investment at its fair value. Any difference between the carrying amount of the joint venture upon loss of joint control and the fair value of the retained investment and proceeds from disposal, is recognised in profit or loss.

The company's investments in joint ventures are accounted for at cost.

#### 2.1.2 Associates

The group's investments in its associates are accounted for using the equity method of accounting. An associate is an entity in which the group has significant influence. Significant influence is the power to participate in the financial and operating policy decisions of the investee, but is not control or joint control over those policies.

Acquisition of shares in investments is reflected as financial assets at fair value through other comprehensive income until significant influence is obtained in that investment, thereafter that investment is recognised as an associate.

Under the equity method, the investment in the associate is initially recognised in the statement of financial position at cost. Subsequent to acquisition date the carrying amount of the investment is adjusted with the post-acquisition changes in the group's share of net assets of the associate. Goodwill relating to the associate is included in the carrying amount of the investment and is not amortised or separately tested for impairment. The share of the results of operations of associates is reflected in profit or loss. This is the profit or loss attributable to equity holders of associates and is therefore profit after tax and non-controlling interests in the subsidiaries of the associates. Adjustments are made where the accounting period and accounting policies of associates are not in line with those of the group. Where a change in other comprehensive income of associates was recognised, the group recognises its share of any changes and discloses this, where applicable, in the statement of changes in equity. Unrealised gains and losses resulting from transactions between the group and associates are eliminated to the extent of the interest in associates.

After application of the equity method, the group determines whether it is necessary to recognise an impairment loss on the group's investment in its associates. The group determines at each reporting date whether there is any objective evidence that the investments in associates are impaired. If this is the case the group calculates the amount of impairment as the difference between the recoverable amount of associates and its carrying value and then recognises the amount in profit or loss.

Upon loss of significant influence over associates, the group measures and recognises any retaining investment at its fair value. Any difference between the carrying amount of associates upon loss of significant influence and the fair value of the retained investments and proceeds from disposal, is recognised in profit or loss.

#### 2.1.3 Business combinations

Business combinations are accounted for using the acquisition method. The cost of an acquisition is measured as the aggregate of the consideration transferred measured at acquisition date fair value and the amount of any non-controlling interests in the acquiree. For each business combination, the group elects whether to measure the non-controlling interests in the acquiree at fair value or at the proportionate share of the acquiree's identifiable net assets. Acquisition-related costs are expensed as incurred and included in administrative expenses.

When the group acquires a business, it assesses the financial assets and liabilities assumed for appropriate classification and designation in accordance with the contractual terms, economic circumstances and pertinent conditions as at the acquisition date. This includes the separation of embedded derivatives in host contracts by the acquiree.

If the business combination is achieved in stages, any previously held equity interest is remeasured at its acquisition date fair value and any resulting gain or loss is recognised in profit or loss. It is then considered in the determination of goodwill.

Any contingent consideration to be transferred by the acquirer will be recognised at fair value at the acquisition date. Contingent consideration classified as an asset or liability that is a financial instrument and within the scope of IFRS 9 Financial Instruments, is measured at fair value with changes in fair value recognised in profit or loss. If the contingent consideration is not within the scope of IFRS 9 Financial Instruments, it is measured in accordance with the appropriate IFRS. Contingent consideration that is classified as equity is not remeasured and subsequent settlement is accounted for within equity.

Goodwill is initially measured at cost, being the excess of the aggregate of the consideration transferred and the amount recognised for non-controlling interests, and any previous interest held, over the net identifiable assets acquired and liabilities assumed. If the fair value of the net assets acquired is in excess of the aggregate consideration transferred, the group reassesses whether it has correctly identified all of the assets acquired and all of the liabilities assumed and reviews the procedures used to measure the amounts to be recognised at the acquisition date. If the reassessment still results in an excess of the fair value of net assets acquired over the aggregate consideration transferred, then the gain is recognised in profit or loss.

After initial recognition, goodwill is measured at cost less any accumulated impairment losses. For the purpose of impairment testing, goodwill acquired in a business combination is, from the acquisition date, allocated to each of the group's cash-generating units that are expected to benefit from the combination, irrespective of whether other assets or liabilities of the acquiree are assigned to those units.

Where goodwill has been allocated to a cash-generating unit and part of the operation within that unit is disposed of, the goodwill associated with the disposed operation is included in the carrying amount of the operation when determining the gain or loss on disposal. Goodwill disposed in these circumstances is measured based on the relative values of the disposed operation and the portion of the cash-generating unit retained.

#### Transactions under common control

A business combination involving entities or businesses under common control is a business combination in which all of the combining entities or businesses are ultimately controlled by the same party or parties both before and after the business combination, and that control is not transitory.

Where a business is obtained through common control, the assets and liabilities will be reflected at their carrying amount on acquisition date and not at fair value. No 'new' goodwill is recognised as a result of the common control transaction, except for existing goodwill relating to either of the combining entities. Any difference between the consideration paid/transferred and the equity 'acquired' is reflected within equity.

#### 2.1.4 Fair value measurements

The group measures financial instruments, such as derivatives and certain inventory, such as grain commodity at fair value at each statement of financial position date. Also, fair values of financial instruments measured at amortised cost are disclosed in note 7.1.2, 7.2.1, 7.2.2, 7.2.3 and 7.2.5.

Fair value is the price that would be received to sell an asset or paid to transfer a liability in an orderly transaction between market participants at the measurement date. The fair value measurement is based on the presumption that the transaction to sell the asset or transfer the liability takes place either:

- · In the principal market for the asset or liability, or
- In the absence of a principal market, in the most advantageous market for the asset or liability. The principal or the most advantageous market must be accessible to the group.

The fair value of an asset or a liability is measured using the assumptions that market participants would use when pricing the asset or liability, assuming that market participants act in their economic best interest.

A fair value measurement of a non-financial asset takes into account a market participant's ability to generate economic benefits by using the asset in its highest and best use or by selling it to another market participant who would use the asset in its highest and best use.

The group uses valuation techniques that are appropriate in the circumstances and for which sufficient data are available to measure fair value, maximising the use of relevant observable inputs and minimising the use of unobservable inputs.

All assets and liabilities for which fair value is measured or disclosed in the financial statements are categorised within the fair value hierarchy, described as follows, based on the lowest level input that is significant to the fair value measurement as a whole:

- · Level 1 Quoted (unadjusted) market prices in active markets for identical assets or liabilities.
- Level 2 Valuation techniques for which the lowest level input that is significant to the fair value measurement is directly or indirectly observable.
- Level 3 Valuation techniques for which the lowest level input that is significant to the fair value measurement is unobservable.

For assets and liabilities that are recognised in the financial statements on a recurring basis, the group determines whether transfers have occurred between levels in the hierarchy by reassessing categorisation (based on the lowest level input that is significant to the fair value measurement as a whole) at the end of each reporting period.

For the purpose of fair value disclosures, the group has determined classes of assets and liabilities on the basis of the nature, characteristics and risks of the asset or liability and the level of the fair value hierarchy as explained above

#### 2.2 Foreign currencies

#### 2.2.1 Functional and presentation currency

Items included in the financial statements are measured using the currency of the primary economic environment in which the business operates (functional currency). The financial statements are presented in South African rand, which is the company's and group's functional and presentation currency.

#### 2.2.2 Foreign transactions

Transactions in foreign currencies are converted at spot rates applicable on the transaction dates. Monetary assets and/or liabilities in foreign currencies are converted to rand at spot rates applicable at the reporting date. Exchange differences arising on settlement or recovery of such transactions are recognised in profit or loss.

#### 2.2.3 Foreign operations

The results and financial position of all group entities (none of which has the currency of a hyper-inflationary economy) that have a functional currency different to the group's presentation currency, are translated into the presentation currency as follows:

- Assets and liabilities at the closing exchange rate at the reporting date;
- Income and expense items are translated at the average exchange rates (unless this average is not a reasonable
  approximation of the cumulative effect of the rates prevailing on the transaction dates, in which case income and
  expenses are translated at the dates of the transactions); and
- All resulting exchange differences are recognised in other comprehensive income.

On disposal of foreign operations, the component of other comprehensive income relating to that particular foreign operation is reclassified out of other comprehensive income. Goodwill and fair value adjustments arising from the acquisition of a foreign entity are treated as assets and liabilities of the foreign entity and translated at the closing rate at the reporting date.

#### 2.3 Property, plant and equipment

Property, plant and equipment are held with a view to generate economic benefit from it for more than one period of use in the production or supply of goods or services or for administrative purposes and are not acquired for resale purposes.

All property, plant and equipment items are initially recognised at cost. Thereafter it is measured with reference to the cost of the asset less accumulated depreciation and accumulated impairments.

- The cost of property, plant and equipment includes the following: purchase price including import duties, non-refundable purchase taxes and costs directly attributable to bringing an asset to the location and condition necessary to operate as intended by management, less trade discounts and rebates.
- Property, plant and equipment with a cost of more than R7 000 are capitalised, while assets with a cost of less than R7 000 are written off against operating profit.
- Profits and losses on sale of property, plant and equipment are calculated on the basis of their carrying values and are accounted for in operating profit.
- With the replacement of a part of an item of property, plant and equipment, the replaced part is derecognised. The replacement part shall be recognised according to the recognition criteria as an individual asset with specific useful life and depreciation.

The carrying values of property, plant and equipment are considered for impairment when the events or changes in circumstances indicate that the carrying values are no longer recoverable from its future use or realisation of the assets.

Depreciation is calculated on a fixed percentage basis over the expected useful life at the following rates:

	%	
Land	_	
Silos	2,85	
Buildings and improvements	2,5 - 10	
Plant and equipment	7,5-33,3	
Vehicles	20 - 33,3	
Heavy vehicles	*	

<sup>\*</sup> Heavy vehicles are depreciated at 40%, 30%, 20% and 10% per annum over a 4 year period.

Depreciation begins when an asset is available for use, even if it is not yet brought into use. Each part of an item of property, plant and equipment with a cost which is significant in relation to the total cost of the item, is depreciated separately. Land is not depreciated as it is deemed to have an unlimited life.

The useful life method of depreciation and residual value of property, plant and equipment are reviewed at each reporting date and adjusted prospectively, if appropriate. The evaluations in respect of the useful life and residual value of assets can only be determined accurately when items of property, plant and equipment approach the end of their lives. Useful life and residual value evaluations can result in an increased or decreased depreciation expense. If the residual value of an asset equals its carrying amount, the asset's depreciation charge is nil, unless and until its residual value subsequently decreases to an amount below the asset's carrying amount.

#### 2.4 Intangible assets

Intangible assets acquired separately are measured on initial recognition at cost. The cost of intangible assets acquired in a business combination is their fair value at the date of acquisition. Following initial recognition, intangible assets are carried at cost less any accumulated amortisation and accumulated impairment losses. Internally generated intangibles, excluding capitalised development costs, are not capitalised and the related expenditure is reflected in profit or loss in the period in which the expenditure is incurred.

The useful lives of intangible assets are assessed as either finite or indefinite.

Intangible assets with finite lives are amortised over the useful economic life and assessed for impairment whenever there is an indication that the intangible asset may be impaired. The amortisation period and the amortisation method for an intangible asset with a finite useful life are reviewed at least at the end of each reporting period. Changes in the expected useful life or the expected pattern of consumption of future economic benefits embodied in the asset are considered to modify the amortisation period or method, as appropriate, and are treated as changes in accounting estimates. The amortisation expense on intangible assets with finite lives is recognised in the statement of profit or loss in the expense category that is consistent with the function of the intangible assets.

An intangible asset is derecognised upon disposal (i.e. at the date the recipient obtains control) or when no future economic benefits are expected from its use or disposal. Any gain or loss arising upon derecognition of the asset (calculated as the difference between the net disposal proceeds and the carrying amount of the asset) is included in the statement of profit or loss.

#### Intellectual property

The group acquired intellectual property (IP) relating to an invention of laser-based volume measuring devices which the seller has developed on behalf of, and with the assistance of Senwes.

#### Brandnames, patents, trademarks and other rights

The group acquired and recognised brandnames, patents, trademarks and other rights in the business combinations of the Suidwes Group.

#### Customer relationships

The group acquired and recognised customer relationships in the business combinations of the Hinterland and Suidwes Groups.

#### Supplier agreements

The group acquired and recognised supplier agreements in the business combination of the Suidwes Group. The agreements contain an evergreen clause which results in an indefinite useful life as indicated below.

#### Accreditation

The group recognised a SANAS accreditation in the business combinations of the Suidwes Group.

A summary of the policies applied to the group's intangible assets is, as follows:

Intellectual property

Useful life Finite (10 years)

Amortisation method used Amortised on a straight-line basis over the period of the patent

Internally generated or acquired Acquired

Brandnames, patents, trademarks and other rights

Useful life Finite (10 years)

Amortisation method used Amortised on a straight-line basis over the useful life

Internally generated or acquired Acquired

Customer relationships

Useful life Finite (10 years)

Amortisation method used Amortised on a straight-line basis over the useful life

Internally generated or acquired Acquired

Supplier agreements

Useful life Indefinite
Amortisation method used No amortisation
Internally generated or acquired Acquired

Accreditation

Useful life Finite (5 years)

Amortisation method used Amortised on a straight-line basis over the useful life

Internally generated or acquired Acquired

#### 2.5 Investment property

Investment property is land and buildings held to earn rentals or for capital appreciation or both. Investment property is recognised as an asset when and only when it is probable that the future economic benefit associated with the investment property will be the business and the investment property cost can be measured reliably.

Investment properties are initially recognised at cost, including transaction costs. Depreciation is calculated using the straight-line method to reduce their cost to their residual values over their estimated useful life. Land is not depreciated. Investment properties depreciation methods, residual values and useful life are reviewed, and adjusted if appropriate, at the end of each reporting period.

Investment properties are derecognised either when they have been disposed of or when the investment property is permanently withdrawn from use and no future economic benefit is expected from its disposal. The difference between the net disposal proceeds and the carrying amount of the asset is recognised in the statement of comprehensive income in the period of derecognition.

Transfers are made to/(from) investment property only when there is a change in use. If owner-occupied property becomes an investment property, the company accounts for it in accordance with property, plant and equipment up to the date of change.

Under certain circumstances, it is difficult to distinguish between investment property and property occupied by the owner. In such circumstances, the criteria are to distinguish based on the existing occupation and purpose of the property.

#### 2.6 Leases

The group assesses at contract inception whether a contract is, or contains, a lease. That is, if the contract conveys the right to control the use of an identified asset for a period of time in exchange for consideration.

#### Group as a lessee

The group applies a single recognition and measurement approach for all leases, except for short-term leases and leases of low-value assets. The group recognises lease liabilities to make lease payments and right-of-use assets representing the right to use the underlying assets.

#### i) Right-of-use assets

The group recognises right-of-use assets at the commencement date of the lease (i.e., the date the underlying asset is available for use). Right-of-use assets are measured at cost, less any accumulated depreciation and impairment losses, and adjusted for any remeasurement of lease liabilities. The cost of right-of-use assets includes the amount of lease liabilities recognised, initial direct costs incurred, and lease payments made at or before the commencement date less any lease incentives received. Right-of-use assets are depreciated on a straight-line basis over the shorter of the lease term and the estimated useful lives of the assets, as follows:

Buildings and improvements
Plant and machinery
Motor vehicles and other equipment
3 to 15 years
3 to 5 years

If ownership of the leased asset transfers to the group at the end of the lease term or the cost reflects the exercise of a purchase option, depreciation is calculated using the estimated useful life of the asset.

The right-of-use assets are also subject to impairment. Refer to accounting policy note 3.8 for the impairment of non-financial assets.

#### ii) Lease liabilities

At the commencement date of the lease, the group recognises lease liabilities measured at the present value of lease payments to be made over the lease term. The lease payments include fixed payments (including in substance fixed payments) less any lease incentives receivable, variable lease payments that depend on an index or a rate, and amounts expected to be paid under residual value guarantees. The lease payments also include the exercise price of a purchase option reasonably certain to be exercised by the group and payments of penalties for terminating the lease, if the lease term reflects the group exercising the option to terminate. Variable lease payments that do not depend on an index or a rate are recognised as expenses (unless they are incurred to produce inventories) in the period in which the event or condition that triggers the payment occurs.

In calculating the present value of lease payments, the group uses its incremental borrowing rate at the lease commencement date because the interest rate implicit in the lease is not readily determinable. After the commencement date, the amount of lease liabilities is increased to reflect the accretion of interest and reduced for the lease payments made. In addition, the carrying amount of lease liabilities is remeasured if there is a modification, a change in the lease term, a change in the lease payments (e.g., changes to future payments resulting from a change in an index or rate used to determine such lease payments) or a change in the assessment of an option to purchase the underlying asset.

#### iii) Short-term leases and leases of low-value assets

The group applies the short-term lease recognition exemption to its short-term leases of land and buildings and plant and equipment (i.e., those leases that have a lease term of 12 months or less from the commencement date and do not contain a purchase option). It also applies the lease of low-value assets recognition exemption to leases of land and buildings and plant and equipment that are considered to be low-value. Lease payments on short-term leases and leases of low value assets are recognised as expense on a straight-line basis over the lease term.

### 2.7 Inventory

Inventory represents assets held for resale in the normal course of business, to produce assets for sale, or for use in production processes, or the rendering of services. Included in cost of inventory are the cost price, production costs and any costs incurred in bringing the inventory to its current position and condition, ready for the intended purpose. Cost of inventory does not include interest, which is accounted for as an expense in the period when incurred.

Included in cost of production are costs directly attributable to units produced, direct costs such as direct wages and salaries, variable overheads, as well as the systematic allocation of fixed production overheads based on the normal capacity of the production facility.

Cost of inventory items is determined in accordance with the weighted average cost method, unless it is more appropriate to apply another basis on account of the characteristics, nature and use of the inventory. Cost of inventory is determined as follows:

Merchandise, processed goods, consumables and other commodities

- Weighted average cost price

Mechanisation whole goods and vehicles

- Purchases price

Grain commodities

- At fair value

Inventory is valued at the lower of cost or net realisable value. Net realisable value is the estimated selling price in the normal course of business, less estimated costs necessary to conclude the sale.

#### 2.8 Inventory held to satisfy firm sales

Inventory held to satisfy firm sales represent inventory purchases on behalf of third parties in respect of agricultural produce received from producers, which are payable by the third party on delivery of such agricultural produce to them. This includes sales in terms of sales contracts secured by inventory. Refer to note 12 for measurement.

#### 2.9 Taxes

#### Current income tax

Current income tax assets and liabilities for the current period are measured at the amount expected to be recovered from or paid to the taxation authorities. The tax rates and tax laws used to compute the amount are those that are enacted or substantively enacted, at the reporting date in the countries where the group operates and generates taxable income.

Current income tax shall be recognised outside profit and loss if the tax relates to items, in the same or different period, outside profit or loss. Therefore if items are recognised in other comprehensive income the current tax should be recognised in other comprehensive income and if items are recognised directly in equity the current tax should be recognised directly in equity.

Management periodically evaluates positions taken in the tax returns with respect to situations in which applicable tax regulations are subject to interpretation and establish provisions where appropriate.

Tax receivables and tax payables are offset if a legally enforceable right exists to set off the recognised amounts and if there is an intention to settle on a net basis.

#### Deferred tax

Provision is made for deferred tax using the liability method on temporary differences arising between the tax base of assets and liabilities and their carrying values for purposes of financial reporting, at the tax rates that are expected to apply in the year when the asset is realised or the liability is settled, applying the tax rate enacted at the reporting date. The liability for deferred tax or deferred tax assets is adjusted for any changes in the income tax rate.

Deferred tax assets arising from all deductible temporary differences are limited to the extent that probable future taxable income will be available against which the temporary differences can be charged.

The carrying amounts of deferred income tax assets are reviewed at each reporting date and reduced to the extent that it is no longer probable that sufficient taxable profit will be available to allow all or part of the deferred income tax asset to be utilised. Unrecognised deferred income tax assets are reassessed at each reporting date and are recognised to the extent that it has become probable that future taxable income will allow the deferred tax asset to be recovered.

Deferred tax shall be recognised outside profit and loss if the tax relates to items, in the same or different period, outside profit or loss. Therefore if items are recognised in other comprehensive income the deferred tax should be recognised in other comprehensive income and if items are recognised directly in equity the deferred tax should be recognised directly in equity.

Deferred tax assets and deferred tax liabilities are offset if a legally enforceable right exists to set off current tax assets against current income tax liabilities and the deferred taxes relate to the same taxable entity and the same taxation authority.

#### Value added tax

Revenue, expenses and assets are recognised net of the amount of value added tax except:

- Where the value added tax incurred on a purchase of assets or services is not recoverable from the taxation authority, in which case the value added tax is recognised as part of the expense item as applicable; and
- Receivables and payables that are stated with the amount of value added tax included.

The net amount of value added tax recoverable from, or payable to the taxation authority is included as part of receivables or payables in the statement of financial position.

#### 2.10 Post-employment benefits

#### 2.10.1 Retirement liability

The retirement liability comprises a defined contribution fund registered in terms of the Pension Funds Act, 1956, and the assets are administered separately by trustees. Funding is in terms of conditions of employment by means of contributions by the company, participating subsidiaries, as well as employees. Contributions are recognised in profit or loss in the period in which the employees rendered the related services. As the funds are defined contribution funds, any underfunding that may occur when the value of the assets decrease below that of the contributions, is absorbed by the employees by means of decreased benefits. The group therefore has no additional exposure in respect of the retirement liability.

#### 2.11 Employee benefits

#### Short-term

Short-term employee benefits are employee benefits (other than termination benefits) that are expected to be settled wholly before twelve months after the end of the annual reporting period in which the employees render the related services.

These include normal benefits such as salaries, wages, paid leave, paid sick leave, profit-sharing and other bonuses as well as fringe benefits in respect of existing employees, and are charged to profit and loss in the period in which they occurred.

An accrual is raised for the expected costs of incentive bonuses where a legal or constructive obligation exists, an accurate estimate of the obligation can be made and the obligation is expected to be settled within twelve months after the end of the period in which the employees rendered the related services.

An accrual is raised for the undiscounted expected cost of the obligation where the obligation is due to be settled within twelve months after the end of the period in which the employees rendered the related employee services. The provision is for both normal leave days and long-service leave days accumulated, converted to a rand value at year-end, based on the cash equivalent thereof. The required adjustment is recognised in profit or loss.

An accrual is raised for normal thirteenth cheque bonuses accrued, as a pro rata-payout is made where resignation occurs prior to the employee's normal elected date of payout.

#### Long-term

The distinction between short-term and other long-term employee benefits is based on the expected timing of settlement rather than the employee's entitlement to the benefits.

These include a leave accrual in respect of existing employees where leave is not expected to be settled wholly within 12 months. Long-term leave is based on historical leave taken.

#### **Termination benefits**

An entity shall recognise a liability and expense for termination benefits at the earlier of when the entity can no longer withdraw the offer of those benefits and when the entity recognises the costs for a restructuring that involves the payment of termination benefits.

#### Share-based payments

#### **Equity-settled share-based payments**

The scheme will be a forfeitable share award scheme, where shares will be forfeited where future service and performance conditions are not met. The fair value of the shares granted are determined by using the market value of the shares on grant date adjusted with the present value of dividends not entitled to. The grant date is the date at which the entity and the participant agree to a share-based payment arrangement. The share-based payment expense will be recognised over the vesting period. The vesting period includes the service requirement attached to an award. The above expense will therefore be recognised and spread over the period from the grant date to the vesting date. The length of this period will vary from tranche to tranche.

Where the employees are employed by a subsidiary of the Senwes Group, this company would be the entity receiving the services, and would have to account for the transaction as an equity-settled share-based payment, with a corresponding increase in capital contributed by Senwes. Senwes would be the settling entity that needs to account for the transaction as equity-settled, as it settles the transaction in its own shares with an increase in its investment in the subsidiary. As the shares vest, the investment will be converted to an interest-bearing loan, interest will be charged at a market related rate.

#### 2.12 Revenue recognition

Revenue includes income earned from the sale of goods, income from commodity trading, income from services rendered, commission income, interest and dividend income. Interest received as a result of credit extension is also stated as revenue but only to the extent that collection is reasonably assured. Revenue is recognised to depict the transfer of promised goods or services to customers in an amount that reflects the consideration to which the entity expects to be entitled in exchange for those goods or services, net of any discounts, rebates and related taxes. The group assesses its revenue agreements in order to determine if it is acting as a principal or agent. Intragroup sales are eliminated on consolidation.

#### Revenue from contracts with customers

#### Services rendered

Storage and handling of grain

As a customer cannot benefit separately from either handling or storage on its own or together with other readily available resources, handling and storage constitutes a single performance obligation.

This performance obligation is satisfied by Senwes over a period of time as the customer receives and consumes the benefit of being able to store the product at the silo.

As the customer pays for specific activities to be performed, an output based method to measure the completion of the service is appropriate. This entails that revenue is recognised on the basis of the value of services transferred to date relative to the total service promised.

Revenue from handling is currently recognised on a fixed ratio-basis, which is derived from the costs and efforts of loading the product compared to withdrawing it from the silo.

Revenue from storage is recognised as the grain is stored over time.

#### Processing of grain

Senwes processes grain on behalf of a counter party. This process includes various actions, i.e.:

- · Quality control of grain;
- · Fumigation of seed;
- · Processing to predetermined condition (including cleaning);
- · Packing of processed seed;
- · Protection of seed: and
- · Storage of seed.

The primary performance obligation (cleaning) is performed at a point in time once the cleaning process has been completed, based on the following indicators:

- The client only benefits from the processing upon completion.
- · Senwes only has a right to be paid once processing has been completed.
- Senwes only transfers physical possession of the product which value has been enhanced back to the client once processing is completed.

Thus, the full revenue from the transaction price is recognised upon completion of the processing activity by Senwes.

#### Commission received

Commission is received on the procurement and sale of grain.

Revenue is recognised at the point in time when grain is delivered.

#### Servicing of equipment

The customer is charged for time spent, parts and consumables. If it is not possible to complete the service due to work beyond the initial scope, the client is liable for the charges for additional time spent and materials used to the point when the service ceases.

If the service does not take a significant period of time to perform, the revenue will be recognised when the service is completed. If the service does however, take a significant amount of time, revenue will be recognised as the customer's asset is enhanced and Senwes obtains a right to receive payment.

#### Credit initiation fees

The client pays Senwes the initial fee to perform certain necessary work and to prepare loan documentation.

The performance obligation is fulfilled at a specific point in time, as opposed to over a period of time. This point in time is when all the procedures to put the loan agreement in place, have been completed.

#### Management fees

Senwes will enter into instalment agreements with clients and conclude the related security in respect of such agreements. Following the conclusion of this agreement Senwes may, subject to the approval of the counterparty, sell its rights and obligations from this transaction to the counterparty by assignment.

Senwes is appointed by the counterparty to administer the accounts and collect the amounts due to the counterparty, in the capacity as an agent, in respect of the transaction assigned.

This performance obligation is satisfied by Senwes over a period of time as the counterparty receives and consumes the benefit from the service as it is being performed.

The counterparty pays Senwes a monthly management fee based on a percentage of the average account balances administered for the duration of the month. The management fee constitutes the revenue stream.

Revenue is recognised on a monthly-basis, which is derived from the agreement between the parties.

#### Service level agreement income ("SLA")

Senwes performs certain administrative duties to it subsidiaries, joint ventures and associates.

The performance obligation is satisfied by Senwes over a period of time as the customer receives and consumes the benefit from the service as it is being performed.

As the customer pays for specific activities to be performed, an output-based method to measure the completion of the service is appropriate. This entails that revenue is recognised on the basis of the value of services transferred to date relative to the total service promised.

Revenue from SLA is currently recognised on a fixed monthly basis, which is derived from the SLA agreement between the parties.

#### Precision farmina income

Senwes make GPS signals available to customers for a specified period.

Revenue is recognised over the period of the agreement, which may be terminated by either party at one month's notice.

The customer simultaneously receives and consumes the benefit as the service obligation is performed by Senwes.

#### Laboratory services

Revenue is received on the supply of laboratory services to customers.

The performance obligation is fulfilled at a specific point in time, as opposed to over a period of time. This point in time is when all the procedures to render the service, have been completed.

#### Brokarage services

Revenue includes insurance commissions and fees for services rendered.

Revenues will generally be recognised at a point in time upon the effective date of the underlying policy (or policies), to depict the transfer of goods or services to customers in an amount that reflects the consideration to which the company expects to be entitled in exchange for those goods or services.

#### Income from sale of goods

Sale of whole goods/parts without warranty

Senwes supplies specified equipment or parts to the customer. No warranty or guarantee is provided.

Revenue is recognised at a point in time when control of the asset is transferred to the customer.

The timing of revenue recognition depends on when the ability to direct the use and obtain the benefits from the asset transfers to the customer. This in turn depends on the terms of the sale (delivery terms, timing of the transfer of risk, etc.).

This may be demonstrated by and will depend on the circumstances as evidenced by a combination of the following:

- When the customer becomes liable to make payment for the equipment;
- · When legal title to the equipment passes to the customer;
- When physical possession passes to the customer;
- · When the significant risks and rewards of ownership pass to the customer; and
- When the customer has accepted the asset.

Sale of whole goods/parts with John Deere warranty

Revenue terms, conditions and recognition criteria are the same as above except for the warranty provided.

The warranty is provided by John Deere and administered by Senwes.

As the warranty obligation is on John Deere, Senwes does not recognise any provision for the costs involved with this liability.



Trade in fuel, meat, vehicles, raisins, cattle hides and sheep skins

Revenue relating to the sale of these products are measured at the transaction price which is the amount of consideration that the group expects to be entitled to in exchange for the products provided. Revenue from the sale of these goods is recognised when the goods are delivered and have been accepted by customers.

#### Sale of pesticides and fertiliser

Revenue relating to the sale of these products are measured at the transaction price which is the amount of consideration that the group expects to be entitled to in exchange for the products provided. Revenue from the sale of these goods is recognised when the goods are delivered and have been accepted by customers.

#### Revenue from other sources

#### Interest income

Interest income on all financial instruments measured at amortised cost is recorded using the effective interest rate (EIR) method. EIR is the rate that exactly discounts the estimated future cash payments or receipts over the expected life of the financial instrument or a shorter period, where appropriate, to the net carrying amount of the financial asset or liability. Interest income is included in finance income in the statement of profit or loss.

As finance is provided continuously, the service obligation is performed over a period of time and as the client receives the benefit from the services as it is being performed.

Interest accrues daily and is recognised on a monthly-basis.

#### Investment income

Dividends received

Dividends received from investments are recognised when the shareholders' right to receive payment is established.

Interest income other than revenue

Refer to the "Interest income" accounting policy above. Interest income other than revenue relates to interest income earned by the group which does not arise in the course of the group's ordinary activities.

#### Income from commodity trading

Agency agreement sales

The customer has the ability to direct the use of, and obtain substantially all the remaining benefits, from the commodity from the date of delivery at the premises specified by the purchaser. At this stage the purchaser can determine whether and when to sell or store the commodities. This service condition includes the delivery of the grain and does not constitute a separate revenue stream.

Income is recognised at the time of delivery.

#### Ex-silo commodity sales

The purchaser has the ability to direct the use of, and obtain substantially all the remaining benefits, from the commodity from the date of withdrawal. At this stage the purchaser can determine whether and when to sell or store the commodities.

Income is recognised at the time of withdrawal.

#### 2.13 Financial instruments

#### 2.13.1 Financial assets:

#### Initial recognition and measurement

Financial assets are classified, at initial recognition, as subsequently measured at amortised cost, fair value through other comprehensive income (OCI), and fair value through profit or loss.

The classification of financial assets at initial recognition depends on the financial asset's contractual cash flow characteristics and the group's business model for managing them. With the exception of trade receivables that do not contain a significant financing component or for which the group has applied the practical expedient, the group initially measures a financial asset at its fair value plus, in the case of a financial asset not at fair value through profit or loss, transaction costs. Trade receivables that do not contain a significant financing component or for which the group has applied the practical expedient are measured at the transaction price determined under IFRS 15

In order for a financial asset to be classified and measured at amortised cost or fair value through OCI, it needs to give rise to cash flows that are 'solely payments of principal and interest (SPPI)' on the principal amount outstanding. This assessment is referred to as the SPPI test and is performed at an instrument level.

The group's business model for managing financial assets refers to how it manages its financial assets in order to generate cash flows. The business model determines whether cash flows will result from collecting contractual cash flows, selling the financial assets, or both.

Purchases or sales of financial assets that require delivery of assets within a time frame established by regulation or convention in the market place (regular way trades) are recognised on the trade date, i.e., the date that the group commits to purchase or sell the asset.

#### Subsequent measurement

For purposes of subsequent measurement, financial assets are classified in four categories:

- Financial assets at amortised cost (debt instruments);
- Financial assets at fair value through OCI with recycling of cumulative gains and losses (debt instruments);
- Financial assets designated at fair value through OCI with no recycling of cumulative gains and losses upon derecognition (equity instruments); and
- Financial assets at fair value through profit or loss.

#### 2.13.1.1 Loans and receivables

The group measures loans and receivables at amortised cost if both of the following conditions are met:

- The financial asset is held within a business model with the objective to hold financial assets in order to collect contractual cash flows; and
- The contractual terms of the financial asset give rise on specified dates to cash flows that are solely payments of principal and interest on the principal amount outstanding.
  - Financial assets at amortised cost are subsequently measured using the effective interest (EIR) method and are subject to impairment. Gains and losses are recognised in profit or loss when the asset is derecognised, modified or impaired.

#### 2.13.1.2 Financial assets at fair value through other comprehensive income

Upon initial recognition, the group can elect to classify irrevocably its equity investments as equity instruments designated at fair value through OCI when they meet the definition of equity under IAS 32 Financial Instruments: Presentation and are not held for trading. The classification is determined on an instrument-by-instrument basis.

Gains and losses on these financial assets are not recycled to profit or loss upon derecognition. Dividends are recognised as other income in the statement of profit or loss when the right of payment has been established, except when the group benefits from such proceeds as a recovery of part of the cost of the financial asset, in which case, such gains are recorded in OCI. Equity instruments designated at fair value through OCI are not subject to impairment assessment.

The group elected to classify irrevocably its non-listed equity investments under this category.

#### Derecognition

Financial assets are derecognised when:

- · The right to receive cash flow from investments expires; or
- The group has transferred its rights to receive cash flows from the asset or has assumed an obligation to pay the
  received cash flows in full without material delay to a third party under a 'pass-through' arrangement; and either:
- (a) the group has transferred substantially all the risks and rewards of the asset, or
- (b) the group has neither transferred nor retained substantially all the risks and rewards of the asset, but has transferred control of the asset.

When the group has transferred its rights to receive cash flows from an asset or has entered into a pass-through arrangement, it evaluates if and to what extent it has retained the risks and rewards of ownership. When it has neither transferred nor retained substantially all of the risks and rewards of the asset, it continues to recognise the transferred asset to the extent of the group's continuing involvement. In that case, the group also recognises an associated liability. The transferred asset and the associated liability are measured on a basis that reflects the rights and obligations that the group has retained.

#### 2.13.2 Financial liabilities

#### Initial recognition and measurement

Financial liabilities are classified, at initial recognition, as financial liabilities at fair value through profit or loss, loans and borrowings, payables, or as derivatives designated as hedging instruments in an effective hedge, as appropriate.

All financial liabilities are recognised initially at fair value and, in the case of loans and borrowings and payables, net of directly attributable transaction costs.

The group's financial liabilities include trade and other payables, loans and borrowings including bank overdrafts, and derivative financial instruments.

## 2.13.2.1 Interest-bearing loans and borrowings

After initial recognition, interest-bearing loans and borrowings are subsequently measured at amortised cost using the EIR method. Gains and losses are recognised in profit or loss when the liabilities are derecognised as well as through the EIR amortisation process.

Amortised cost is calculated by taking into account any discount or premium on acquisition and fees or costs that are an integral part of the EIR. The EIR amortisation is included as finance costs in the statement of profit or loss.

#### 2.13.2.2 Commodity finance loans

Finance is obtained from banks where inventory serves as security. Senwes can enter into two types of commodity finance transactions:

Non-executory contracts

A commodity finance loan is obtained on inventory where the delivery month on Safex is in the current month.

Commodity finance loans are initially recognised at the fair value of the inventory less location differential, including directly attributable transaction costs. After initial recognition, commodity finance loans are subsequently measured at amortised cost using the effective interest rate method. Interest expense is included in finance cost in profit or loss.

Executory contracts

Commodity finance loan is obtained on inventory where the delivery month on Safex is in future months.

Commodity finance loans are initially recognised at the fair value of the inventory less location differential. After initial recognition, commodity finance loans are subsequently measured at fair value through profit and loss, taking into account the movement in the commodity markets. The fair value movements are included in profit or loss. Interest expense is included in finance cost in profit or loss.

#### Derecognition

A financial liability is derecognised when the obligation under the liability is discharged or cancelled or expires. When an existing financial liability is replaced by another from the same lender on substantially different terms, or the terms of an existing liability are substantially modified, such an exchange or modification is treated as the derecognition of the original liability and the recognition of a new liability. The difference in the respective carrying amounts is recognised in the statement of profit or loss.

#### Offsetting

Financial assets and financial liabilities are offset and the net amount is reported in the consolidated statement of financial position if there is a currently enforceable legal right to offset the recognised amounts and there is an intention to settle on a net basis, to realise the assets and settle the liabilities simultaneously.

#### 2.14 Derivative financial instruments

Financial instruments to which the group is a party are disclosed in note 24.

#### **Hedge accounting**

Derivative instruments (assets and/or liabilities) are used by the group in the management of business risks. They are initially recognised in the statement of financial position at cost (which is the fair value on that date) and are thereafter remeasured to fair value. The method of recognising the resultant profit or loss depends on the type of item being hedged. The group allocates certain financial instruments as:

- A hedge of the exposure to changes in fair value of a recognised asset or liability or, an unrecognised firm commitment (fair value hedge): or
- A hedge of the exposure to variability in cash flows that is attributable to a particular risk associated with a recognised asset or liability or a highly probable forecast transaction (cash flow hedge).

Changes in the fair value of derivative instruments which have been allocated, and which qualify as fair value hedges, that are highly effective, are accounted for in profit or loss together with any change in the fair value of the hedged asset or liability that is attributable to the hedged risk, and are therefore effectively set off against one another. Changes in the fair value of derivative instruments which have been allocated and qualify as cash flow hedges, that are also highly effective, are accounted in other comprehensive income. The ineffective portion of a cash flow hedge is recognised immediately in profit and loss. If the forward transaction results in the recognition of an asset or liability, the profit or loss that was deferred earlier to other comprehensive income, is transferred from other comprehensive income and included in the initial determination of the cost of the asset or liability. Otherwise, amounts deferred to other comprehensive income are transferred to profit or loss and classified as revenue or expenditure during the same period when the hedged fixed commitment or forward transaction has an influence on profit or loss.

Changes in the fair value of any derivative instrument that do not qualify for hedge accounting with reference to IFRS 9, are immediately recognised in profit or loss. If the hedging instrument lapses or is sold, or if the hedge no longer meets the criteria for hedge accounting, any cumulative profit or loss that exists at that point in other comprehensive income, is retained in other comprehensive income and recognised when the forward transaction is finally recognised in profit or loss. If it is expected that the forward transaction will no longer realise, the reported cumulative profit or loss is immediately transferred to profit or loss.

From the inception of the transaction, the group documents the relationship between the hedging instrument and the hedged item, as well as the risk management aim and strategy for entering into the hedging transaction. As part of this process, all derivative instruments are allocated as hedges to specific assets and liabilities or to specific fixed commitments or forward transactions. The group also documents valuations, both at the outset and continuously, in order to determine whether the derivative instrument being used in hedging transactions, is indeed highly effective to set off the changes in fair value or cash flows of the hedged items.

#### Commodity term contracts (futures)

The group participates in various future buying and selling contracts for the buying and selling of commodities. Although certain contracts are covered by the physical provision or delivery during normal business activities, future contracts are regarded as a financial instrument. In terms of IFRS 9, it is recorded at fair value through profit and loss, where the group has a long history of net finalisation (either with the other party or to participate in other off-setting contracts).

Refer to note 20. Derivative and financial instruments where these instruments are disclosed.

#### 2.15 Cash and short-term deposits

Included in cash and short-term deposits, which form an integral part of cash management, are cash on hand and bank overdraft balances. Bank overdraft balances are stated as current liabilities. For the purposes of the statement of cash flows, cash and cash equivalents comprise of cash and short-term deposits as defined above, net of outstanding overdrafts.

#### 2.16 Impairment of assets

All categories of assets are assessed for impairment at each reporting date.

#### 2.16.1 Financial assets

The group recognises an allowance for expected credit losses (ECLs) for all debt instruments not held at fair value through profit or loss. ECLs are based on the difference between the contractual cash flows due in accordance with the contract and all the cash flows that the group expects to receive, discounted at an approximation of the original effective interest rate. The expected cash flows will include cash flows from the sale of collateral held or other credit enhancements that are integral to the contractual terms.

Refer to note 11.5 for the detailed framework regarding impairment of financial assets.

#### 2.16.2 Non-financial assets

On each reporting date the group considers whether there are any indications of impairment of an asset. If such an indication exists, the group prepares an estimate of the recoverable amount of the asset. The recoverable amount of an asset or the cash generating unit, within which it and other assets operate, is the greater of the fair value less the cost of selling and the value in use of the asset. Where the carrying amount of an asset exceeds the recoverable amount, the impairment is determined and the carrying amount written off to the recoverable amount. Where the value in use is determined, the expected future cash flow is discounted at their present value by using a pre-tax discounting rate reflecting the current market assessments of the time value of money and specific risks associated with the asset. In determining fair value less costs to sell, recent market transactions are taken into account. If no such transactions can be identified, an appropriate valuation model is used. These calculations are corroborated by valuation multiples, quoted share prices for publicly traded companies or other available fair value indicators. Impairment losses of continuing operations are recognised in profit or loss.

If there is an indication that previously recognised impairment losses no longer exist or that they have decreased, an estimate is once again made of the recoverable amount of the asset in question excluding goodwill and if necessary, the impairment is written back to the statement of profit or loss. The write-back may not cause the carrying value to exceed the recoverable amount or the value it would have been if it was not previously impaired. After such a write-back, the depreciation expense in future periods is adjusted to apportion the adjusted carrying amount of the asset, less its residual value, systematically over the remaining useful life.

#### 2.17 Deferred government grants

Government grants are recognised where there is reasonable assurance that the grant will be received and all attached conditions will be complied with.

Government grants have been received for the purchase of certain items of plant and equipment. There are no unfulfilled conditions or contingencies attached to these grants. Deferred government grants are recognised according to the useful life of the assets to which it relates.

#### 2.18 Provisions and contingent liabilities

#### Provisions

Provisions are liabilities of which the timing or amount is uncertain and can be distinguished from other creditors. Provisions are only recognised if:

- A currently constructive or legal obligation exists due to a past event;
- · An outflow of economic benefits is probable in order to meet the commitment; and
- · A reliable estimate of the amount can be made.

Provisions are measured at the best estimate of the expenditure required to settle the present obligation at the reporting date. Provisions are disclosed in note 19.

Liabilities are current obligations arising from past events, which are expected to result in economic benefits flowing from the business, when met, and are accounted for directly after the occurrence of the event giving rise to the obligation. Liabilities form part of creditors in the statement of financial position.

#### Contingent liabilities

Contingent liabilities are potential obligations arising from past events, the existence of which will only be confirmed upon the occurrence or non-occurrence of one or more uncertain future events beyond the control of the business.

Contingent liabilities may also arise from a current obligation arising from past events but are not recognised because:

- It is improbable that an outflow of economic resources will occur; and/or
- The amount cannot be measured or estimated reliably.

Contingent liabilities are not recognised but are merely disclosed by way of a note in the financial statements (see note 21).

#### 2.19 Non-current assets held-for-sale and discontinued operations

A discontinued operation is a component of an entity which has been sold or classified as held-for-sale and:

- Represents a separate important business component or geographical area of activities;
- Forms part of a single co-ordinated plan to sell a separate important business segment or geographical area of activities;
- Is a subsidiary acquired with the sole purpose of selling it.

An item is classified as held-for-sale if the carrying amount of such item will largely be recovered through a transaction of sale rather than through continued use. Non-current assets and disposal groups classified as held-for-sale are measured at the lower of their carrying value and fair value less cost to sell. In the statement of comprehensive income, the after tax profit or loss is reported separately from profit or loss from continuing operations. Property, plant and equipment, once classified as held-for-sale, are not depreciated.

#### 2.20 Treasury shares

Own equity instruments that are reacquired are recognised at cost and deducted from equity. No gain or loss is recognised in profit or loss on the purchase, sale, issue or cancellation of the group's own equity instruments. Any difference between the carrying amount and the consideration, if reissued, is recognised in equity.

#### 2.21 Operating leases

Leases in respect of property, plant and equipment, where substantially all the risks and rewards attached to property rights to an asset are retained by the lessor, are classified as operating leases. Payments made under operating leases are recognised in profit or loss on a straight-line basis over the term of the lease. Future escalations in terms of the lease agreement are calculated and the average lease expenditure is recognised over the lease period in equal amounts, only if a fixed escalation rate has been agreed to contractually.

#### 3. SIGNIFICANT ACCOUNTING JUDGEMENTS, ESTIMATES AND ASSUMPTIONS

The preparation of the group's consolidated financial statements requires management to make judgments, estimates and assumptions that affect the reporting amounts of revenues, expenses, assets and liabilities, and the disclosure of contingent liabilities, at the reporting date. However, uncertainty about these assumptions and estimates could result in outcomes that require a material adjustment to the carrying amount of the asset or liability affected in future periods.

#### **Estimates and assumptions**

The key assumptions concerning the future and other key sources of estimation uncertainty at the reporting date, that have a significant risk of causing a material adjustment to the carrying amounts of income and expenses, assets and liabilities within the next financial year, are discussed below.

#### 3.1 Equity-settled share-based payments

The expense is determined by using the market value, as traded on the OTC-market, of the shares on grant date, adjusted with the present value of dividends not entitled to. The share-based payment expense will be recognised over the vesting period. The vesting period includes the employment conditions and performance conditions (not market related) attached to an award. The expense will therefore be recognised, with corresponding increase in capital reserves in equity, and spread over the period from the grant date to the vesting date. The length of this period will vary from tranche to tranche. The accumulated expense recognised is the group's best estimate of the number of shares which will ultimately vest.

#### 3.2 Fair value of financial instruments

Where the fair value of financial assets and financial liabilities recorded in the statement of financial position cannot be derived from active markets, they are determined using valuation techniques including the discounted cash flows model. The inputs to these models are taken from observable markets where possible, but where this is not feasible, a degree of judgement is required in establishing fair values. The judgements include considerations of inputs such as liquidity risk, credit risk and volatility. Changes in assumptions about these factors could affect the reported fair value of financial instruments. The key assumptions used for estimating the fair value of financial instruments are disclosed in note 24.5, Fair value measurements.

#### 3.3 Impairment of financial assets

Refer to note 11.5 for the detailed framework regarding impairment of financial assets.

For decision framework on loans receivable, refer to note 7.1.2.

#### 3.4 Inventory impairment provision

Inventory is valued at the lower of cost and net realisable values. A provision is raised against inventory according to the nature, condition and age and net realisable value of inventory. For the carrying value of provision for slow moving inventory refer to note 10.

Specific factors that could impact the net realisable values of inventory is also considered. These could include:

- · Strengthening of the rand against the US dollar;
- · Competitor prices;
- · Market share; and
- · Large volumes of inventory on hand.

#### 3.5 Taxes

Deferred tax assets are recognised for all unused tax losses to the extent that it is probable that taxable profit will be available against which the loss can be utilised. Uncertainties exist with respect to the interpretation of complex tax regulations, changes in tax laws, and the amount and timing of future taxable income. Significant management judgement is required to determine the amount of deferred tax assets that can be recognised, based upon the likely timing and level of taxable future profits together with future tax planning strategies. For the carrying value of deferred tax refer to note 18.2.

#### 3.6 Provision for non-compliance with pre-season grain contracts

The calculations are based on the following key assumptions:

- Default rate on current deliveries extrapolated to the total extrapolated;
- · A fixed recovery rate on defaults; and
- · Compensating financial instruments.

Reimagine Agriculture

#### 3.7 Useful life and residual value of property, plant and equipment

The residual values, useful lives and methods of depreciation of property, plant and equipment are reviewed at each reporting date and adjusted prospectively, if appropriate. This review takes into account the location, condition and nature of the asset.

#### 3.8 Impairment of non-financial assets

Impairment exists when the carrying value of an asset or cash generating unit exceeds its recoverable amount, which is the higher of its fair value less cost to sell and its value in use. The fair value less cost to sell calculation is based on available data from binding sales transactions in an arm's length transaction of similar assets or observable market prices less incremental costs for disposing of the assets. The value in use calculation is based on a discounted cash flow model. The cash flows are derived from the budget for the next five years and do not include restructuring activities that the group is not yet committed to, or significant future investments that will enhance the asset's performance of the cash generating unit being tested. The recoverable amount is most sensitive to the discount rate used for the discounted cash flow model as well as the expected future cash inflows and the growth rate used for extrapolation purposes.

#### 3.9 Leases

#### Determining the lease term of contracts with renewal and termination options - group as lessee

The group determines the lease term as the non-cancellable term of the lease, together with any periods covered by an option to extend the lease if it is reasonably certain to be exercised, or any periods covered by an option to terminate the lease, if it is reasonably certain not to be exercised.

The group has several lease contracts that include extension and termination options. The group applies judgement in evaluating whether it is reasonably certain whether or not to exercise the option to renew or terminate the lease. That is, it considers all relevant factors that create an economic incentive for it to exercise either the renewal or termination. After the commencement date, the group reassesses the lease term if there is a significant event or change in circumstances that is within its control and affects its ability to exercise or not to exercise the option to renew or to terminate (e.g., construction of significant leasehold improvements or significant customisation to the leased asset).

Refer to note 4 for information on potential future rental payments relating to periods following the exercise date of extension and termination options that are not included in the lease term.



# CORPORATE

### **ENQUIRIES REGARDING THIS REPORT**

Corné Kruger, Group Chief Financial Officer Telephone: 018 464 7476

#### **SENWES LTD**

Registration number: 1997/005336/06

#### POSTAL ADDRESS

PO Box 31 Klerksdorp 2570

#### REGISTERED OFFICE

1 Charel de Klerk Street Klerksdorp 2570 Telephone: 018 464 7800 Fax: 018 464 2228 Email: info@senwes.co.za

# **ETHICS HOTLINE** 080 464 7800

#### **INVESTOR RELATIONS**

Senwes Ltd PO Box 31 Telephone: 018 464 7104 Fax: 086 673 3041

#### TRADING OF SHARES:

Over-the-counter trading desk: Attention: The Company Secretary Senwes Ltd Klerksdorp 2570 Telephone: 018 464 7104/018 464 7105 Fax: 086 673 3041

Ernst & Young Inc. 102 Rivonia Road Johannesburg 2196 Telephone: 011 772 3000

FINANCE PARTNERS Absa Bank Nedbank Rand Merchant Bank First National Bank Standard Bank Investec Bank